SEC FORM 20-IS

INFORMATION STATEMENT PURSUANT TO SECTION 17.1(b) OF THE SECURITIES REGULATION CODE

| 1. Check the appropriate box: |
|--|
| Preliminary Information Statement |
| Definitive Information Statement |
| 2. Name of Registrant as specified in its charter |
| BELLE CORPORATION |
| 3. Province, country or other jurisdiction of incorporation or organization |
| Metro Manila Philippines |
| 4. SEC Identification Number |
| 52412 |
| 5. BIR Tax Identification Code |
| 000-156-011 |
| 6. Address of principal office |
| 5/F Tower A, Two ECom Center, Palm Coast Avenue, MOA Complex, Pasay City Postal Code 1300 |
| 7. Registrant's telephone number, including area code |
| 02-6628888 |
| 8. Date, time and place of the meeting of security holders |
| 25 April 2016 @ 2:00 PM, SMX Convention Center, MOA Complex, Pasay City |
| 9. Approximate date on which the Information Statement is first to be sent or given to security holders |
| Mar 28, 2016 |
| 10. In case of Proxy Solicitations: |
| Name of Person Filing the Statement/Solicitor |
| n/a |
| Address and Telephone No. |
| n/a |
| |
| 11. Securities registered pursuant to Sections 8 and 12 of the Code or Sections 4 and 8 of the RSA (information on number of shares and amount of debt is applicable only to corporate registrants): |

| Common | Stock, | Php | 1.00 | par |
|--------|--------|-----|------|-----|
| value | | | | |

10,498,679,857

13. Are any or all of registrant's securities listed on a Stock Exchange?

Yes No

If yes, state the name of such stock exchange and the classes of securities listed therein:

The Philippine Stock Exchange, Inc. / Common shares

The Exchange does not warrant and holds no responsibility for the veracity of the facts and representations contained in all corporate disclosures, including financial reports. All data contained herein are prepared and submitted by the disclosing party to the Exchange, and are disseminated solely for purposes of information. Any questions on the data contained herein should be addressed directly to the Corporate Information Officer of the disclosing party.



Belle Corporation BEL

PSE Disclosure Form 17-5 - Information Statement for Annual or Special Stockholders' Meeting *References: SRC Rule 20 and Section 17.10 of the Revised Disclosure Rules*

| Date of Stockholders' Meeting | Apr 25, 2016 |
|--|--------------|
| Type (Annual or Special) | Annual |
| Time | 2:00 PM |
| Venue SMX Convention Center, MOA Complex, Pasay City | |
| Record Date | Mar 23, 2016 |

Inclusive Dates of Closing of Stock Transfer Books

| Start Date | N/A |
|------------|-----|
| End date | N/A |
| | |

Other Relevant Information

Amended the Definitive Information Statement to include the following:

1. Rationale for the Agenda

2, Update on the Security ownership of more than 5% of the Company (see page 6)

3. Inclusion of Dividend policy (see page 65)

4. Update on the security holdings of Mr. Willy N. Ocier (see page 66)

5. Update on the compliance with the Manual of Corporate Governance, to include the following sentence in the 3rd paragraph: "A Risk Management Committee was subsequently formed to review the policies and procedures relating to the identification, analysis, management, monitoring and reporting of financial and non-financial risks." (see page 67)

 Name
 Elizabeth Tan

 Designation
 Manager-Governance & Corp Affairs/Investor Relations

NOTICE OF ANNUAL STOCKHOLDERS' MEETING

TO: ALL STOCKHOLDERS

NOTICE is hereby given that there will be an annual meeting of the stockholders of Belle Corporation on **Monday, 25 April 2016** at 2 o'clock in the afternoon, at the SMX Convention Center, Mall of Asia Complex, Pasay City, Metro Manila, to consider the following:

AGENDA

- 1. Call to Order
- 2. Proof of Notice of Meeting
- 3. Certification of Quorum
- Approval of the Minutes of the Previous Meeting of Stockholders
- 5. Approval of 2015 Operations and Results
- Ratification of all Acts of the Board of Directors and Officers from the date of the last Annual Stockholders' Meeting to the date of this meeting.
- 7. Election of Directors for 2016 to 2017
- 8. Appointment of External Auditors
- 9. Other Matters
- 10. Adjournment


Attached are the rational for the above agenda items for reference.

In accordance with the rules of the Philippine Stock Exchange, the close of business on **23 March 2016** has been fixed as the record date for the determination of the stockholders entitled to notice of and vote at said meeting and any adjournment thereof.

Registration for those who are personally attending the meeting will start at 1:00 p.m. and end promptly at 1:45 p.m. All stockholders who will not, are unable, or do not expect to attend the meeting in person are encouraged to fill out, date, sign, and send a proxy to the Corporation at 5th Floor Tower A, Two E-com Center, Palm Coast Avenue, Mall of Asia Complex CBP-1A, Pasay City, Philippines. All proxies should be received by the Corporation at least four (4) days before the meeting, or on or before 21 April 2016. Proxies submitted shall be validated by a Committee of Inspectors on 22 April 2016 at 10:00 o'clock in the morning at 5th Floor Tower A, Two E-com Center, Palm Coast Avenue, Mall of Asia Complex Avenue, Mall of Asia Complex CBP-1A, Pasay City, Philippines. All proxies should be received by the validated by a Committee of Inspectors on 22 April 2016 at 10:00 o'clock in the morning at 5th Floor Tower A, Two E-com Center, Palm Coast Avenue, Mall of Asia Complex CBP-1A, Pasay City. For corporate stockholders, the proxies should be accompanied by a Secretary's Certification on the appointment of the corporation's authorized signatory.

To avoid inconvenience in registering your attendance at the meeting, you (or your proxy) are requested to bring identification paper(s) containing a photograph and signature, e.g. passport, driver's license, or credit card.

City of Pasig, Metro Manila, 18 March 2016.



BAYANI K. TAN Corporate Secretary

RATIONALE FOR AGENDA ITEMS:

Agenda Item No. 4. Approval of the Minutes of the Previous Meeting of Stockholders held on April 27, 2015

Copies of the Minutes of the April 27, 2015 Annual Stockholders' Meeting are available at the Corporation's website: <u>http://www.bellecorp.com/investor-relations/disciosures/other-reports-and-filings</u>, and will likewise be made available during the ASM. Stockholders will be asked to approve the Minutes of the 2015 Annual Stockholders' Meeting as recommended by the Board of Directors.

Agenda Item No. 5. Approval of 2015 Operations and Results

A report on the highlights of the performance of the Corporation for the year ended 2015 will be presented to Stockholders. The same was reviewed by the Audit Committee and the Board of Directors, and have been audited by the external auditors who declared an unqualified opinion on the Audited Financial Statements (AFS). A summary of the 2015 AFS shall be also be presented to the Stockholders. Stockholders, after identifying themselves, will be given an opportunity to raise questions regarding the operations and report of the Corporation.

Agenda Item No. 6. Ratification of all Acts of the Board of Directors and Management from the date of the last Annual Stockholders' Meeting to the date of this meeting.

All actions, proceedings and contracts entered into, as well as resolutions made and adopted by the Board of Directors and of Management from the date of the Stockholders Meeting held on April 27, 2015 to the date of this meeting shall be presented for confirmation, approval, and ratification. This includes but is not limited to the sale of 47,851,315 Pacific Online Systems Corporation (POSC) shares to Premium Leisure Corp. (PLC) at **P**20.90 per share, for an aggregate amount of approximately **P**1.0 billion which took place last August 5, 2015.

Agenda Item No. 7. Election of Directors for 2016 to 2017

The incumbent set of Board of Directors, as reviewed, qualified and recommended by the Nomination Committee, shall be presented for re-election. Their proven expertise and qualifications based on current regulatory standards and the Corporation's own norms, will help sustain the Company's solid performance that will result to its stockholders' benefit. The profiles of the Directors are available in the Company website. If elected, they shall serve as such from 25 April 2016 until their successors shall have been duly elected and qualified.

Agenda Item No. 8. Appointment of External Auditors

The Audit Committee has pre-screened and recommended, and the Board has endorsed for consideration of the stockholders to re-appoint SyCip Gorres & Velayo (SGV & Co.) as the Corporation's External Auditor for 2016-2017. SGV & Co. is one of the leading auditing firms in the country and is duly accredited by the Securities and Exchange Commission. The Stockholders will also be requested to delegate to the Board the authority to approve the appropriate audit fee for 2016.

PROXY FORM

The undersigned stockholder of Belle Corporation (the "Company") hereby appoints ______ or in his absence, the Chairman of the meeting, as attorney and proxy, with power of substitution, to represent and vote all shares registered in his/her/its name as proxy of the undersigned stockholder, at the Annual Meeting of Stockholders of the Company on April 25, 2016 and at any of the adjournments thereof for the purpose of acting on the following matters:

1. Election of Directors.

1.1. Vote for all nominees listed below:

1.1.1. Benito Tan Guat

1.1.2. Willy N. Ocier

1.1.3 Jacinto C. Ng, Jr.

1.1.4. Elizabeth Anne C. Uychaco

1.1.5. Jose T. Sio

1.1.6. Emilio S. De Quiros, Jr.

1.1.7. Frederic C. DyBuncio

1.1.8. Virginia A. Yap

1.1.9. Washington Z. Sycip (Independent Director)

1.1.10. Gregorio U. Kilayko (Independent Director)

1.1.11. Cesar E.A. Virata (Independent Director)

_____ 1.2. Withhold authority for all nominees listed above

1.3 Withhold authority to vote for the nominees listed below:

2. Approval of minutes of previous Annual Stockholders' Meeting. Yes No Abstain

3. Approval of 2015 Annual Report. _____Yes ____No ____Abstain

4. Ratification of all acts and resolutions of the Board of Directors and Management from date of last Stockholders' Meeting to April 25, 2016.

____Yes ___No ___Abstain

5. Election of SyCip Gorres Velayo & Co. as external auditor. Yes No Abstain

6. At their discretion, the proxies named above are authorized to vote upon such other matters as may be properly come before the meeting.

____Yes ___No ___Abstain

Printed Name of Stockholder

Signature of Stockholder / Authorized Signatory

Date

THIS PROXY FORM SHOULD BE RECEIVED BY THE CORPORATE SECRETARY AT LEAST FOUR (4) DAYS BEFORE THE DATE SET FOR THE ANNUAL MEETING AS PROVIDED IN THE BY-LAWS.

SECRETARY'S CERTIFICATE

I, _____, Filipino, of legal age and with office address at _____, do hereby certify that:

1. I am the duly appointed Corporate Secretary of ______ (the "Corporation"), a corporation duly organized and existing under and by virtue of the laws of the Republic of the Philippines, with office address at ______;

2. Based on the records, during the lawfully convened meeting of the Board of Directors of the Corporation held on ______, the following resolution was passed and approved:

"RESOLVED, That _______ be authorized and appointed, as he is hereby authorized and appointed, as the Corporation's Proxy (the "Proxy") to attend all meetings of the stockholders of Belle Corporation (BELLE) whether the meeting is regular or special, or at any meeting postponed or adjourned therefrom, with full authority to vote the shares of stock of the Corporation held in BELLE and to act upon all matters and resolution that may come before or presented during meetings, or any adjournments thereof, in the name, place and stead of the Corporation.

"RESOLVED, FINALLY, That BELLE be furnished with a certified copy of this resolution and BELLE may rely on the continuing validity of this resolution until receipt of written notice of its revocation."

3. The foregoing resolution has not been modified, amended or revoked in accordance with the records of the Corporation presently in my custody.

IN WITNESS WHEREOF, I have signed this instrument in _____ on _____.

Printed Name and Signature of the Corporate Secretary

| Doc. No. | ; |
|-----------|---|
| Page No. | ; |
| Book No. | ; |
| Series of | |

SECURITIES AND EXCHANGE COMMISSION SEC FORM 20-IS

Information Statement Pursuant to Section 20 of the Securities Regulation Code

- 1. Check the appropriate box
 - [] Preliminary Information Statement
 - v] Definitive Information Statement
- 2. Name of Registrant as specified in its charter: **BELLE CORPORATION**
- 3. Province, country or other jurisdiction of incorporation or organization: Metro Manila, Philippines
- 4. SEC Identification Number: <u>52412</u>
- 5. BIR Tax Identification Number: 043-000-156-011
- 6. Address of principal office: 5th Floor Tower A, Two E-com Center, Palm Coast Avenue, Mall of Asia Complex CBP-1A, Pasay City 1300
- 7. Registrant's telephone number, including area code: (632) 662-8888
- 8. Date, time, and place of the meeting of security holders:

| Date | : | 25 April 2016 (Monday) |
|-------|---|--|
| Time | : | 2:00 PM |
| Venue | : | Function Room 1, SMX Convention Center, Mall of Asia Complex, Pasay City, Metro Manila |
| | | rasay vily, metro manila |

- 9. Approximate date on which the Information Statement is to be sent or given to security holders: March 28, 2016
- Securities registered pursuant to Sections 8 and 12 of the Code or Sections 4 and 8 of the RSA (information on number of shares and amount of debt is applicable only to corporate registrants):

Title of Each Class Common Stock, ₱1.00 par value Number of Shares of Common Stock Outstanding 10,498,679,857 (as of 29 February 2016)

> Amount of Debt Outstanding **P6.0 Billion** (as of December 31, 2015)

11. Are any or all of Registrant's securities listed on a Stock Exchange?

Yes [✔] No []

If so disclose name of the Exchange Class of securities listed

<u>The Philippine Stock Exchange, Inc.</u> <u>Common Shares</u>

Statement that proxies are not solicited:

WE ARE NOT ASKING YOU FOR A PROXY AND YOU ARE REQUESTED NOT TO SEND US A PROXY.

GENERAL INFORMATION

Date, time and place of meeting of security holders

- (a) Date 25 April 2016 (Monday) Time - 2:00 P.M. Place - Function Room 1, SMX Convention Center, Mall of Asia Complex, Pasay City, Metro Manila
- (b) The approximate date on which the Information Statement will be sent or given to security holders is on **28 March 2016**.
- (c) The complete mailing address of the principal office of Belle Corporation (the 'Company') is: 5th Floor Tower A, Two E-com Center, Palm Coast Avenue, Mall of Asia Complex CBP-1A, Pasay City 1300

Dissenters' Right of Appraisal

The matters to be voted upon in the Annual Stockholders' Meeting on <u>25 April 2016</u> are not among the instances enumerated in Sections 42 and 81 of the Corporation Code whereby the right of appraisal, defined to be the right of any stockholder to dissent and demand payment of the fair value of his shares, may be exercised. The instances where the right of appraisal may be exercised are as follows:

- In case any amendment to the Articles of Incorporation has the effect of changing or restricting the rights of any stockholder or class of shares, or of authorizing preferences in any respect superior to those outstanding shares of any class, or of extending or shortening the term of corporate existence;
- 2. In case of sale, lease, exchange, transfer, mortgage, pledge or other disposition of all or substantially all of the corporate property and assets as provided in the Corporation Code;
- 3. In case the Company decides to invest its funds in another corporation or business outside of its primary purpose; and
- 4. In case of merger or consolidation.

Interest of Certain Persons in or Opposition to Matters to be Acted Upon

- (a) No person who has been a director or officer or any nominee for election as director of the Company or associate of such persons, have substantial interest, direct or indirect, in any matter to be acted upon other than the election of directors for the year 2016-2017.
- (b) The Company is not aware of any director or security holder who intends to oppose any action to be taken by the registrant during the stockholders' meeting.

CONTROL AND COMPENSATION INFORMATION

Voting Securities and Principal Holders Thereof

- (a) As of 29 February 2016, the Registrant had 10,498,679,857 common shares outstanding and each share is entitled to one vote.
- (b) The record date with respect to the determination of the stockholders entitled to notice of and vote at the Annual Stockholders' Meeting is **23 March 2016**.

- (c) With respect to the election of eleven (11) directors, each stockholder may vote such number of shares for as many as eleven (11) persons he may choose to be elected from the list of nominees, or he may cumulate said shares and give one candidate as many votes as the number of his shares multiplied by eleven (11) shall equal, or he may distribute them on the same principle among as many candidates as he shall see fit, provided that the total number of votes cast by him shall not exceed the number of shares owned by him multiplied by eleven (11).
- (d) Security ownership of certain record and beneficial owners and management.
 - (1) Security Ownership of Certain Record and Beneficial Owners

The following persons or groups are known to the Company as directly or indirectly the record or beneficial owners of more than five percent (5%) of the Company's voting securities as of 29 February 2016:

| Title of Class | Name and Address of Record Owner and Relationship with issuer | Name and Address of Beneficial Owner and Relationship with Record Owner | Citizenship | No. of Shares Held | Percent |
|-------------------|--|---|--------------|--------------------------|----------------|
| Common | Belleshares Holdings, Inc. Makati Stock Exchange Building Ayala Avenue, Makati City | Belleshares Holdings | Filipino | 2,604,740,622 | 24.810 |
| Common | PCD Nominee Corporation ⁽¹⁾ G/F Makati Stock Exchange 6767 Ayala Avenue, Makati City | (see footnote) | Non-Filipino | 2,221,499,864 | 21.160 |
| Common | PCD Nominee Corporation ⁽¹⁾ G/F Makati Stock Exchange 6767 Ayala Avenue, Makati City | (see footnote) | Filipino | 1,719,043,495 | 16.37 4 |
| Common | Sysmart Corporation ⁽²⁾ Makati Stock Exchange Building Ayala Avenue, Makati City | Sysmart Corporation | Filipino | 1,629,353,802 | 15. 520 |
| Common | SM Development Corporation ⁽²⁾ Makati Stock Exchange Building Ayala Avenue, Makati City | SM Development Corporation (see footnote) | Filipino | 695,068,560 | 6.621 |

- (1) PCD Nominee Corporation ("PCDNC") is a wholly-owned subsidiary of Philippine Central Depository, Inc. ("PCD"). The beneficial owners of such shares registered under the name of PCDNC are PCD's participants who hold the shares in their own behalf or in behalf of their clients. The PCD is prohibited from voting these shares; instead, the participants have the power to decide how the PCD shares in Belle are to be voted. The participants of PCD who owns more than 5% of the Company's outstanding capital are:
 - a. BDO Securities Corporation with ownership of 2,837,508,799 or 27.027%
 - b. Citibank N. A. with ownership of 1,162,493,032 or 11.073%, and
 - c. The Hong Kong Shanghai Banking Corporation Limited-- Clients' Account with ownership of 887,308,418 shares or 8.452%.

. . . .

and the second second

⁽²⁾ Mr. Henry Sy, Sr. is the single largest shareholder of Belleshares Holdings, Sysmart Corporation and SM Development Corporation and Sybase Equity Investments Corporation.

The shares held by Belleshares Holdings Inc., Sysmart Corporation, SM Development Corporation, Sybase Equity Investments Corporation, BDO Securities Corporation, Citibank N.A. and The Hong Kong Shanghai Banking Corporation-Client's Account, shall be voted or disposed by the persons who shall be duly authorized by these record or beneficial shareholders for the purpose. The natural person/s that has/have the power to vote on the shares of the foregoing companies shall be determined upon the submission of its proxy form to the Company, which is not later than four (4) days before the date of the meeting.

Apart from the foregoing, there are no other persons holding more than 5% of the Company's outstanding capital stock.

(2) Security Ownership of Management

The following table shows the shares beneficially owned by the directors and executive officers of the Company as of 29 February 2016:

| Title of Class | Name and Citizenship | Amount and nat beneficial owne | | Percent of Class |
|----------------|---|-----------------------------------|----------------------|---------------------|
| Common | Benito Tan Guat (Filipino) | 10,020,000 | Direct | 0.095 |
| Common | Willy N. Ocier (Filipino) | 42,197,702 | Direct / Indirect | 0.402 |
| Common | Virginia A. Yap (Filipino) | 160,000 | Direct / Indirect | 0.001 |
| Соттоп | Washington Z. SyCip (Filipino-American) | 2,728,334 | Direct | 0.026 |
| Common | Gregorio U. Kilayko (Filipino) | 1 | Direct | 0.000 |
| Common | Cesar E. A. Virata (Filipino) | 1 | Direct | 0.000 |
| Common | Emilio S. De Quiros, Jr. (Filipino) | 1 | Direct | 0.000 |
| Common | Jacinto C. Ng, Jr. (Filipino) | 135,860,666 | Direct | 1.287 |
| Common | Jose T. Sio (Filipino) | 1,000 | Direct | 0.000 |
| Common | Elizabeth Anne C. Uychaco (Filipino) | 1,000 | Direct | 0.000 |
| Common | Frederic C. DyBuncio (Filipino) | 100 | Direct | 0.000 |
| Common | Manuel A. Gana (Filipino) | 0 | Direct | 0.000 |
| Common | lan Jason R. Aguirre * | 19,000 | Direct | 0.000 |
| Common | Nancy O. Hui (Filipino) | 1,500,000 | Direct | 0.014 |
| Common | Rudy P. Aninipot (Filipino)** | 0 | Direct | 0.00 |
| Common | Rogelio I. Robang (Filipino) | 20,000 | Direct | 0.00 |
| Common | Michelle T. Hernandez (Filipino) | 0 | Direct | 0.00 |
| Common | Zenia K. Sy (Filipino) | 0 | Direct | 0.00 |
| Common | A. Bayani K. Tan (Filipino) | 316,675 | Direct | 0.003 |
| Common | Arthur A. Sy (Filipino) | 0 | Direct | 0.00 |
| Common | All directors and executive officers as a group | 192,855,14 | 6 | 1.837 |

* Appointed Senior Vice President and Chief Operating Officer on March 06, 2015

** Retired as of June 30, 2015

(3) Voting Trust Holders of Five Percent (5%) or More

There is no party known to the Company as holding any voting trust or any similar arrangement for five percent (5%) or more of the Company's voting securities.

Changes in Control

There is no arrangement that may result in a change in control of the Company.

Directors and Executive Officers

The names, ages, and periods of service of all incumbent Directors and Executive Officers of the Company are as follows:

Directors:

| Direc | | | | |
|-------|---------------------------|-------------------|----------------------|------------------------------|
| | Name | Citizenship | Age as of 12.31.2015 | Position |
| 1 | Benito Tan Guat | Filipino | 85 | Chairman |
| 2 | Willy N. Ocier | Filipino | 59 | Vice Chairman |
| 3 | Elizabeth Anne C. Uychaco | Filipino | 60 | Vice Chairman |
| 4 | Frederic C. DyBuncio | Filipino | 56 | Director / President and CEO |
| 5 | Emilio S. De Quiros Jr. | Filipino | 67 | Director |
| 6 | Gregorio U. Kilayko | Filipino | 60 | Director (Independent) |
| 7 | Jacinto C. Ng, Jr. | Filipino | 46 | Director |
| 8 | Jose T. Sio | Filipino | 76 | Director |
| 9 | Washington Z. Sycip | Filipino-American | 94 | Director (Independent) |
| 10 | Virginia A. Yap | Filipino | 65 | Director |
| 11 | Cesar E.A. Virata | Filipino | 85 | Director (Independent) |
| | | | | |

Executive Officers:

| | Name | Citizenship | Age as of 12.31.2015 | Position |
|----|------------------------|-------------|----------------------|---|
| 1 | Frederic C. DyBuncio | Filipino | 56 | President and CEO |
| 2 | Manuel A. Gana | Filipino | 58 | EVP and CFO |
| 3 | Armin Raquel A. Santos | Filipino | 48 | EVP – Integrated Resorts |
| 4 | lan Jason R. Aguirre* | Filipino | 42 | SVP - Chief Operating Officer |
| 5 | Rudy P. Aninipot** | Filipino | 59 | VP Property Management |
| 6 | Michelle T. Hernandez | Filipino | 44 | VP Governance and Corporate Affairs VP for Administration and Executiv |
| 7 | Nancy O. Hui | Filipino | 57 | Assistant to the Chairman |
| 8 | Rogelio I. Robang | Filipino | 55 | VP for Real Estate Permits, Extern Relations & Project Management |
| 9 | Zenia K. Sy | Filipino | 54 | VP Sales |
| 10 | A. Bayani K. Tan | Filipino | 60 | Corporate Secretary |
| 11 | Arthur A. Sy | Filipino | 46 | Asst. Corporate Secretary |

*Effective March 6, 2015. ** Retired as of June 30, 2015

Board of Directors

The information on the business affiliations and experiences of the following directors and officers are current and/or within the past five (5) years.

The following are the incumbent members of the Board of Directors who, are also nominated herein, as certified by the Nomination Committee composed of Messrs. Washington Z. SyCip (Chairman), Willy N. Ocier, Jose T. Sio and Ms. Virginia A. Yap, for re-election as members of the Board of Directors for 2015-2016:

On February 29, 2016, the Company's Nomination Committee indorsed the respective nominations for the three (3) independent directors. These nominations were given in favor of Mr. Washington A. Sycip by Mr. Frederic C. DyBuncio, Mr. Cesar E. A. Virata by Mr. Benito Tan Guat, and Mr. Gregorio U. Kilayko by Mr. Jacinto C. Ng, Jr. The nominees, Messrs. Sycip, Virata and Kilayko are not related to the nominating stockholders, Messrs. DyBuncio, Tan Guat and Ng. Jr., respectively.

NOTE: The Nomination Committee was initially composed of Messrs. Washington Z. SyCip (Chairman), Willy N. Ocier, Jose T. Sio and Ms. Virginia A. Yap. At the Board of Directors' meeting on 30 October 2015, Messrs. Willy N. Ocier and Mr. Jose T. Sio ceased being members, while Mr. Cesar E.A. Virata was appointed as new member, of the Nomination Committee.

Benito Tan Guat

Mr. Tan Guat is the Chairman of the Company. He is also the Chairman and President of Eastern Securities Development Corporation.

Willy N. Ocier

Mr. Ocier is one of the two Co-Vice Chairpersons of Belle Corporation. He has been a Vice Chairman of the Company's Board of Directors and Chairman of the Company's Executive Committee since June 1999. His positions with associated companies are as follows: Chairman and President of Pacific Online Systems Corporation; Chairman of the Board and a Director of APC Group, Inc., Premium Leisure Corp., and Premium Leisure and Amusement, Inc.; Chairman of Tagaytay Midlands Golf Club, Inc., The Country Club at Tagaytay Highlands, Inc. and The Spa and Lodge Inc.; and Vice Chairman of Tagaytay Highlands International Golf Club, Inc. Mr. Ocier also sits as a Director of the following unaffiliated corporations: Leisure and Resorts World Corporation, IVantage Equities, Leisure and Resorts World Corporation, Philippine Global Communications, Inc. and Toyota Corporation Batangas. He was formerly President and Chief Operating Officer of Eastern Securities Development Corporation. He graduated from Ateneo de Manila University with a Bachelor of Arts degree in Economics.

Elizabeth Anne C. Uychaco

Ms. Uychaco is one of the two Co-Vice Chairpersons of Belle Corporation. She is also Senior Vice President of SM Investments Corp., and a Director of Megawide Construction Corporation, Republic Glass Holdings Corp., and Generali Pilipinas Holding Company, Inc. She was formerly Senior Vice President and Chief Marketing Officer of Philippine American Life and General Insurance Company and Board Director of Philam Call Center. Prior to that, she was Vice President of Globe Telecom, Inc., Kuok Philippine Properties, Inc. and Transnational Diversified Corp. Ms. Uychaco graduated from St. Scholastica's College in 1978 with a Bachelor of Arts Degree. She obtained a Master's Degree in Business Economics from the University of Asia and Pacific in 1988 and a Master's Degree in Business Administration from the Ateneo Business School in 1992.

Frederic C. DyBuncio

Mr. DyBuncio is the President, Chief Executive Officer and Director of Belle Corporation and its subsidiary Premium Leisure Corp. Concurrently, he is the Executive Vice President of SM Investments Corporation. He is a Director of Atlas Consolidated Mining and Development Corporation, Tagaytay Highlands International Golf Club, Inc., and Pacific Online Systems Corporation. Prior to holding the post, he was a

career banker who spent over 20 years with JP Morgan Chase and its predecessor institutions. He graduated from Ateneo de Manila University with a Bachelor of Science degree in Business Management and finished a Master's degree in Business Administration program at Asian Institute of Management.

Emilio S. De Quiros, Jr.

Mr. De Quiros has served as a Director of the Company since September 21, 2010. He is currently the President and Chief Executive Officer of the Social Security System ("SSS"). He is also a Director of UnionBank of the Philippines and Philhealth Insurance Corporation. Prior to his appointment as President of SSS, he served as Executive Vice President of Bank of the Philippine Islands and President of Ayala Life Insurance Inc., Ayala Plans Inc. and BPI Bancassurance, Inc. He was also a director of ALFM Peso Mutual Fund, Inc., ALFM Dollar Mutual Fund, Inc., ALFM Euro Mutual Fund, Inc., ALFM Growth and Philippine Stock Index Fund. Mr. De Quiros graduated from Ateneo de Naga with a Bachelor of Arts in Economics degree (Cum Laude), and holds a Master of Arts in Economics degree from University of the Philippines.

Gregorio U. Kilayko*

Mr. Kilayko is an Independent Director of the Company. He was founding head of ING Barings' stockbrokerage and investment banking business in the Philippines, and a Philippine Stock Exchange Governor in 1996 and 2000. Mr. Kilayko holds a Master of Business Administration degree from the Wharton School of the University of Pennsylvania.

Jacinto C. Ng, Jr.

Mr. Ng is a Director of the Company and concurrently a Director and Treasurer of Republic Biscuit Corporation and the Chief Executive Officer of Elanvital Enclaves, Inc. Mr. Ng is also a Director of the following companies: Asia United Insurance Corporation, Highlands Prime, Inc., Manila Bay Development Corporation, Quantuvis Resources Corporation and Palm Concepcion Power Corporation. He holds a Bachelor of Science degree in Architecture from the University of the Philippines.

Jose T. Sio

Mr. Jose T. Sio is a Certified Public Accountant and obtained his Master's degree in Business Administration (MBA) from New York University, USA. Mr. Sio is a Director, Executive Vice President and Chief Finance Officer of SM Investments Corporation. He is also a member of the Board of Directors of the following companies listed in the Philippine Stock Exchange (PSE): (i) China Banking Corporation; (ii) Atlas Consolidated Mining and Development Corporation; and Adviser to the Board of Directors of BDO Unibank, Inc. and Premium Leisure Corporation. He is a member of the Audit and Risk Committee of SM Prime Holdings, Inc. Mr. Sio also serves as Director of the following companies not listed in the PSE: (i) OCLP (Ortigas) Holdings, Inc.; (ii) SM Keppel Land, Inc.; (iii) Carmen Copper Corporation; (iv) First Asia Realty Development Corporation; Inc. and GlobalFund Holdings, Inc. Mr. Sio was a Senior Partner of Sycip Gorres Velayo & Co. (SGV) from 1977 to 1990. He was voted as CFO of the Year in 2009 by the Financial Executives Institute of the Philippines (FINEX). He was also awarded as Best CFO (Philippines) in various years by Hong Kong-based business publications such as Alpha Southeast Asia, Corporate Governance Asia, Finance Asia and The Asset.

Washington Z. SyCip*

Mr. SyCip is an Independent Director of the Company. He is the founder of The SGV & Co., an auditing and management consulting group with operations throughout East Asia. He is the Chairman Emeritus of the Board of Trustees and Board of Governors of the Asian Institute of Management; a Member of the Board of Overseers of Columbia University Graduate School of Business, New York; the Honorary Chairman of Euro-Asia Centre, INSEAD, Fontainbleau, France since 1989; a Member of the International Advisory Board, Council on Foreign Relations, New York; and an Honorary Life Trustee of the Asia Society, New York. Mr. Sycip is a Director of a number of major corporations in the Philippines and other parts of the world.

Cesar E. A. Virata*

Mr. Virata is an Independent Director of the Company. He is the President and Principal Consultant of C. Virata & Associates, Inc. Management Consultants. He is currently the Vice Chairman of Rizal Commercial Banking Corporation (RCBC); and Director of RCBC subsidiaries and some affiliates. He is also an Independent Director of Lopez Holdings Corporation, City & Land Developers, Inc. and Business World Publishing Corporation. Mr. Virata was formerly the Minister of Finance and Prime Minister of the Philippines. He was Dean of the University of the Philippines College of Business Administration, now named the UP Virata School of Business. Mr Virata holds an MBA from the Wharton School of the University of Pennsylvania.

Virginia A. Yap

Ms. Yap is a Director of the Company. She is also a member of the Company's Executive and Nomination Committees. Ms. Yap holds key positions in the SM Group of Companies including being Treasurer of SM Development Corporation, and Vice President -- Office of the Chairman of the Board of Directors of SM Investments Corporation, SM Land, Inc. (formerly Shoemart, Inc.) and SM Retail Inc. She holds a Bachelor of Science in Commerce (Major in Accounting) degree from the University of Mindanao. She has been connected with the SM Group of Companies for the last twenty seven years.

The nomination, pre-screening and election of independent directors were made in compliance with the requirements of the Code of Corporate Governance and the Securities and Exchange Commission's Guidelines on the Nomination and Election of Independent Directors, which have been adopted and made part of the Corporation's By-Laws.

The Nomination Committee, composed of Messrs. Washington Z. SyCip (Chairman), Willy N. Ocier, Jose T. Sio, Cesar E.A. Virata¹, and Ms. Virginia A. Yap, determine that the nominees for independent directors possess all the qualifications and have none of the disqualifications for independent directors as set forth in the Company's Manual on Corporate Governance and Rule 38 of the Implementing Rules of the Securities Regulation Code (SRC).

¹Messrs. Willy N. Ocier and Jose T. Sio were members of the Nomination Committee, last elected on April 27, 2015, and ceased membership on October 30, 2015. Mr. Cesar E.A. Virata's membership to the Nomination Committee commenced on October 30, 2015.

All new directors undergo an orientation program soon after date of election. This is intended to familiarize the new directors on their statutory/fiduciary roles and responsibilities in the Board and its Committees, Belle's strategic plans, enterprise risks, group structures, business activities, compliance programs, Code of Ethics, Insider Trading Policy and Corporate Governance Manual.

All directors are also encouraged to participate in continuing education programs at Belle's expense to promote relevance and effectiveness and to keep them abreast of the latest developments in corporate directorship and good governance.

* Independent Director – the Company has complied with the Guidelines set forth by SRC (Securities Regulation Code) Rule 38 regarding the Nomination and Election of Independent Director. The Company's By-Laws incorporate the procedures for the nomination and election of independent director's in accordance with the requirements of the said Rule.

EXECUTIVE OFFICERS

Frederic C. DyBuncio

Mr. DyBuncio is the President, Chief Executive Officer and Director of Belle Corporation and its subsidiary Premium Leisure Corp. Concurrently, he is the Executive Vice President of SM Investments Corporation.

He is a Director of Atlas Consolidated Mining and Development Corporation, Tagaytay Highlands International Golf Club, Inc., and Pacific Online Systems Corporation. Prior to holding the post, he was a career banker who spent over 20 years with JP Morgan Chase and its predecessor institutions. He graduated from Ateneo de Manila University with a Bachelor of Science degree in Business Management and finished a Master's degree in Business Administration program at Asian Institute of Management.

Armin B. Raquel-Santos

Mr. Raquel-Santos is concurrently Executive Vice President – Integrated Resorts of Belle Corporation and Executive Vice President and Chief Operating Officer of Premium Leisure and Amusement, Inc. He is also a Director of Tagaytay Highlands International Golf Club, Inc., and a member of the Board of Trustees of Melco Crown Philippines Foundation Corporation. Formerly, he was Chief Financial Officer of Aboitizland, he also served in various government positions including as Governor of the Board of Investments, Vice Chairman and CEO of the Philippine Retirement Authority, Executive Vice President of the Philippine International Trading Corporation, Deputy Administrator of Subic Bay Metropolitan Authority and Assistant Secretary for the Department of Trade and Industry. Mr. Raquel-Santos holds a Bachelor of Science degree in Business Administration major in Finance from Iona College (USA) and a Master of Arts degree in Liberal Studies from Dartmouth College (USA).

Manuel A. Gana

Mr. Gana is the Executive Vice President and Chief Financial Officer of the Company. He joined Belle in 1997 as Vice President for Corporate Development and Special Projects, during which time he was also assigned as the Vice President-Finance and Chief Financial Officer for MagiNet Corporation, which was then a subsidiary of Sinophil Corporation (now called Premium Leisure Corporation), a subsidiary of Belle. He is a Director of Tagaytay Highlands International Golf Club, Inc. and Woodland Development Corporation. Previously, he was Director of Investment Banking at Nesbitt Burns Securities Inc. in New York. He also previously worked for Bank of Montreal and Merrill Lynch Capital Markets (both in New York), and for Procter & Gamble Philippine Manufacturing Corporation. Mr. Gana holds a Master of Business Administration degree from the Wharton School of the University of Pennsylvania, and degrees in Accounting and Economics from De La Salle University. He is a Certified Public Accountant.

lan Jason R. Aguirre

Mr. Aguirre was appointed as the Chief Operating Officer of the Company effective March 6, 2015. Mr. Aguirre is concurrently a Vice President of SM Investments Corporation ("SMIC"). He has worked in various management positions over a 16-year career that included local and international experience in strategic planning, operations and business development. His last stint prior to joining SMIC was as a Director for CEMEX Asia Pte. Ltd.. Mr. Aguirre holds a Bachelor of Science degree in Industrial Engineering from the University of the Philippines and a Master's degree in Business Management from the Asian Institute of Management.

Rudy P. Aninipot*

Mr. Aninipot is the Vice President for Property Management and responsible for the efficient and effective operation and maintenance of buildings, infrastructures and facilities in Tagaytay Highlands, Tagaytay Midlands and The Greenlands. He joined Belle in 1995 as Assistant Vice President for Engineering. Prior to joining Belle, Mr. Aninipot held key positions in Shangri-La's EDSA Plaza Hotel, Mandarin Oriental and San Miguel Corporation. He also had previous work experience in the Middle East (Saudi Arabia and Yemen). A professional electrical engineer, Mr. Aninipot holds a degree in Electrical Engineering from the Mapua Institute of Technology.

*Retired as of June 30, 2015

Michelle T. Hernandez

Michelle Angeli T. Hernandez is the Vice President for Governance and Corporate Affairs of the Company, in which capacity she is mainly responsible for developing, implementing and managing various strategies, processes and policies related to Corporate Governance, Enterprise Risk Management and Corporate Affairs for the Company and its subsidiaries. She has a bachelor's degree in Tourism (cum laude) from the University of Sto. Tomas. Before joining the Company, she worked in Thomas Cook Philippines, Inc., a member of Metrobank's Group of Companies.

Nancy O. Hui

Ms. Hui is the Vice President for Administration and Executive Assistant to the Chairman and concurrently in-charge of the Logistics and Purchasing Division of the Company. Before joining the Company, Ms. Hui was the Managing Director of Guatson International Travel and Tours. An advocate for environmental concerns, Ms. Hui has a bachelor's degree in Biology and a degree in veterinary medicine from the University of the Philippines.

Rogelio I. Robang

Mr. Robang is the Vice President for Real Estate Permits, External Relations and Project Management. A BS Geodetic Engineering graduate, with studies in Civil Engineering, from the University of the Philippines, he joined the Company as the Assistant Project Director for the Tagaytay Highlands Golf Club project and also supervised the construction of the Tagaytay Midlands project. He also served as Technical Assistant to the President, and, subsequently, to the Vice Chairman. Prior to joining Belle, Mr. Robang was the Manager for Mining Tenements at Surigao Consolidated Mining Company. Mr. Robang, a board topnotcher, also holds a Master in Business Administration degree from De La Salle University.

Zenia K. Sy

Ms. Sy has had 26 years of extensive experience in the real estate industry; specifically, in Sales and Marketing in an executive position. A Certified Public Accountant from the University of Santo Tomas and a Licensed Real Estate Broker, she is responsible for the sales performance of the leisure properties in Tagaytay Highlands and organization of the Sales Divisions. She is well exposed to global business having spent five years in her capacity as Head of the International Sales with Federal Land, Inc. in addition to her regular functions overseeing the sales operations in Italy, Spain, France, UK, US, Guam, Canada, Japan, Singapore and the Middle East. She has held the position of President and a member of the board of the various Condominium Corporations of companies she has worked for in the past.

A. Bayani K. Tan

Mr. A. Bayani K. Tan, 60, Filipino, is the Corporate Secretary of the Corporation (since May 1994, Publicly-Listed). He is also a Director, Corporate Secretary or both of the following reporting and/or listed companies: Asia United Bank Corporation (since February 2014 as Corporate Secretary , since June 2014 as Director*, Publicly-Listed), Coal Asia Holdings, Inc. (since July 2012, Publicly-Listed), Destiny Financial Plans, Inc. (since 2003), Discovery World Corporation (since March 2013 as Director, since July 2003 as Corporate Secretary, Publicly-Listed), First Abacus Financial Holdings Corp. (since May 1994, Publicly Listed), I-Remit, Inc. (since May 2007, Publicly-Listed), Pacific Online Systems Corporation (since May 2007, Publicly-Listed), Philequity Balanced Fund, Inc. (since March 2010), Philequity Dividend Yield Fund, Inc. (since January 2013), Philequity Dollar Income Fund, Inc. (since March 1999), Philequity Foreign Currency Fixed Income Fund, Inc. (since March 2010), Philequity Fund, Inc. (since June 1997), Philequity Peso Bond Fund, Inc. (since June 2000), Philequity PSE Index Fund, Inc. (since February 1999), Philequity Resources Fund, Inc. (since March 2010), Philequity Strategic Growth Fund, Inc. (since April 2008), Premium Leisure Corp. (since December 1993 as Director and until April 2015 as Corporate Secretary, Publicly-Listed), TKC Metals Corporation (since February 2007, Publicly-Listed), Tagaytay Highlands International Golf Club, Inc. (since November 1993), Tagaytay Midlands Golf Club, Inc. (since June 1997), The Country Club at Tagaytay Highlands, Inc. (since August 1995), The Spa and Lodge at Tagaytay Highlands, Inc. (since December 1999) and Vantage Equities, Inc. (since January 1993, Publicly-Listed). Mr. Tan is also a Director and the Corporate Secretary of Sterling Bank of Asia Inc. (since December 2006). He is the Managing Partner of the law offices of Tan Venturanza Valdez (since it was established in 1988), Managing Director/President of Shamrock Development Corporation (since May 1988), Director of Destiny LendFund, Inc. (since December 2005) and Pascual Laboratories, Inc. (since March 2014), President of Catarman Chamber Elementary School Foundation, Inc. (since August 2012), Managing Trustee of SCTan Foundation, Inc. (since 1986), Trustee and Treasurer of Rebisco Foundation, Inc. (since February 2011).

Mr. Tan holds a Master of Laws degree from New York University (Class of 1988) and earned his Bachelor of Laws degree from the University of the Philippines (Class of 1980) where he was a member of the Order of the Purple Feather (U.P. College of Law Honor Society) and ranked ninth in his class. Mr. Tan passed the bar examinations in 1981 where he placed sixth. He has a Bachelor of Arts major in Political Science degree from the San Beda College (Class of 1976) from where he graduated Class Valedictorian and was awarded the medal for Academic Excellence.

*As approved by Banko Sentral ng Pilipinas

Arthur A. Sy

Arthur A. Sy is the Assistant Corporate Secretary of the Company. He is also the Vice President, Corporate Legal Affairs of SM Investments Corporation. He is the Corporate Secretary of various corporations within the SM Group of Companies. He is also the Corporate Secretary of the National University. He holds a Juris Doctor degree from Ateneo de Manila University and is a member of the New York Bar. He has been with the SM Group for the last 18 years.

| | Name | Office | Period Served |
|----|------------------------|--|---------------------------------------|
| 1 | Frederic C. DyBuncio | President and CEO | From April 2013 – Present |
| 2 | Manuel A. Gana | EVP and CFO | From July 1997 to Present |
| 3 | Armin Raquel A. Santos | EVP - Integrated Resorts | From September 2011 to Present |
| 4 | lan Jason R. Aguirre | SVP - Chief Operating Officer | From March 2015 to Present |
| 5 | Rudy P. Aninipot* | VP for Property Management | From October 1995 to June 30, 2015 |
| 6 | Michelle T. Hernandez | VP for Governance and Corporate Affairs | From April 1996 to Present |
| 7 | Nancy O. Hui | VP for Administration and Executive Assistant to the Chairman | From June 2001 to Present |
| 8 | Rogelio I. Robang | VP for Real Estate Permits, External Relations & Project Management | From January 2002 to Present |
| 9 | Zenia K. Sy | VP for Sales | From February 2012 to Present |
| 10 | A. Bayani K. Tan | Corporate Secretary | From May 1994 to Present |
| 11 | Arthur A. Sy | Asst. Corporate Secretary | From April 2010 to Present |

Period of Officership

* Retired as of June 30, 2015

| | Name | Office | |
|----|------------------------|--|--|
| 1 | Frederic C. DyBuncio | President and CEO | |
| 2 | Manuel A. Gana | EVP and CFO | |
| 3 | Armin Raquel A. Santos | EVP - Integrated Resorts | |
| 4 | lan Jason R. Aguirre | SVP - Chief Operating Officer | |
| 5 | Michelle T. Hernandez | VP for Governance and Corporate Affairs | |
| 6 | Nancy O. Hui | VP for Administration and Executive Assistant to the Chairman | |
| 7 | Rogelio I. Robang | VP for Real Estate Permits, External Relations & Project Management | |
| 8 | Zenia K. Sy | VP for Sales | |
| 9 | A. Bayani K. Tan | Corporate Secretary | |
| 10 | Arthur A. Sy | Asst. Corporate Secretary | |

The following will be nominated as Officers at the Organizational meeting of the Board of Directors:

Directorships in Other Publicly Listed Companies:

The following are directorships held by Directors and Officers in other reporting companies in the last five years:

| Director's Name | Name of Listed Company | Type of Directorship (Executive, Non-Executive, Independent). Indicate if director is also the Chairman. | | |
|--------------------------|--|--|--|--|
| Willy N. Ocier | Leisure & Resorts World Corp. | Non-Executive Director | | |
| | Vantage Equities, Inc. | Non-Executive Director | | |
| Emilio S. De Quiros, Jr. | Union Bank of the Philippines | Non-Executive Director | | |
| Gregorio U. Kilayko | Vantage Equities, Inc. | Independent Director | | |
| Washington Z. SyCip | Cityland Development Corporation | Non-Executive Director (Chairman) | | |
| | Century Properties Group, Inc. | Independent Director | | |
| | First Philippine Holdings Corporation | Independent Director | | |
| | Lopez Holdings Corporation | Independent Director | | |
| | MacroAsia Corporation | Non-Executive Director (Chairman) | | |
| | Metro Pacific Investments Corporation | Independent Director | | |
| | Philippine National Bank | Non-Executive Director | | |
| | PHINMA Group | Independent Director | | |
| Cesar E.A. Virata | Rizal Commercial Banking Corporation | Non-Exec Director (Vice- Chairman) | | |
| | Lopez Holdings Corporation | Independent Director | | |
| | City and Land Developers, Inc. | Independent Director | | |
| Atty. A. Bayani K. Tan | Asia United Bank Corporation | Non-Executive Director | | |
| | Discovery World Corporation | Non-Executive Director | | |
| | First Abacus Financial Holdings | Non-Executive Director | | |
| | Corp. | | | |
| | Coal Asia Holdings, Inc. | Non-Executive Director | | |
| | I-Remit, Inc. | Non-Executive Director | | |
| | TKC Metals Corporation | Non-Executive Director | | |
| Benito Tan Guat | No directorship in other listed companies. | | | |

| Director's Name | Name of Listed Company | Type of Directorship (Executive, Non-Executive, Independent). Indicate if director is also the Chairman. |
|------------------------------|--|--|
| Elizabeth Anne C. Uychaco | No directorship in other listed com | - |
| Frederic C. DyBuncio | No directorship in other listed com | |
| Jacinto C. Ng, Jr. | No directorship in other listed companies. | |
| Jose T. Sio | No directorship in other listed companies. | |
| Virginia A. Yap | No directorship in other listed companies. | |

Significant Employees

There are no other significant employees.

Family Relationships

Mr. Benito Tan Guat, Chairman, is the father of Mr. Willy N. Ocier, Vice Chairman, and Ms. Nancy O. Hui, Vice President for Administration and Executive Assistant to the Chairman.

Involvement in Certain Legal Proceedings

As a result of the delay in the delivery of the facilities of the Universal Leisure Club, Inc., some of its members initiated a Complaint for Estafa (I.S. No. 08K-89713) against ULC, the Universal Rightfield Property Holdings, Inc. and the Universal Leisure Corp., as well as their respective officers and directors, including their former Corporate Secretary, Atty. A. Bayani K. Tan, an incumbent Director and the Corporate Secretary of the Corporation. The Complaint was submitted for resolution in 2009 and was acted upon and dismissed by the City Prosecutor of Manila (OCP) only on March 18, 2013. Complainants belatedly filed motion for reconsideration for which reason, among others, the OCP denied motion on June 16, 2014. A Petition for Review dated March 31, 2014 was filed by the Complainant before the Department of Justice (DOJ). On August 7, 2014, Atty. Tan filed his Comment to the said Petition. In a Resolution dated April 17, 2015, the Petition for Review was denied and the DOJ dismissed the complaint for estafa.

Except as provided above, the Company is not aware of any of the following events wherein any of its directors, nominees for election as director, executive officers, underwriter or control person were involved during the past five (5) years up to the date of this Information Statement:

- any bankruptcy petition filed by or against any business of which any of the above persons was a general partner or executive officer either at the time of the bankruptcy or within two years prior to that time;
- any order, judgment, or decree, not subsequently reversed, suspended or vacated, of any court of competent jurisdiction, domestic or foreign, permanently or temporarily enjoining, barring, suspending or otherwise limiting the involvement of any of the above persons in any type of business, securities, commodities or banking activities; and,
- c) any finding by a domestic or foreign court of competent jurisdiction (in civil action), the SEC or comparable foreign body, or a domestic of foreign exchange or electronic marketplace or self-regulatory organization, that any of the above persons has violated a securities or commodities law, and the judgment has not been reversed, suspended or vacated.

Certain Relationships and Related Transactions

No director or executive officer or any member of their immediate family has, during the last two years, had a direct or indirect, material interest in a transaction or proposed transaction to which the Company was a party.

Disagreement with Director

No director has resigned nor declined to stand for re-election to the Board of Directors because of a disagreement with the Company on any matter relating to the latter's operations, policies, or practices since the date of the last Annual Stockholders' Meeting.

Compensation of Directors and Executive Officers

All independent directors get a per diem of Fifty Thousand Pesos (P50,000.00) each, while the other directors get a per diem of Ten Thousand Pesos (P10,000.00) each per meeting.

As of 29 February 2016, there were no outstanding warrants or options held by any of the Company's directors and officers.

The aggregate compensation paid or incurred during the last two fiscal years and estimated compensation to be paid in the ensuing fiscal year to the Chief Executive Officer and executive officers of the Company are as follows:

| Name | Position | Year | Salary | Bonus | Other Annual Compensation |
|--|-----------------------------------|----------------|------------|-----------|------------------------------|
| Frederic C. DyBuncio | CEO and President | | | | |
| Armin B. Raquel-Santos | EVP - Integrated Resorts | | | | |
| Manuel A. Gana | EVP and CFO | | | | |
| Rudy A. Aninipot* | VP Property Management | | | | |
| , , | VP - Real Estate Permits, Externa | 1 | | | |
| | Relations and Project | | | | |
| Rogelio I. Robang | Management | | | | |
| President and 4 Most Highly Compensated Executive Officers | | 2016(Estimate) | 32,235,520 | 2,484,470 | - |
| | - | 2015 | 30,410,868 | 2,343,840 | - |
| | | 2014 | 26,676,200 | 2,056,000 | - |
| All other officers and Direct | ors | 2016(Estimate) | 25,187,890 | 2,098,991 | - |
| as a group unnamed | | 2015 | 23,762,160 | 1,980,180 | - |
| ~ . | | 2014 | 20,844,000 | 1,737,000 | - |

Summary Compensation Table (Annual Compensation)

Employment Contracts and Termination of Employment and Change-in-Control Arrangements

There was no compensatory plan or arrangement with respect to named executive officers that resulted or will result from the resignation, retirement or termination of such executive officer or from a change-incontrol in the Company.

Warrants and Options Outstanding

Warrants

There were no outstanding warrants as of 29 February 2016.

Options

There are no option grants outstanding as of 29 February 2016.

Pursuant to Section 5.2 of the Amended Stock Option Plan, the number of shares granted under the Plan shall be correspondingly adjusted in the event of any merger, consolidation, reorganization, recapitalization, reclassification of stock, stock dividends, splits, rights, or any other change in the corporate structure or capitalization of the Company's common stock as presently constituted.

Independent Public Accountants

SyCip Gorres Velayo & Co. ("SGV"), the Company's external auditors for 2015-2016, will be recommended for re-appointment as such for the current year. Representatives of SGV are expected to be present at the Annual Stockholders' Meeting to respond to appropriate questions and will be given the opportunity to make a statement if they so desire.

Over the past five (5) years, there was no event where SGV and the Company had any disagreement with regard to any matter relating to accounting principles or practices, disclosure of financial statements or auditing scope or procedure.

In Compliance with the SEC Memorandum Circular No. 8 Series of 2003, Mr. Juanito A. Fullecido was assigned in 2007 as SGV's engagement partner for the Company to replace Mr. Sebastian. Mr. Fullecido's assignment ended after the 2009-2010 audit engagement. SGV appointed Mr. Roel E. Lucas as the engagement partner for the Company starting 2010-2011. For the 2012 and 2013 audit engagement SGV appointed Ms. Clairma T. Mangangey as the engagement partner. In 2014 and 2015, SGV appointed Marydith C. Miguel and Ramon D. Dizon as the engagement partners for the 2014 and 2015 audit, respectively.

The Company paid SGV One Million Pesos (P1,000,000) for external audit services for 2015 and 2014.

For each of the last two (2) fiscal years, SGV did not render services for tax accounting, planning, compliance, advice, or any other professional services for which it billed the Company the corresponding professional fees.

The Audit Committee, composed of Mr. Gregorio U. Kilayko as Chairman, and Messrs. Jacinto C. Ng, Jr., Cesar E. A. Virata and Ms. Virginia A. Yap* as Members, recommends to the Board of Directors the appointment of the external auditors. The Board of Directors and the stockholders approved the Audit Committee's recommendation. The Executive Committee approves the audit fees as recommended by the Audit Committee.

Note: Ms. Virginia A. Yap ceased being a member of the Audit Committee from October 30, 2015.

Compensation Plans

The Company will not be taking any action as regards its existing Stock Option Plan.

Acquisition or Disposition of Property

Disposition of Pacific Online Systems Corporation ("POSC") shares

On August 5, 2015, the Corporation sold its remaining 47,851,315 shares in POSC to Premium Leisure Corp. (PLC) at ₱20.90 per share, for an aggregate amount of approximately ₱1.0 billion which it plans to use for debt repayment.

Corporate Reorganization

On July 22, 2014, A Deed of Sale of Shares was executed covering the sale by Belle to Premium Leisure Corp. ("PLC") of all its equity interest in PremiumLeisure and Amusement, Inc. ("PLAI"), consisting of Fifty Thousand (50,000) Common Shares, at a price of Ten Billion Eight Hundred Forty-Seven Million Eight Hundred Twenty Thousand Pesos (#10,847,820,000.00).

On the same day, the Corporation sold most of its shares in Pacific Online Systems Corporation ("Pacific Online") to PLC. Belle Corporation sold the equivalent of approximately Thirty-Four and a Half Percent (34.5%) of the outstanding capital stock of Pacific Online, or a total of 101,668,953 Common Shares, at a previously agreed price of Fifteen Pesos (₱15.00) per share, or an aggregate of One Billion Five Hundred Twenty-Five Million Thirty-Four Thousand Two Hundred Ninety-Five Pesos (₱1,525,034,295.00) which will be paid for in cash. On August 5, 2015, Belle sold its remaining 47.9 million shares in Pacific Online to PLC. The transfers of the Pacific Online shares from Belle to PLC were executed through the facilities of the Exchange through special block sales.

During September and October 2014, Belle, its subsidiaries and affiliates sold a total of approximately 3.5 billion PLC shares in the secondary market in order to increase PLC's public float. These share sales reduced Belle's consolidated ownership in PLC to 24.9 billion shares or approximately 78.7%, which is unchanged as of December 31, 2015. This transaction is considered as a sale of interest in PLC without losing control; thus, all of the related gains and transaction costs were accounted for directly in equity.

Acquisition of Falcon Resources Inc.

On June 16, 2014, Total Gaming Technologies Inc. ("TGTI"), a subsidiary of Pacific Online, and the shareholders of Falcon Resources Inc. ("FRI") entered into a Memorandum of Understanding for the intention of TGTI to acquire the latter's interest in FRI, thereby attaining 100% ownership on December 11, 2014. FRI is a Philippine corporation engaged in gaming consultancy services and is a sub-distributor for Pacific Online.

OTHER MATTERS

Action with Respect to Reports

The Company will seek the approval by the stockholders of the Minutes of the previous Stockholders' Meeting during which the following were taken up: (1) Call to Order; (2) Proof of Notice of Meeting; (3) Certification of Quorum; (4) Approval of the Minutes of the Previous Meeting of Stockholders; (5) Approval of 2014 Operations and Results; (6) Ratification of all Acts of the Board of Directors and Officers; (7) Election of Directors; (8) Appointment of SyCip Gorres Velayo & Co. as External Auditors; (9) Other Matters; and (10) Adjournment.

The Company will also seek approval by the stockholders of the 2015 Operations and Reports, contained and discussed in the Annual Report attached and made part of this Information Statement. Approval of the reports will constitute approval and ratification of the acts of management and of the Board of Directors for the past year.

Two inspectors, who are officers or employees of the Company, shall be appointed by the Board of Directors to count the votes to be cast before or at each meeting of the stockholders, if no such appointment shall have been made or if the inspectors appointed by the Board of Directors refused to act or fail to attend then the appointment shall be made by the presiding officer of the meeting.

Matters Not Required to be Submitted

No action is to be taken with respect to any matter, which is not required to be submitted to a vote of security holders.

Amendment of Charter, By-Laws, or Other Documents

There are no matters to be voted upon by the stockholders of the Company pertaining to any amendment of Company By-laws and other documents.

Other Proposed Actions

The following are to be proposed for approval during the Annual Stockholders' Meeting:

- 1. Minutes of the Previous Meeting of Stockholders;
- 2. 2015 Operations and Results;

3. Ratification of all Acts of the Board of Directors and Management from date of last Stockholders' Meeting up the April 25, 2016;

- 4. Election of Directors for 2016-2017;
- 5. Appointment of SyCip Gorres Velayo & Co. as External Auditors;
- 6. Other Matters.

The items covered with respect to the ratification of the acts of the Board of Directors and officers for the past year up to the date of the meeting are those items entered into in the ordinary course of business, with those of significance having been covered by appropriate disclosures such as:

- 1. Membership in the relevant committees such as the Executive Committee; Audit Committee, Risk Management Committee, Nomination Committee and the Compensation & Remuneration Committee;
- 2. Designation of authorized signatories;
- 3. Financing activities;
- 4. Opening of accounts;
- 5. Appointments in compliance with corporate governance policies; and
- 6. Funding support for projects.

Management reports which summarize the acts of management for the year 2015 are included in the Company's Annual Report to be sent to the stockholders together with this Information Statement and shall be submitted for approval by the stockholders at the meeting. Accordingly, approval of the Annual Report will constitute approval and ratification of the acts of Management stated in the Management Report during the period covered thereby.

Voting Procedures

- (a) Actions to be taken at the Annual Stockholders' Meeting shall require the vote of the stockholders representing at least a majority of the Company's outstanding capital stock.
- (b) Two inspectors, who are officers or employees of the Company, shall be appointed by the Board of Directors before or at each meeting of the stockholders, at which an election of directors shall take place. If no such appointment shall have been made or if the inspectors appointed by the Board of Directors refused to act or fail to attend, then the appointment shall be made by the presiding officer of the meeting. For purposes of the Annual Stockholders' Meeting on <u>25 April</u> <u>2016</u>, the Corporate Secretary and/or his representative together with the Audit Partner of the External Auditor and/or his representative, have been designated as inspectors who have been tasked to oversee the counting of votes.
 - (b.1) A third party will be appointed by the Corporation to validate the votes as necessary.
- (c) Stockholders may vote at all meetings either in person or by proxy duly given in writing in favor of any person of their confidence and each stockholder shall be entitled to one vote for each share of stock standing in his name in the books of the Company; provided, however, that in the election of Directors, each stockholder shall be entitled to cumulate his votes in the manner provided for by law.
- (d) The By-Laws of the Company is silent as to the method by which votes are to be counted. In practice, however, the same is done by the raising of hands or viva voce.
- (e) With respect to the election of eleven (11) directors, each stockholder may vote such number of shares for as many as eleven (11) persons he may choose to be elected from the list of nominees, or he may cumulate said shares and give one candidate as many votes as the number of his shares multiplied by eleven (11) shall equal, or he may distribute them on the same principle among as many candidates as he shall see fit, provided that the total number of votes cast by him shall not exceed the number of shares owned by him multiplied by eleven (11).
- (f) Upon confirmation by the inspectors that there is a mathematical impossibility for certain nominees to be elected into office based on proxies held and votes present/represented in the meeting, the actual casting and counting of votes for the election of Directors may be dispensed with.

Omitted Items

Items 2, 4, 11, 12, 14, 15 and 16 are not responded to in this report, the Company having no intention to take any action with respect to the information required therein.

SIGNATURE

After reasonable inquiry and to the best of our knowledge and belief, we hereby certify that the information set forth in this report are true, complete and correct.

This report is signed in the City of Pasay, Metro Manila on March 8, 2016.

;



BELLE CORPORATION

BUSINESS AND GENERAL INFORMATION

Background

Belle Corporation ("Belle" or the "Company") was incorporated in 1973 as Belle Mining and Oil Exploration, Incorporated ("Belle Resources") and, in 1977, was listed on the Philippine Stock Exchange. In 1989, Belle Resources developed a golf club named Tagaytay Highlands International Golf Club, Incorporated ("Tagaytay Highlands"), which became its initial foray into the property development sector. In 1994, Belle Resources changed its name to Belle Corporation to underscore the shift in its principal activity.

In early 2001, Belle decided to spin-off some of its property development assets. The spin-off involved the transfer of approximately 534 hectares of undeveloped land, 70 developed subdivision lots and 25 finished residential units into a newly formed subsidiary, Highlands Prime, Incorporated ("Highlands Prime"). Highlands Prime was registered with the Securities and Exchange Commission on February 15, 2001, and its shares became listed on the Philippine Stock Exchange on April 23, 2002, at which time Belle sold approximately 64% of its interest in Highlands Prime to investors. In August 2013, Belle exchanged its 809 million shares in Highlands Prime for approximately 109 million shares in SM Prime Holdings, Inc. ("SMPH"), pursuant to the tender offer with SM Land, Inc. for the shares of Highlands Prime and SM Development Corp. Belle sold approximately 16 million of its SMPH shares in 2015, and holds about 92 million shares as of December 31, 2015.

On April 14, 2011, Belle acquired all the shares of PremiumLeisure & Amusement, Inc. ("PLAI") through the issuance of 2.7 billion new common shares. PLAI is a grantee by Philippine Amusement and Gaming Corporation ("PAGCOR") of a Certificate of Affiliation and License (the "License") to operate integrated resorts, including casinos, in the vicinity of the Bagong Nayong Pilipino Manila Bay Entertainment City ("Entertainment City" or "PAGCOR City"). PLAI's License, which was issued by PAGCOR as a Provisional License in 2008, runs concurrent with the PAGCOR's Congressional Franchise, which expires in 2033 unless renewed for another 25 years by the Philippine Congress. Belle started construction of the foundation and structure of the integrated resorts in 2010 on 6.2 hectares of land along the entrance of the Entertainment City. In October 2012, Belle and PLAI entered into a Cooperation Agreement with MELCO Crown Entertainment Limited and its Philippine affiliates (collectively, "MCE"). The Cooperation Agreement placed Belle as a co-licensee and the owner of the land and buildings and MCE as a colicensee, developer and operator of all facilities within the integrated resort, which was subsequently branded as "City of Dreams Manila". City of Dreams Manila had its soft opening on December 14, 2014 and its Grand Launch on February 2, 2015. Belle, PLAI and MCE fully complied with the all PAGCOR requirements under the License as of the date of the soft opening and in May 2015, City of Dreams Manila became the first integrated resort in Entertainment City to have its License converted from Provisional to Regular status by PAGCOR.

Development of the Business of the Registrant and its Subsidiaries/Affiliates during the Past 3 Years

Belle, the registrant, shifted its principal activity from mining and oil exploration to property development when it developed Tagaytay Highlands in 1989. Its property development projects are located in Tagaytay City and Batangas, and include the following: Alta Mira, Fairfield, Lakeside Fairways, Lakeview Heights, Nobhill, Pinecrest Village, Plantation Hills, Tagaytay Highlands Golf Club, Tagaytay Midlands Golf Club, The Belleview, The Country Club at Tagaytay Highlands, The Parks at Saratoga Hills, The Spa and Lodge at Tagaytay Highlands, The Verandas at Saratoga Hills, The Villas, and The Woodlands.

Lakeside Fairways comprises Belle's newest development area in Batangas, and was introduced by Belle in April 2007. This project consists of subdivision lots located south of the existing 18-hole Tagaytay Midlands golf course in Talisay, Batangas. The construction of 9 more holes for the Tagaytay Midlands

golf course also commenced after ground breaking for Lakeside Fairways, during the first half of 2008. As of December 31, 2015, Belle's Lakeside Fairways projects comprising of Kew Gardens, Terrazas de Alava, Lakeside Enclave and Tivoli Place, Cotswold, Yume and Katsura were 100% complete. As of December 31, 2015, the first three phases of Sycamore Heights was 100% complete and the fourth phase is slated to be complete by end of year end of 2016.

Pacific Online Systems Corporation ("Pacific Online"), incorporated in 1993, leases online betting equipment to the Philippine Charity Sweepstakes Office (PCSO) for their lottery operations. Pacific Online has been consistently profitable since its fiscal year 2002. Pacific Online listed its shares on the Philippine Stock Exchange with a successful initial public offering on April 12, 2007. A total of 39.8 million shares were offered to the public at P8.88 per share. Because of high demand for Pacific Online shares, it opened in the market at P13.25 per share on the listing date. Belle's subsidiary, Premium Leisure Corp., owned 50.1% of Pacific Online as of December 31, 2015.

Premium Leisure Corporation ("PLC") comprises the group's vehicle for gaming investments. It was originally incorporated as Sinophil Oil Exploration Co., Inc. in 1993 with the primary purpose of engaging in oil and gas exploration and development activities. On June 3, 1997, its name was changed to Sinophil Corporation with a primary purpose of being an investment holding company and, on July 18, 2014, its stockholders approved a further change in its name to Premium Leisure Corporation with its primary purpose being investments in gaming-related businesses. On July 24, 2014, Belle completed transfers to PLC of its 100% stake in PLAI and approximately 102 million shares in Pacific Online (comprising about 34% of issued common shares in Pacific Online), with the Company transferring to Belle various real estate assets and corporate securities. PLC also increased its authorized capital stock from 16.1 billion shares to 43.6 billion shares, with Belle subscribing to 24.7 billion new common shares that increased its consolidated ownership therein from 3.6 billion shares or 54.3% to 28.3 billion shares or approximately During September and October 2014, Belle, its subsidiaries and affiliates sold a total of 90%. approximately 3.5 billion shares in PLC in the secondary market, in order to increase PLC's public float. These share sales reduced Belle's consolidated ownership in PLC to 24.9 billion shares or 78.7%, which level is unchanged as of December 31, 2015. On August 5, 2015, Belle sold its remaining 47.9 million shares in Pacific Online to PLC.

As the owner of 100% of the outstanding shares of PLAI, PLC will directly benefit from PLAI's share in gaming operations of City of Dreams Manila. Under the operating agreement between Belle, PLAI and MCE, PLAI will be entitled to receive from MCE agreed-upon monthly payments after the opening of gaming operations in City of Dreams Manila, consisting of the following:

• The higher of (i) one-half of mass market gaming earnings before interest, taxes, depreciation and amortization (after adjusting for certain agreed deductions and for adding back expenses related to the lease agreement with Belle) or (ii) 15% of net mass market gaming revenues (after deductions for PAGCOR's non-VIP license fees), whichever is higher; and

• The higher of (i) one-half of VIP gaming earnings before interest, taxes, depreciation and amortization (after adjusting for certain agreed deductions and for adding back expenses related to the lease agreement with Belle) or (ii) 5% of net mass market gaming revenues (after deductions for PAGCOR's VIP license fees, VIP commissions and incentives, as well as VIP bad debts expenses), whichever is higher.

The Board of Directors of PLC has set a policy for PLC to declare as dividends to its shareholders in every year at least 80% of its unrestricted retained earnings as of the previous financial year that are qualified to be paid as dividends.

Investment Agreement on PLAI, and Lease and Cooperation Agreement with MCE

On April 14, 2011, Belle acquired PLAI through the issuance of 2.7 billion new common shares of Belle. PLAI is a grantee by PAGCOR of a License to operate integrated resorts, including casinos in the vicinity of Entertainment City. PLAI's License, which was issued by PAGCOR as a Provisional License in 2008, runs concurrent with PAGCOR's Congressional Franchise, which expires in 2033 unless renewed for another 25 years by the Philippine Congress. On October 16, 2010, the transfer and valuation of Belle and PLAI shares was approved by the Securities and Exchange Commission ("SEC"). The Certificate Authorizing Registration ("CAR") from the Bureau of Internal Revenue ("BIR"), which triggered the completion of the transfer, was approved on October 4, 2011.

The PAGCOR License stipulates certain requirements and guidelines that licensees will have to achieve by the opening date of their integrated resorts (the "PAGCOR Guidelines"). Among these are:

- Total investment commitment of US\$1 billion, with at least US\$650 million as of the opening date of the integrated resort (including up to US\$150 million in market value of land used for the resort) and the balance of US\$350 million within three years of such opening date;
- At least 800 hotel rooms, with an average floor area of at least 40 square meters;
- Total gross floor area of at least 250,000 square meters;
- At least 20,000 square meters of gross floor area available for retail and food/beverage outlets;
- An entertainment feature that costs at least P1 billion to construct;
- Total gaming space not to exceed 7.5% of the resort's total gross floor area;
- Maximum number of gaming tables and slot machines/electronic table games to be set using a formula based on the total number of hotel rooms in the resort and the quality of such rooms.

In October 2012, Belle and PLAI entered into a Cooperation Agreement with MCE, which places Belle as a co-licensee and the owner of the land and buildings and MCE as a co-licensee, developer and operator of all the facilities within the resort complex with March 13, 2013 as its effectivity date. As a result, both Belle and MCE were expected to make equal investment contributions to the project. MCE is the developer and owner of integrated resorts focused on the Macau Market, with its landmark project to date being the highly successful "City of Dreams". On October 25, 2012, the Belle, as a lessor, entered into a lease agreement with MCE for the lease of land and building structures to be used in the integrated casino development project. The lease period started on March 13, 2013 and is co-terminus with the operating agreement between the Company and MCE, which in turn co-terminus with the License from PAGCOR, and provides for monthly rentals (with annual escalation) to be paid by MCE to Belle in respect of the land and buildings. PLAI and MCE also entered into an operating agreement that is similarly co-terminus with the License from PAGCOR, whereby MCE was given full management discretion on the management and operation of the integrated resort and PLAI was accorded a share of earnings from gaming operations in the resort.

On October 9, 2013, MCE announced that the integrated resort will be branded as "City of Dreams Manila", the namesake of MCE's flagship integrated resort in Macau, City of Dreams. MCE subsequently announced the branding of three hotels in City of Dreams Manila as Nobu, Hyatt and Crown Towers. MCE also announced plans for "DreamPlay", City of Dreams Manila's fully immersive, technology-rich family entertainment center developed in collaboration with DreamWorks Animation, which is the first of its kind in the world.

City of Dreams Manila was substantially completed as of December 2014, with all requirements under the PAGCOR Guidelines being met by Belle and MCE, including the full US\$1 billion investment commitment. The resort's soft opening was held on December 14, 2014, on which date most of the resort's facilties, including its mass market gaming operations, were officially open to the public. The Grand Launch of City of Dreams Manila was held on February 2, 2015. In May 2015, City of Dreams Manila became the first integrated resort in Entertainment City to have its License converted from Provisional to Regular status by PAGCOR.

BELLE CORPORATION CORPORATE STRUCTURE AND MAJOR LINES OF BUSINESS/SUBSIDIARIES AS OF DECEMBER 31, 2015



Bankruptcy, Receivership or Similar Proceedings

None for any of the companies above.

Material Reclassification, Merger, Consolidation or Purchase or Sale of a Significant Amount of Assets (Not Ordinary)

Acquisition of Additional Interest in Pacific Online

The Company's total ownership in Pacific Online increased to 50.1% during 2014, from 35% as at December 31, 2013, after a series of share purchases in the secondary market at the Philippine Stock Exchange (PSE) at P15.00 per share or a total of P667.9 million. As a result, the Company consolidated Pacific Online effective June 5, 2014. This transaction is a business combination achieved in stages and accounted for using the acquisition method. The primary reason for acquiring the additional interest in Pacific Online was to expand the Company's share in the gaming business.

Additional Subscription in PLC

On June 20, 2014, Belle and PLC entered into a subscription agreement for 24.7 billion common shares of PLC at a subscription price of P0.369 per share or a total of P9,114.3 million, thereby increasing Belle's interest in PLC to 89.8%.

Corporate Reorganization

On July 22, 2014, A Deed of Sale of Shares was executed covering the sale by Belle to Premium Leisure Corp. ("PLC") of all its equity interest in PremiumLeisure and Amusement, Inc. ("PLAI"), consisting of Fifty Thousand (50,000) Common Shares, at a price of Ten Billion Eight Hundred Forty-Seven Million Eight Hundred Twenty Thousand Pesos (P10,847,820,000.00).

On the same day, the Corporation sold most of its shares in Pacific Online Systems Corporation ("Pacific Online") to PLC. Belle Corporation sold the equivalent of approximately Thirty-Four and a Half Percent (34.5%) of the outstanding capital stock of Pacific Online, or a total of 101,668,953 Common Shares, at a previously agreed price of Fifteen Pesos (₱15.00) per share, or an aggregate of One Billion Five Hundred Twenty-Five Million Thirty-Four Thousand Two Hundred Ninety-Five Pesos (₱1,525,034,295.00) which will be paid for in cash. On August 5, 2015, Belle sold its remaining 47.9 million shares of Pacific Online shares from Belle to PLC were executed through the facilities of the Exchange through special block sales.

During September and October 2014, Belle, its subsidiaries and affiliates sold a total of approximately 3.5 billion PLC shares in the secondary market in order to increase PLC's public float. These share sales reduced Belle's consolidated ownership in PLC to 24.9 billion shares or approximately 78.7%, which is unchanged as of December 31, 2015. This transaction is considered as a sale of interest in PLC without losing control; thus, all of the related gains and transaction costs were accounted for directly in equity.

Acquisition of Falcon Resources Inc.

On June 16, 2014, Total Gaming Technologies Inc. ("TGTI"), a subsidiary of Pacific Online, and the shareholders of Falcon Resources Inc. ("FRI") entered into a Memorandum of Understanding for the intention of TGTI to acquire the latter's interest in FRI, thereby attaining 100% ownership on December 11, 2014. FRI is a Philippine corporation engaged in gaming consultancy services and is a sub-distributor for Pacific Online.

Products

Belle is principally engaged in real estate development, gaming (through subsidiaries) and other leisure and resort activities. Since 2010, Belle has allocated significant resources to the development of its mixeduse gaming facility, the City of Dreams Manila integrated resort, which opened its door to the public on December 14, 2014.

Belle's investments in companies engaged in gaming and gaming-related activities are indicated below. In the Philippines, the gaming industry is relatively untapped by the private sector, creating opportunities for experienced leisure operators. Belle's gaming businesses are undertaken, or will be undertaken, mainly by the following subsidiaries/affiliates:

- Premium Leisure Corp. ("PLC"), a 78.7%-owned publicly listed subsidiary of Belle with a primary purpose of investing gaming-related businesses. PLC owns 100% of PLAI and approximately 34% of POSC.
- PremiumLeisure & Amusement Inc. ("PLAI") is a grantee by PAGCOR of Certificate of Affiliations and Provisional License to operate integrated resorts, including casinos, in the vicinity of PAGCOR Entertainment City. The License runs concurrent with PAGCOR's Congressional Franchise, which expires in 2033, unless renewed for another 25 years by the Philippine Congress. PLAI is a whollyowned unlisted subsidiary of Belle's PLC subsidiary.
- Pacific Online Systems Corporation ("Pacific Online"), leases on-line betting equipment to the Philippine Charity Sweepstakes Office ("PCSO") for their lottery operations in the Visayas and Mindanao regions. Belle and its subsidiaries own a total of 50.1% of POSC, which is a publicly listed company.

Revenues

The following are the major revenue items in 2015 and 2014:

| | 2015 | | 2014 | |
|---|------------------------|-----------------------|------------------------|-----------------------|
| | Amount in Thousands | % of Total Revenue | Amount in Thousands | % of Total Revenue |
| Revenues and Other Income | | | 4 400 472 | 26% |
| Interest income on finance lease | 1,917,354 | 36% | 1,409,173 | |
| Equipment rental and instant scratch ticket sales | 1,537,648 | 29% | 949,721 | 18% |
| Sale of real estate and club shares | 347,775 | 7% | 300,252 | 6% |
| Lease income | 190,906 | 4% | 188,757 | 3% |
| Equity in net earnings of associates | 27,340 | 1% | 117,190 | 2% |
| | 112,682 | 2% | 115,356 | 2% |
| Revenue from property management | 766,238 | 14% | 38,809 | 1% |
| Gaming revenue share Interest and investment income | 34,470 | 1% | 29,979 | 1% |
| Fair value change due to cancellation of Swap Agreement | , | 0% | 1,219,133 | 23% |
| Gain on significant acquisitions - net | | 0% | 879,348 | 16% |
| Dther revenues | 332,879 | 6% | 161,724 | 3% |
| Total | 5,257,292 | 100% | 5,409,442 | 100% |

Distribution Methods of Products

Belle's high-end real estate products are sold principally to the A and B property market segments. The Company has its own in-house staff responsible for marketing and sales of the Company's products, as well as after-sales service. The Company also accredits and taps the services of external brokers to complement its in-house marketing and sales teams.

Status of Projects

Real Estate:

In 2015, revenues from real estate development operations came mainly from sales of Lakeside Fairways lots (mainly Sycamore, Katsura, Yume, Tivoli, Kew Gardens and Cotswold), sales of Saratoga Hills properties (mainly Fairfield, Nobhill and The Verandas at Saratoga Hills), sales of Plantation Hills lots and sales of Tagaytay Midlands club shares.

The Belle View:

This project was completed and fully sold in 1998.

The Woodlands: Belle started the delivery of units to homeowners in 1998. The project was completed in 1999.

Alta Mira: The project was completed in 2000.

Fairfield:

As of December 31, 2013, Fairfield was 100% complete. The project was launched in October 2009.

Nob Hill:

As of December 31, 2015, Nob Hill was 100% complete. The project was launched in April 2010.

Lakeview Heights: The project was completed in 2002.

Lakeside Fairways:

As of December 31, 2014, the first four phases (Kew Gardens, Terrazas de Alava, Lakeside Enclave and Tivoli Place) of the project were approximately 99% completed, while the fifth and sixth and phases (Cotswold and Katsura) were 99% complete, respectively. In April 2010, Belle launched Yume, a new Japanese-themed subdivision in the Lakeview Heights development area, which was 99% complete as of December 31, 2014. In April 2011, Belle launched its newest subdivision within Lakeside Fairways, Sycamore Heights, with more than 23 hectares in gross land area, comprising 352 residential lots averaging 360 sqm per lot. As of December 31, 2014, Sycamore Heights was 62% complete.

Plantation Hills:

Only a few remaining lots in The Sanctuary, The Ridge, The Meadows, The Heights (Phases 1, 2, 3 and 5 of Plantation Hills, respectively) were unsold, and construction of these phases was fully completed, as of December 31, 2007. Plantation Hills is a farm lots subdivision.

The Parks at Saratoga Hills:

The Parks at Saratoga Hills ("The Parks"), located in Tanauan, Batangas, was launched in 2005. As of December 31, 2007, land development for The Parks was fully completed.

The Verandas at Saratoga Hills:

The Verandas at Saratoga Hills ("The Verandas"), located in Tanauan, Batangas beside The Parks, was launched in 2006. It was fully completed as of December 31, 2007.

Tagaytay Midlands Golf Club, Inc.:

The golf clubhouse and an 18-hole golf course were completed and fully operational in 1998. An additional 9-hole golf course is expected to be fully operational by June 2015.

The Spa and Lodge at Tagaytay Highlands:

The Spa and Lodge was completed in 2001. The Spa and Lodge structure is a hotel-like facility that boasts 25 five-star suites and spa facilities.

The Country Club at Tagaytay Highlands, Inc.: The project was completed in 1996.

Gaming:

On April 14, 2011, the Company acquired PLAI, which holds a License from PAGCOR, through the issuance of 2.7 billion new common shares valued at P1.95 per share in exchange for 100% of the outstanding capital stock of PLAI. This marked the Company's strategic entry into the Integrated Resort industry. In October 2012, the Company entered into a Cooperation Agreement with MCE, which placed Belle as a co-licensee and owner of the land and buildings and MCE as co-licensee, developer and operator of the integrated resort, which was subsequently branded as "City of Dreams Manila". City of Dreams Manila is sited on 6.2 hectares of prime land at the corner of Roxas Boulevard and Aseana Avenue in Parañaque City, at the entrance of PAGCOR's Entertainment City complex. The construction of the integrated resort was substantially complete as of its Grand Launch on February 2, 2015, with approximately 300 hectares of gross floor area containing approximately 2.2 hectares of gaming areas, more than 2 hectares of retail and restaurant facilities. City of Dreams Manila is only about 1 kilometer away from the Mall of Asia complex.

MCE, whose major shareholders are Melco International Development Limited and Crown Limited, is a developer and owner of integrated resort facilities focused on the Macau market. Its operating complex in Macau's Cotai Strip, known as the "City of Dreams", is a highly successful project that houses a gaming facility, a Crown Hotel, a Grand Hyatt Hotel, a Hard Rock Hotel and an upscale retail operation, along with a mix of bars and restaurants that are drawing crowds mainly from Hong Kong and China. The "City of Dreams" is also known for its spectacular show called "The House of Dancing Water", which has become one of Macau's major tourist attractions. During 2015, MCE launched its second integrated resort in Macau, called "Studio City".

Pacific Online, incorporated in 1993, leases online betting equipment to the PCSO for their lottery operations. It has been consistently profitable since 2002, and listed its shares on the Philippine Stock Exchange on April 12, 2007.

Competition

Property development has been Belle's historical core business area. Belle believes that, at present, there is no other company in the Philippines that has successfully launched large-scale, self-contained and community-type leisure properties akin to its developments around Tagaytay Highlands and Tagaytay Midlands. In general, Belle competes somewhat with developers such as Ayala Land, Landco, Fil-Estate and Brittany Corporation, with respect to its residential and subdivision projects. Some of these developers, like Ayala Land, are bigger in size than Belle. Nevertheless, Belle is able to effectively compete with the above companies primarily on the basis of product quality, reliability to deliver the projects as promised, project location, and high-end property development expertise. Furthermore, Belle has a market base of more than 7,000 wealthy individuals who are existing members of Tagaytay Highlands, Tagaytay Highlands Country Club and Tagaytay Midlands, which provides a marketing advantage over developers of similar properties.

In gaming, City of Dreams Manila will be competing against casinos operated by PAGCOR and the other two licensees that are already operating – Resorts World Manila of Travelers International Hotel Group, Inc. ("Travelers") and Solaire Resort and Casino of Bloomberry Resorts Corporation. Travelers has also broken ground on its planned Resorts World Bayshore project in PAGCOR City, with the opening thereof reportedly estimated by Travelers in late 2019. The integrated resort of the fourth licensee, Universal Entertainment Inc. ("Universal"), has been delayed from the original planned opening date in 2015, and Universal currently estimates to open its resort in 2017.

Suppliers

The Company has a broad base of local and foreign suppliers.

Customers

Belle's market base includes wealthy local and foreign individual and institutional clients. The Company has historically sold its real estate projects (residential units) to its golf or country club members.

Transactions with and/or Dependence on Related Parties

Please refer to the portion on "Certain Relationships and Related Transactions".

Licenses

Please refer to the portion on "Government Regulations".

Government Approvals/Regulations

As part of its normal course of real estate operation, the Company secures government approvals such as the Environment Compliance Certificate, Development Permits, DAR Clearances, and Licenses to Sell, etc.

The Company is also subject to the regulations of PAGCOR for its Gaming License and Philippine Economic Zone Authority (PEZA) as the developer of the City of Dreams Manila.

Effect of Existing or Probable Government Regulations on the Business

Belle has complied with all the government requirements necessary for its operations.

Future government regulations are perceived to have no material impact to the normal operations of the Company.

Amount Spent on Research and Development Activities and Compliance with Environmental Laws

Consultancy fees, engineering and architectural design, surveying, ECC, permits and licenses, etc. are being added to the cost of the project. Generally, these costs represent about 4% of gross revenues.

Number of Employees

As of 31 December 2015, Belle has one hundred forty-one (141) employees, all of whom are full-time employees. Belle employees are not subject to Collective Bargaining Agreements. Belle's management had generally not encountered any significant difficulties with its labor force, and no major strikes had been staged in the past.

The following are the breakdown of Belle employees according to type:

| Officers | 16 |
|-------------------------------|-----|
| Senior Managers to Managers | 20 |
| Supervisors and Rank and File | 105 |
| Total | 141 |

Aside from the basic salary and 13th month pay, other supplemental benefits or incentives that are being provided by Belle to its employees include: health card, life and accident insurance, retirement plan, and salary loan facilities, among others.

Risks

Some of the risks that the Company and its related subsidiaries and affiliates may be exposed to are the following:

Economic and Political Conditions

The Company's business is mainly the development and sale of high-end leisure properties in the Philippines which is generally influenced by the Philippine political and macroeconomic climate. Events and conditions that may negatively impact the Philippine economy as a whole may also adversely affect the Company's ability to sell its real estate projects.

Competition

The degree of competition in the property industry varies considerably by sector and geography. In general, Belle may compete with other developers for purchases of land, as well as clientele for its residential and club projects. However, the Company believes that other major property companies do not generally pursue leisure property development as a core business area.

Changes in Local and International Interest Rates

Belle's local and foreign-denominated borrowings may be adversely affected by drastic increases in interest rates.

Changes in the Value of the Peso

Depreciation of the Peso will negatively affect Belle's cost of goods and capital expenditures that Belle may import as part of its ordinary course of business.

Contractors and Suppliers

As in the case with most property development companies, there is a risk that contractual arrangements with contractors may not meet the Company's performance standards. To serve as safeguards to these eventualities, performance bonds are therefore normally required for these contractors.

Government Regulations

Belle's property development business is subject to certain laws and regulations of various branches of the government, such as the local governments, the Department of Environment and Natural Resources ("DENR") and the Housing and Land Use Regulatory Board ("HLURB"). Belle has complied with the licensing and regulatory requirements necessary for its operations.

Belle's gaming businesses are also subject to certain laws and regulations. Belle's involvement in the lottery run by the PCSO is via its ownership in Pacific Online, which holds an equipment lease agreement with the PCSO for the operation of on-line lottery system in the Visayas-Mindanao regions. Belle's subsidiary PLC owns PLAI, which holds a License granted to it by PAGCOR to operate integrated resorts, including casinos, within Entertainment City.

Changes to the Philippine Laws and Regulations

Although laws and regulations are enacted for the common benefit, changes to these laws and regulations may create negative effects to the operating and financial condition of Belle, including its subsidiaries and affiliates.

In order to mitigate the risks mentioned above, the Company will continue to exercise fiscal prudence and adopt what it considers conservative financial and operational controls.

Working Capital

Belle finances its working capital requirements through a combination of internally-generated funds, preselling, borrowing, and discounting of receivables.

DISAGREEMENT WITH ACCOUNTANTS ON ACCOUNTING AND FINANCIAL DISCLOSURES

No principal accountant or independent accountants of the registrant has resigned, was dismissed, or has ceased to perform services during the two (2) most recent fiscal years or any subsequent interim period.

There have been no disagreements with any accountant on any matter of accounting principles or practices, financial statement disclosure or auditing scope of procedure.

MANAGEMENT DISCUSSION AND ANALYSIS OF OPERATING PERFORMANCE AND FINANCIAL CONDITION

December 31, 2015 versus December 31, 2014 Results of Operations (in thousands)

| | Years Ended December 31 | | ber 31 | Horizontal Analysis | | Vertical | Analysis | |
|---|-------------------------|------------------|--------|---------------------|---------------|----------|----------|--------------|
| | <u> </u> | 2015 | _ | 2014 | Increase (Dec | rease) | 2015 | 2014 |
| REVENUE | | | | | | | | 44.5% |
| Interest income on finance lease accounting | P | 1,917,354 | Ρ | 1,409,173 | 508,181 | 36.1% | 36.9% | 44.5% |
| Equipment rental and instant scratch ticket sales | | 1,537,648 | | 949,721 | 587,927 | 61.9% | 29.6% | |
| Gaming revenue share | | 756,238 | | 38,809 | 717,429 | 1848.6% | 14.6% | 1.2% |
| Sales of real estate and club shares | | 347,775 | | 300,252 | 47,523 | 15.8% | 6.7% | 9.5% 6.0% |
| Lease income | | 190,906 | | 188,757 | 2,149 | 1.1% | 3.7% | 6.0% 3.6% |
| Revenue from property management | | 11 2,682 | | 115,356 | (2,674) | -2.3% | 2.2% | |
| Others | | 332,879 | - | 161,724 | 171,155 | 105.8% | 6.4% | 5.19 |
| TOTAL REVENUES | | 5,195,482 | | 3,163,792 | 2,031,690 | 64.2% | | 100.09 |
| COST OF LOTTERY SERVICES | | (595,142) | | (306,021) | 289,121 | 94.5% | -11.5% | -9.7% |
| COST OF REAL ESTATE AND CLUB SHARES SOLD | | (157,942) | | (125,856) | 32,086 | 25.5% | -3.0% | -4.0% |
| COST OF LEASE INCOME | | (152,584) | | (11,368) | 141,216 | 1242.2% | | -0.49 |
| COST OF SERVICES OF PROPERTY MANAGEMENT | | (80,208) | | (88,052) | (7,844) | -8.9% | | |
| COST OF GAMING OPERATIONS | | (382,023) | | (18,709) | 363,314 | 1941.9% | | -0.69 |
| GENERAL AND ADMINISTRATIVE EXPENSES | | (950,414) | | (731,508) | 218,906 | 29.9% | | -23.19 |
| ACCRETION OF NONTRADE LIABILITY | | (651,684) | | (533,348) | 118,336 | 22.2% | | -16.9% |
| INTEREST EXPENSE | | (273,977) | | (98,723) | 175,254 | 177.5% | | -3.19 |
| NET FOREIGN EXCHANGE GAIN (LOSS) | | 36,135 | | (7,619) | (43,754) | -574.3% | | |
| INTEREST INCOME | | 34,470 | | 29,979 | 4,491 | 15.0% | | |
| EQUITY IN NET EARNINGS OF ASSOCIATES | | 27,340 | | 117,190 | (89,850) | -76.7% | | |
| FAIR VALUE CHANGE DUE TO CANCELLATION OF SWAP AGREEMENT | | - | | 1,2 19 ,133 | (1,219,133) | -100.0% | 0.0% | |
| GAIN ON SIGNIFICANT ACQUISITIONS | | - | | 879,348 | (879,348) | -100.0% | 0.0% | 27.8 |
| GAIN (LOSS) ON FINANCE LEASE | | - | | (812,842) | 812,842 | -100.0% | 0.0% | -25.7 |
| OTHER INCOME | | 44,391 | | 14,747 | (29,644) | 201.0% | 0.9% | 0.5 |
| INCOME BEFORE INCOME TAX | | 2,093,844 | | 2,690,143 | (596,299) | -22.2% | 40.3% | 85.0 |
| PROVISION FOR INCOME TAX | | | | | | | | |
| Current | | 306,296 | | 179,943 | 126,353 | 70.2% | 5.9% | 5.7 |
| Deferred | | 363,038 | | (46,474) | 409,512 | -881.2% | 7.0% | -1.5 |
| | | 669,334 | | 133,469 | 535,865 | 401.5% | 12.9% | 4.2 |
| CONSOLIDATED NET INCOME | P | 1,424,510 | P | 2,556,674 | (1,132,164) | -44.3% | 27.4% | 80.8 |

Belle Corporation realized total revenues of P5,195.5 million and recurring net income of P1,334.2 million in 2015. Due to its strong operating and financial performance, the Company paid a total of P2,903.8 million in cash dividends to its shareholders during 2015, comprised of a special dividend of P1,900.7 million and a regular dividend of P1,003.1 million. Belle's operating revenues of P5,195.5 million for 2015 were higher by F2.031.7 million (64%) over its operating revenues of F3,163.8 million for 2014. Its recurring net income of P1,334.2 million was P297.8 million (29%) higher than its 2014 recurring net income of P1,036.4 million. Its total consolidated net income of P1,424.5 in 2015 was lower by P1,132.2 million (44%) compared to total consolidated net income of P2,556.7 million in 2014 due to extraordinary non-recurring income in 2014, principally a P1,219.1 million reversal of provisions for probable losses by its Premium Leisure Corporation ("PLC") subsidiary. The Company considers its growth in recurring net income and its dividend payout during 2015 as the more relevant indicators for its future operating trends and prospects. The Company's operating growth in 2015 was attributable to higher revenue from its lease of the City of Dreams Manila property to Philippine entities controlled by Melco Crown Entertainment Limited (collectively, "MCE") and increased income contributed by its listed subsidiaries - PLC and Pacific Online Systems Corporation ("Pacific Online"). PLC has an operating agreement with MCE that accords it a share of gaming revenue or earnings at City of Dreams Manila.

Revenues

Total operating revenues of #5,195.5 million in 2015 were higher by #2,031.7 million (64%), compared to P3,163.8 million in 2014, mainly due to the following: increased revenues from Pacific Online by ₽587.9 million (62%) on account of the full year consolidation of Pacific Online in 2015 against approximately 7 months in 2014, with revenues comprised of equipment lease rentals and commission and distribution income; higher interest income on finance lease accounting in 2015, by F508.2 million (36%); and an increase in the gaming income share of PLC from City of Dreams Manila, from P38.8 million in 2014 to ₱756.2 million in 2015.

Cost of Lottery Services

Cost of lottery services pertains to direct costs of Pacific Online amounting to P595.1 million for the year ended December 31, 2015. Cost of lottery services increased by P289.1 million (95%), due mainly to full year consolidation of Pacific Online in 2015.

Cost of Real Estate and Club Shares Sold

Costs of real estate and clubs shares sold increased by P32.1 million (26%) to P157.9 million for the year ended December 31, 2015, from P125.9 million for the year ended December 31, 2014, due mainly to higher unit sales of real estate and club shares during the 2015 period.

Cost of Lease Income

Cost of lease income pertains to property taxes, property insurance and other related costs directly attributable to the lease of the City of Dreams Manila property to MCE. This increased from P11.4 million in 2014 to P152.6 million in 2015 due to the substantial completion and opening of City of Dreams Manila in December 2014, which thereby increased the real property taxes, building insurance and lease expenses for 2015.

Cost of Services of Property Management

Cost of services of property management decreased by ₽7.8 million (9%) to ₽80.2 million for the year ended December 31, 2015, from P88.1 million for the year ended December 31, 2014, due to lower power and water usage by customers in 2015.

Cost of Gaming Operations

Cost of gaming operations refers to the service fee paid to consultants by PLC, in respect of its gaming operations, amortization of gaming license and other direct fees. The increase from P18.7 million in 2014 to P382.0 million (1,942%) in 2015 was due to the substantial completion and opening of City of Dreams Manila in December 2014, which thereby increased the amortization of PLAI's gaming License (amounting to P279.2 million), consultancy fees, marketing expenses and salaries and wages.

General and Administrative Expenses

General and administrative expenses increased by P218.9 million (30%), from P731.5 million for 2014, to ₽950.4 million in 2015. The increase in general and administrative expenses was due to consolidation in 2015 of P609.0 million in general and administrative expenses at Pacific Online.

Equity in Net Earnings of Associates

The Company's equity in net earnings of associates decreased by ₽89.9 million (77%) to ₽27.3 million for 2015, compared to P117.2 million for 2014, due to the consolidation of Pacific Online starting June 5, 2014. The Company's investment in Pacific Online was previously accounted for using the equity method before June 5, 2014.

Financial Income (Expense)

Interest expense increased by P175.3 million to P274.0 million for 2015, from P98.7 million for 2014. The increase in interest expense in 2015 was due to the Company's ceasing to capitalize costs of borrowings directly used to fund construction of City of Dreams Manila, which was substantially completed as of the end of 2014. Interest income increased by P4.5 million (15%), to P34.5 million for 2015, from P30.0 million for 2014, due to increases in average invested cash levels during 2015.

Net Foreign Exchange Loss

The net foreign exchange translation gain of P44.4 million for 2015 was recorded on a US\$15.0 million US\$-denominated portion of an advances to contractors totalling P1.1 billion or US\$25.0 million equivalent (the "Escrow Deposit") being maintained by the Company in respect of City of Dreams Manila (based on a foreign exchange rate of P47.06:US\$1.00 as of December 31, 2015 vs. the average exchange rate of approximately P44.61:US\$1.00 for the relevant conversion transactions in various dates). The Company's net foreign exchange translation loss of P7.6 million in 2014 was caused by a loss of P10.6 million on the Company's US\$22.0 million Floating Rate Notes ("FRNs"), which were fully repaid in May 2014, offset by P3.0 million in foreign exchange gains on US\$-denominated deposits. The foreign exchange translation loss of P44.88:US\$1.00 when the FRNs were repaid vs. P 44.40:US\$1.00 as of December 31, 2013.

Provision for Income Tax

Provision for income tax increased by ₱535.9 million (402%), to ₱669.3 million for 2015 from ₱133.5 million for 2014, due to higher taxable income in 2015, as well as the tax deduction in 2014 for the realized foreign exchange loss upon repayment of the FRNs in May 2014.

Net Income

As a result of the foregoing, the Company realized total consolidated net income of P1,424.5 million for 2015. This is P1,132.2 million (44%) lower than consolidated net income of P2,556.7 million for 2014, due to higher extraordinary non-recurring income in 2014. Non-recurring income in 2014 amounted to approximately P1,520.2 million (net of related tax provisions) and were comprised of: a P31.4 million (pre-tax) gain on redemption of SMIC retail bonds in April 2014; a P1,219.1 million reversal of investment loss reserves by PLC (before P243.9 million deferred tax benefit); a P812.8 million Loss on Finance Lease; a P879.3 million gain on re-measurement of investment, net of non-recurring business acquisition costs at Pacific Online. Net non-recurring income in 2015 of P90.3 million pertains to the gain on sale of 16.4 million shares of SM Prime Holdings, Inc.

Excluding non-recurring items, Belle's recurring net income for 2015 was F1,334.2 million, which was F297.7 million (29%) higher compared to recurring net income for 2014 of about F1,036.5 million. The Company's consistent profitability helped allow it to pay cash dividends to its shareholders totaling F2,903.8 million (F0.275 per share) during 2015, comprised of a special dividend of F1,900.7 million (F0.18 per share) in March 2015 and a regular dividend of F1,003.1 million (F0.095 per share) in August 2015.

| ecember 31, 2015 versus December 31, 201 | | ember 31 | | Horizontal A | nalysis | Vertical A | unalysis |
|---|------------------------------------|----------|-------------------------|-------------------------------|----------------------|---------------|-------------|
| | 2815 | | 2014 | Inc (Dec) | % | 2015 | 2014 |
| | | | 2014 | | | | |
| SSETS | | | | | | | |
| Current Assets P | 3,570,065 | Р | 6,326,509 | (2,756,444) | -43.6% | 8.2% | 15.3% |
| Lash and cash equivalents | 226,747 | | 262,815 | (36,068) | -13.7% | 0.5% | 0.69 |
| Investments held for trading | 1,599,607 | | 1,474,911 | 124,696 | 8.5% | 3.7% | 3.6 |
| | 1,419,651 | | 722,745 | 696,906 | 96.4% | 3.2% | 1.79 |
| Current portion of finance lease receivable | 843,074 | | 935,530 | (92,456) | -9,9% | 1.9% | 2.3 |
| Real estate for sale | 2,896,593 | | 2,700,551 | 295,042 | 10.9% | 6.9% | 6.5 |
| Club shares | 2,323,619 | | ,193,830 | 129,789 | 5.9% | 5.3% | 5.3 |
| Other current assets | 12,978,356 | | 14,616,891 | (1,638,535) | -11.2% | 29.7% | 35.3 |
| Ioncurrent Assets | | | | | 0.0% | 8.9% | 7.3 |
| Land held for development | 3,018,515 | | 3,018,515 | 6,858,856 | 77.4% | 36.0% | 21.4 |
| Finance lease receivable - net of current portion | 15,725,603 | | 8,866,747 | • • | | 0.1% | 0.2 |
| Investments in and advances to associates - net | 65,364 | | 93,909 | (28,545) | -30.4% | 4.7% | 4.6 |
| Available-for-sale financiai assets | 2,041,303 | | 1,887,379 | 153,924 | 8.2% | 4.17 | 10.7 |
| Investment properties | 1,540,961 | | 4,432,277 | (2,891,316) | -65.2% | 3.8% 1.8% | 10.7 |
| Property and equipment | 770,716 | | 576,817 | 193,899 | 33.6% | | |
| Intangible asset | 4,970,341 | | 5,249,552 | (279,211) | -5.3% | 11.4% | 12.7 4.4 |
| Goodwill | 1,828,578 | | 1,828,578 | - | 0.0% | 4.2% | 4.4 0.1 |
| Pension asset | | | 1,103 | (1,103) | -100.0% | 0.0% 0.1% | 0. |
| Deferred tax asset | 42,261 | | 41,234 | 1,027 | 100.0% | | 1.1 |
| Other noncurrent assets | 710,167 | | 778,084 | (67,917) | -8.7% | <u> </u> | 64. |
| | 30,713,809 | | 26,774,195 | <u>3,939,614</u> 2,301,079 | <u>14.7%</u> 5.6% | 100.0% | 100. |
| TOTAL ASSETS | 43,692,165 | Ρ | 41,391,086 | 2,301,079 | 5.0% | 100.0 / | 100. |
| LABILITIES AND EQUITY | | | | | | | |
| Current Liabilities | | | | | | | |
| Trade and other current kabilities | 2,435,975 | P | 2,930,340 | (494,365) | -16.9% | 5.6% | 7. |
| Loans payable | 1,000,017 | | 3,000,017 | (2,000,000) | -66.7% | 2.3% | 7. |
| Assignment of receivables with recourse | - | | 28,026 | (28,026) | -100.0% | 0.0% | 0. |
| Income tax payable | 49,600 | | 56,546 | (6,946) | -12.3% | 0.1% | 0. |
| Estimated liability on construction costs | 2,556,836 | | 1,035,028 | 1,521,808 | 147.0% | 5.9% | 2 |
| Current portion of: | _,, | | | | | 0.0% | |
| Nontrade liability | 455,886 | | 274,562 | 181,324 | 66.0% | 1.0% | 0. |
| Obligations under finance lease | 25,028 | | 16,356 | 8,672 | 53.0% | 0.1% | Ū. |
| Long-term debt | 382,500 | | 12,500 | 350,000 | 2800.0% | 0.8% | 0. |
| instaliment payable | 173 | | 928 | (755) | -81,4% | 0.0% | 0. |
| | 6,886,015 | | 7,354,303 | (468,288) | -6.4% | 15.9% | 17 |
| Noncurrent Liabilities | | | | | | | |
| Noncurrent portion of: | 4 000 470 | | 2 066 604 | 872,478 | 22.0% | 11.1% | 9 |
| Nontrade liability | 4,839,172 | | 3,966,694 | | | 10.6% | 4 |
| Long-term debt | 4,621,875 | | 1,737,500 | 2,884,375 | 166.0% | 0.2% | • |
| Obligations under finance lease | 93,527 | | 76,494 | 17,033 | 22.3% | | 0 |
| installment payable | - | | 198 | (198) | -100.0% | 0.0% | 0 |
| Pension liability | 12,346 | | 18,787 | (6,441) | -34.3% | 0.0% 2.7% | 1 |
| Deferred tax liabilities | 1,165,104 | | 806,229 | 359,875 | 44.6% 62.5% | 24.6% | 16 |
| TOTAL LIABILITIES | 10,733,024 17,619,039 | | 6,605,902 13,960,205 | 4,127,122 | 26.2% | | 33 |
| | | | | | | | |
| Equity | | | | | | | |
| Arthibutable to equity holders of parent. | | | | | | | ~- |
| Common stock | 10,561,000 | | 10,559,383 | 1,617 | 0.0% | 24.2% | 25 |
| Additional paid-in capital | 5,603,731 | | 5,503,731 | - | 0.0% | 12.6% | 13 |
| Treasury shares | (134,442) | | - | 134,442 | 100.0% | | 0 |
| Equity share in cost of Parent Company shares held by associates | (2,501) | | (2,501) | * | 0.0% | | 0 |
| Cost of Parent Company common and preferred shares held by subsidiaries | (1,749,628) | | (1,604,824) | 144,804 | 9.0% | | -3 |
| Unrealized gain on available-for-sale financial assets - net | 520,616 | | 87,046 | 433,572 | 498.1% | | 0 |
| Retained Earnings | 4,903,882 | | 6,530,078 | (1,626,196) | -24.9% | | 15 |
| | 3,085,896 | | 3,272,665 | (186,769) | -5.7% | | 7 |
| Other reserves | | | | | | | 0 |
| Other reserves Excess of net asset value of an investment over cost | 252,040 | <u>-</u> | 252,040 | | 0.0% | | |
| Other reserves Excess of net asset value of an investment over cost Total equity attributable to equity holders of the Parent | 252,040 22,940,5 9 8 | | 24,597,618 | (1,657,022) | -6.7% | 52.5% | 59 |
| Other reserves Excess of net asset value of an investment over cost | 252,040 | | | | | 52.5% 7.2% | |

December 31, 2015 versus December 31, 2014 Statement of Financial Position (in thousands)

ASSETS

Total assets of the Company increased by P2,301.1 million (6%) to P43,692.2 million as of December 31, 2015, from F41,391.1 million as of December 31, 2014.

Cash and Cash equivalents

Cash and cash equivalents decreased by P2,756.4 million (44%), to P3,570.1 million as of December 31, 2015, from F6,326.5 million in December 31, 2014, due mainly to Belle's payment of cash dividends totalling P2,903.8 million during 2015 and payments in respect of construction contracts for the City of Dreams Manila. These were offset by: (i) rental receipts from MCE of ₽1,346.1 million; (ii) proceeds from sale of real estate and club shares and revenue from property management services totaling P735.0 million; and (iii) proceeds from the sale of about 16 million shares of SM Prime Holdings., Inc., totaling #308.5 million.

Investments in and Advances to Associates – Net

Investments and advances to associates decreased by P28.5 (30%) million, to P65.4 million as of December 31, 2015 from F93.9 million as of December 31, 2014, due to payments received from Woodland Development Corporation during 2015.

Investments Held for Trading

This pertains to marketable securities held by Pacific Online in companies that are not subsidiaries of Belle, comprised of listed shares of stock in DFNN, Inc., ISM Communications Corp., Leisure and Resorts World Corporation, Philippine Long Distance Telephone Company, Inc. and Vantage Equities, Inc.

Finance Lease Receivable

Due to the requirements under Philippine Accounting Standards #17 (PAS 17, Leases), management accounts for its lease agreement with MCE for the City of Dreams Manila buildings as a finance lease, even though there is neither a requirement nor any intention to transfer title therefor to MCE. The Company thus recorded a finance lease receivable in March 2013 equivalent to the estimated fair value of the leased property, amounting to P9,375.0 million for the Phase 1 building structure of City of Dreams Manila. In January 2015, the Company recorded a finance lease receivable, amounting to P6,260.0 million for the estimated fair value of the Phase 2 building structure of City of Dreams Manila. Fair valuation was determined by discounting minimum lease payments at the inception date of the lease agreement.

Receivables

Receivables increased by P124.7 million (9%), to P1,599.6 million as of December 31, 2015, from ₽1,474.9 million as of December 31, 2014. The increase in receivables was due mainly from the increased real estate sales, lease income, equipment rentals and net gaming revenue share.

Real Estate for Sale and Club Shares

Real estate for sale decreased by P92.5 million (10%), to P843.1 million as of December 31, 2015, from P935.5 million as of December 31, 2014 due to sales during the year. Club shares held by the Company, valued at historical cost, increased by P295.0 million (11%), to P2,995.6 million as of December 31, 2015 from ₱2,700.6 million as of December 31, 2014, due to the completion of the 19th through 27th holes of the Tagaytay Midlands Golf Club golf course.

Available-for-sale Financial Assets

Available-for-sale financial assets increased by P153.9 million (8%) to P2,041.3 million as of December 31, 2015 from P1,887.4 million as of December 31, 2014, due to increases in the fair value of such investments, net of the value of 16.5 million SM Prime Holdings, Inc. shares sold during 2015.

Investment Properties

Investment properties decreased by P2,891.3 million (65%), from P4,432.3 million as of December 31, 2014 to P1,541.0 million as of December 31, 2015, due to the finance lease accounting treatment of the Phase 2 building of City of Dreams Manila.

Intangible Asset

This pertains to the cost of the PAGCOR License to operate integrated resorts that was granted by PAGCOR to PremiumLeisure and Amusement, Inc. (PLAI), a wholly-owned subsidiary of PLC. Belle and MCE are Co-Licensees under PLAI's PAGCOR License. The decrease from last year's balance by P279.2 million (5%), from P5,249.6 million as of December 31, 2014 to P4,970.3 million as of December 31, 2015, resulted from the amortization by PLC of the intangible asset on the License starting on December 14, 2014, which is the date of effectivity of the Notice to Commence Casino Operations granted by PAGCOR.

Goodwill

The Company recognized goodwill amounting to P1,828.6 million, as a result of consolidating Pacific Online starting in June 2014, and the acquisition of Falcon Resources Inc. by Total Gaming Technologies Inc., a subsidiary of Pacific Online, on December 11, 2014.

Other Assets

Other assets was virtually unchanged, increasing by less than (2%), to P3,033.8 million as of December 31, 2015 from F2,971.9 million as of December 31, 2014.

LIABILITIES

Total liabilities increased by P3,658.8 million (26%), to P17,619.0 million as of December 31, 2015, from P13,960.2 million as of December 31, 2014, due to the increase in long-term debt and estimated liability on construction costs, mainly regarding City of Dreams Manila.

Loans Payable and Long-Term Debt

Total debt, amounting to P5,984.4 million as of December 31, 2015, pertains to Peso loans from various local financial institutions, with an average interest rate of 5.7% per annum during 2015.

Estimated Liability for Construction

The Company recorded estimated liability on construction costs amounting to P2,556.8 million for the City of Dreams Manila buildings, as a result of accounting for its lease agreement with MCE as a finance lease (as required under PAS 17). The City of Dreams Manila buildings have a total gross floor area of approximately 31 hectares.

Obligations under Finance Lease

This pertains to Pacific Online's lottery equipment under finance lease accounting.

Nontrade Liability

On May 20, 2013, Belle, PLAI, Belle Grande Resource Holdings Corp. (BGRHC), AB Leisure Global, Inc. (ABLGI) and Leisure and Resorts World Corp. (LRWC) entered into a Memorandum of Agreement (the "MOA"), whereby Belle and PLAI have agreed to grant ABLGI the right to the settlement of amounts equivalent to 30% of the net lease income of the City of Dreams Manila located at Aseana Business Park in Paranaque City (the "Project") in consideration, among other terms, of the waiver of ABLGI's rights as casino operator, the termination ABLGI agreements and the grant of advances of P4,000.0 million (ABLGI Advance) as partial funding for the construction of the casino integrated resort building. Belle formed BGRHC as a subsidiary in 2013 for the purpose of this MOA. The carrying value of the nontrade liability amounted to ₽4,000.0 million as at December 31, 2013.

In December 2014, the implementing agreement in the MOA was executed, with the effectivity of terms and conditions retrospective on January 1, 2014. The ABLGI Advance was determined as the fair value of ABLGI's 30% share in the net lease income of the Project. In 2015, additional advances received from ABLGI amounted to P780.0 million. The nontrade liability is carried at amortized cost.

Trade and Other Current Liabilities

Trade and other current liabilities decreased by P494.4 million (17%) to P2,436.0 million as of December 31, 2015, from F2,930.3 million as of December 31, 2014, due mainly to the decrease in trade payables. Comprising this account are principally trade payables of P1,283.6 million, non-trade payables of P641.8 million, accrued expenses of P387.2 million, and advances and customers' deposits totaling P123.4 million.

installment Payable

This refers to liabilities of Pacific Online arising from its purchase of transportation vehicles and other equipment under finance lease arrangements.

EQUITY

The Company's consolidated shareholders' equity as of December 31, 2015 of P26,073.1 million was lower by P1,357.8 million (5%), compared to the level as of December 31, 2014 of P27,430.9 million, due mainly to the P2,902.5 million in total cash dividends paid to its shareholders in 2015.

Treasury Shares

In January 2015, the Board of Directors of Belle has approved a Share Buyback Program authorizing management the discretion to purchase the Company's common shares up to an aggregate cost of ₽1.0 billion. As of December 31, 2015, 42.1 million Belle shares have been purchased and held as treasury shares at a total acquisition cost of P134.8 million.

Retained Earnings

The Company's consolidated retained earnings of P4,903.9 million as of December 31, 2015 was ₽1,626.2 million (25%) lower than its consolidated retained earnings of P6,530.1 million as of December 31, 2014, due to the Company's payment of a total of #2,903.8 million in cash dividends during 2015, comprised of a P1,900.7 million (P0.18 per share) special dividend on March 9, 2015 and a P1,001.8 million (P0.095 per share) regular dividend on August 28, 2015.

Below are the comparative key performance indicators of the Company and its subsidiaries:

| | 31 Dec 2015 | 31 Dec 2014 |
|------------------------------|-------------|--------------|
| Asset to equity ratio | 1.68 : 1.00 | 1.51: 1.00 |
| Current or Liquidity ratio | 1.88 : 1.00 | 1.99: 1.00 |
| Debt-to-equity ratio | 0.23 : 1.00 | 0.17: 1.00 |
| Net debt-to-equity ratio | 0.10 : 1.00 | (0.06): 1.00 |
| Interest rate coverage ratio | 9.80:1.00 | 10.7:1.00 |
| Return on assets | 3.4% | 7.0% |
| Return on equity | 5.3% | 10.7% |

Below are the comparative key performance indicators of the material partly-owned subsidiaries of Belle:

Premium Leisure Corp.

| | 31 Dec 2015 | 31 Dec 2014 |
|------------------------------|----------------|----------------|
| Asset to equity ratio | 1.03 : 1.00 | 1.01 : 1.00 |
| Current or Liquidity ratio | 7.14 : 1.00 | 36.16 : 1.00 |
| Debt-to-equity ratio | Not Applicable | Not Applicable |
| Interest rate coverage ratio | Not Applicable | Not Applicable |
| Return on assets | 1.38% | 14.93% |
| Return on equity | 1.41% | 15.20% |

Pacific Online

| | 31 Dec 2015 | 31 Dec 2014 |
|------------------------------|--------------|--------------|
| Asset to equity ratio | 1.26 : 1.00 | 1.31 : 1.00 |
| Current or Liquidity ratio | 2.74 : 1.00 | 3.86 : 1.00 |
| Debt-to-equity ratio | 0.26 : 1.00 | 0.31 : 1.00 |
| Solvency ratio | 1.03 : 1.00 | 0.94 : 1.00 |
| Interest rate coverage ratio | 47.81 : 1.00 | 57.60 : 1.00 |
| Return on assets | 15.65% | 20.69% |
| Return on equity | 19.67% | 20.38% |

The above performance indicators are calculated as follows:

| Current Ratio | <u>Current Assets</u> Current Liabilities |
|-----------------------|---|
| Debt to Equity Ratio | <u>Interest-bearing debt</u> Total Equity |
| Asset-to-equity Ratio | <u>Total Assets</u> Total Equity |
| Return on Equity | <u>Net Income</u> Average equity during the period |

| Return on Assets | <u>Net Income</u> Average assets during the period |
|--------------------------|--|
| Interest Coverage Ratio | Income Before Interest & Tax Interest Expense |
| Net debt-to-equity ratio | Interest-bearing debt less cash and cash equivalents Total Equity |
| Solvency ratio | <u>Net Income + Depreciation</u> Total Liabilities |

The Company does not foresee any cash flow or liquidity problems over the next twelve months. As of December 31, 2015, total debt of the Company of P6,115.5 million was comprised of short-term bank borrowings of P1,000.0 million and long-term debt of P5,115.5 million. Belle expects income from real estate projects, cash rental receipts from MCE and dividends from subsidiaries to generate cash flow sufficient for its needs. Meanwhile, the Company continues to be in compliance with the terms of all of its debt obligations.

As of December 31, 2015, except for what has been noted in the preceding, there were no material events or uncertainties known to management that had a material impact on past performance, or that would have a material impact on the future operations, in respect of the following:

- Any Known Trends, Events or Uncertainties (Material Impact on Liquidity) Material commitments for capital expenditures that are reasonably expected to have a material impact on the Company's short-term or long-term liquidity;
- (ii) Events that will trigger direct or contingent financial obligation that is material to the company, including any default or acceleration of an obligation.
- (iii) All material off-balance sheet transactions, arrangements, obligations (including contingent obligations), and other relationships of the company with unconsolidated entities or other persons created during the reporting period.
- (iv) Description of any material commitments for capital expenditures, general purpose of such commitments, expected sources of funds for such expenditures:

Under the License granted to PLAI by PAGCOR, the parties designated as Co-Licensees in the Consortium (PLAI, Belle and MCE) were committed to collectively invest a minimum of US\$1.0 billion ("Investment Commitment") in the Project. Under the PAGCOR Guidelines, of the US\$1.0 billion, US\$650.0 million shall be invested upon the opening of the integrated resort and the US\$350.0 million balance shall be invested within a period of three (3) years from the commencement of the integrated resort operations. The Investment Commitment shall be composed of the value of the land (up to a maximum of US\$150 million) and the development costs of the infrastructure and facilities for the Project. The Consortium already exceeded the US\$1.0 billion Investment Commitment upon the soft opening of City of Dreams Manila on December 14, 2014. Consequently, City of Dreams Manila became the first integrated resort in Entertainment City to be awarded a Regular License by PAGCOR, in May 2015.

- (v) Any Known Trends, Events or Uncertainties (Material Impact on Sales)
- (vi) Any Significant Elements of Income or Loss (from continuing operations)

| December 31, 2014 versus December 31 | 1, 2013 Results of Operations (in thousands) |
|--------------------------------------|--|
|--------------------------------------|--|

| | | Years Ended | Decer | nber 31 | Horizontal Analysis | | Vertical Analysis | |
|---|---|------------------|-------|-----------|---------------------|---------------------------------------|-------------------|--------|
| · · · · · · | | 2014 | | 2013 | increase (Dec | rease) | 2014 | 2013 |
| REVENUE | | | | | | | | |
| Interest income on finance lease | P | 1,409,173 | Р | 1,177,570 | 231,603 | 19. 7% | 44.5% | 44.9% |
| Equipment rental and instant scratch ticket sales | | 949,721 | | • | 949,721 | 100.0% | 30.0% | 0.0% |
| Sales of real estate and club shares | | 300,252 | | 175,280 | 124,972 | 71.3% | 9.5% | 6.79 |
| Lease income | | 188,757 | | 157,136 | 31,621 | 20.1% | 6.0% | 6.09 |
| Revenue from property management | | 115,356 | | 105,033 | 10,323 | 9.8% | 3.6% | 4.0% |
| Gaming revenue share | | 38,809 | | - | 38,80 9 | 100.0% | 1.2% | 0.0% |
| Termination income | | - | | 949,608 | (949,608) | -100.0% | 0.0% | 36.29 |
| Others | | 161,724 | | 59,620 | 102,104 | 171.3% | 5.1% | 2.39 |
| TOTAL REVENUES | | 3,163,792 | | 2,624,247 | 539,545 | 20.6% | 100.0% | 100.0% |
| COST OF LOTTERY SERVICES | | (306,021) | | - | 306,021 | 100.0% | -9.7% | 0.0% |
| COST OF REAL ESTATE AND CLUB SHARES SOLD | | (125,856) | | (115,389) | 10,467 | 9.1% | -4.0% | -4.4 |
| COST OF SERVICES OF PROPERTY MANAGEMENT | | (88,052) | | (60,269) | 27,783 | 46.1% | -2.8% | -2.3 |
| COST OF GAMING OPERATIONS | | (7,0 7 5) | | - | 7,075 | 100.0% | -0.2% | 0.0 |
| GENERAL AND ADMINISTRATIVE EXPENSES | | (754,510) | | (642,642) | 111,868 | 17.4% | -23.8% | -24.5 |
| FAIR VALUE CHANGE DUE TO CANCELLATION OF SWAP AGREEMENT | | 1,219,133 | | - | 1,219,133 | 100.0% | 38.5% | 0.0 |
| GAIN ON SIGNIFICANT ACQUISITIONS | | 879,348 | | | 879,348 | 100.0% | 27.8% | 0.0 |
| GAIN (LOSS) ON FINANCE LEASE | | (812,842) | | 2,324,434 | (3,137,276) | -135.0% | -25.7% | 88.6 |
| ACCRETION OF NONTRADE LIABILITY | | (533,348) | | - | 533,348 | 100.0% | -16.9% | 0.0 |
| EQUITY IN NET EARNINGS OF ASSOCIATES | | 117,190 | | 119,940 | (2,750) | -2.3% | 3.7% | 4.6 |
| INTEREST EXPENSE | | (98,723) | | (103,852) | (5, 129) | -4.9% | -3.1% | -4.0 |
| INTEREST INCOME | | 29,979 | | 56,112 | (26,133) | -46.6% | 0.9% | 2.1 |
| NET FOREIGN EXCHANGE LOSS | | (7 ,61 9) | | (86,167) | (78,548) | -91.2% | -0.2% | -3.3 |
| GAIN ON SHARE SWAP | | • | | 772,247 | (772,247) | 100.0% | 0.0% | 29.4 |
| OTHER INCOME (CHARGES) - net | | 14,747 | | 81,052 | (66,305) | -81.8% | 0.5% | 3.1 |
| INCOME BEFORE INCOME TAX | | 2,690,143 | | 4,969,713 | (2,279,570) | -45.9% | 85.0% | 189.4 |
| PROVISION FOR INCOME TAX | | | | | | · · · · · · · · · · · · · · · · · · · | | |
| Current | | 179,943 | | 305,577 | (125,634) | -41.1% | 5.7% | 11.6 |
| Deferred | | (46,474) | | 1,027,952 | (1,074,426) | -104.5% | -1.5% | 39.2 |
| | | 133,469 | | 1,333,529 | (1,200,060) | -90.0% | 4.2% | 50.8 |
| | P | 2,556,674 | p | 3,636,184 | (1,079,510) | -29.7% | 80.8% | 138.6 |

Belle Corporation ("Belle" of the "Company") consolidated net income for 2014 was #2,556.7 million. This is P1,079.5 million (30%) lower than the consolidated net income of P3,636.2 million for the year ended December 31, 2013, due to higher non-operating and non-recurring income during 2013. Net nonrecurring income during 2013 amounted to approximately #3,064.0 million (after related tax provisions), and were comprised of the following: the Termination Income of P949.6 million (pre-tax) received from the Philippine affiliates of Melco Crown Entertainment, Ltd. (collectively, "MCE") in March 2013, upon the commencement of MCE's lease on Belle's property to be used for the City of Dreams Manila integrated resort project; a Gain on Finance Lease of #2,324.4 million (before #697.3 million deferred tax provision) during 2013; and a gain on share swap of the Company's 809 million shares of Highlands Prime, Inc. amounting to #772.2 million. Net non-recurring income during 2014 totaled only about #1,520.2 million (net of related tax provisions), and were comprised of: a P31.4 million (pre-tax) gain on redemption of SMIC retail bonds in April 2014; a ₽1,219.1 million reversal of investment loss reserves by PLC, a Belle subsidiary; a P812.8 million Loss on Finance Lease (before P243.9 million deferred tax benefit); a P879.3 million gain on re-measurement of investment net of non-recurring business acquisition costs at Pacific Online, a subsidiary of Belle. Excluding these non-recurring items, Belle's net income for the year ended December 31, 2014 would have been #1,036.5 million, which is higher by approximately #464.3 million (81%) compared to adjusted net income for the year ended December 31, 2013 of about #572.2 million.

Revenues

Gross revenue of P3,163.8 million in 2014 was higher by P539.5 million (21%), compared to P2,624.2 million in 2013 due to the following: consolidation of Pacific Online revenues starting in June 2014 totaling P1,030.3 million (comprising of equipment lease rentals, instant scratch ticket sales and commission income included in "other revenues"); higher interest income on finance lease accounting amounting to P231.6 million; higher sales of real estate and club shares amounting to P125.0 million; gaming income share from City of Dreams Manila by Premium Leisure Corporation ("PLC") amounting to P38.8 million; and dividend income from SM Prime Holdings, included in "other revenues", amounting to P22.4 million. The increase in gross revenue was offset by the non-recurring Termination Income in 2013, amounting to P349.6 million.

Gross revenue from sales of real estate and club shares for the year ended December 31, 2014 of \neq 300.3 million was higher by \neq 125.0 million (71%), compared to \neq 175.3 million for the year ended December 31, 2013. Gross profit from sales of real estate and club shares for the year ended December 31, 2014 of \neq 174.4 million was higher than gross profit therefrom for the year ended December 31, 2013 of \neq 59.9 million by \neq 114.5 million (191%) due to higher sales of real estate and club shares. There were no new real estate development projects launched by Belle during the year ended December 31, 2014.

Gross revenue from property management services for the year ended December 31, 2014 of P115.4 million was higher by P10.3 million (10%), compared to P105.0 million for the year ended December 31, 2013 due to higher revenue from water services. Gross profit from property management services for the year ended December 31, 2014 of P27.3 million was lower by P17.5 million (39%), compared to P44.8 million for the year ended December 31, 2013, due to higher maintenance, power and water costs.

PLC recognized a share in gaming revenues of City of Dreams Manila in 2014 due to the soft opening of the City of Dreams Manila integrated resorts casino on December 14, 2014. Gross revenue from gaming income of City of Dreams Manila by PLC for the year ended December 31, 2014 of P38.8 million is determined based on Net Wins.

Cost of Lottery Services

Cost of lottery services pertains to direct costs of Pacific Online amounting to P306.0 million for the year ended December 31, 2014, which includes: operating supplies amounting to P45.3 million; software license fees amounting to P81.7 million; consultancy fees amounting to P46.6 million; communication fees amounting to P63.8 million; and depreciation and amortization of lottery equipment amounting to P68.6 million.

Cost of Real Estate and Club Shares Sold

Cost of real estate and clubs shares sold increased by P10.5 million (9%) to P125.9 million for the year ended December 31, 2014 from P115.4 million for the year ended December 31, 2013 due mainly to higher unit sales of real estate and club shares sold during the 2014 period.

Costs of Services of Property Management

Cost of services of property management increased by P27.8 million (46%) to P88.1 million for the year ended December 31, 2014 from P60.3 million due to higher maintenance, power and water costs for the 2014 period.

Costs of Gaming Operations

Cost of gaming operations refers to the service fee paid to consultants by PLC, in respect of its gaming operations.

General and Administrative Expenses

General and administrative expenses increased by £111.9 million (17%), from £642.6 million for the year ended December 31, 2013 to £754.5 million for the year ended December 31, 2014. The increase in general and administrative expenses during 2014 was due to the following: (i) £338.6 million general and administrative expenses by Pacific Online, as a result of consolidation and (ii) £40.0 million in documentary stamp taxes (DST) pertaining to the £4.0 billion estimated liability to AB Leisure Global, Inc. ("ABLGI"), presented as Non-trade Liability Account in Belle's consolidated statement of financial position.

Fair Value Change due to Cancellation of Swap Agreement

PLC, the Company's 78.7%-owned subsidiary, recorded a ₽1,219.1 million net reversal of a provision for impairment of its investment in Legend International Resorts (HK) Limited ("LIR") following the cancellation of 1 billion of its common shares formerly held by Metroplex Berhad, thereby fulfilling the agreement entered into by and among itself, Belle, Metroplex Berhad and LIR in rescinding the Swap Agreement in August 2001 (the "LIR Unwinding").

Gain on Significant Acquisitions - net

This mainly pertains to the gain on revaluation of Belle's consolidated investment in Pacific Online based on a share price of P18.6 per share as of June 5, 2014 (which is determined to be the date of acquisition), compared to the carrying amount of Belle's investment in Pacific Online based on equity method of accounting immediately before the acquisition.

Gain (Loss) on Finance Lease

As a result of adjustments made to the Finance Lease Receivable due to modification in cash flows for Phase 1 of the City of Dreams Manila, Belle recognized a Loss amounting to P812.8 million in 2014. In 2013, the lease agreement with MCE for Phase 1 was accounted for as a finance lease, in accordance with Philippine Accounting Standards 17 (PAS 17). Belle thus recognized a finance lease receivable measured at the present value of the minimum lease payments, and derecognized the cost of the related building. The excess of the present value of minimum lease payments over the cost of the building amounting to P2,324.4 million was recognized as a one-time "Day 1 Gain" in 2013. Under PAS 17, although the lease contract between Belle and MCE is structured as an operating lease, the building lease is treated as a theoretical sale under a capital lease arrangement, notwithstanding the fact that Belle is not relinquishing ownership of any and all property being leased to MCE.

Equity in Net Earnings of Associates

The Company's equitized net earnings from associated companies decreased by P2.8 million (2%), to P117.2 million for 2014 from P119.9 million during 2013, due to the consolidation of Pacific Online in 2014. Pacific Online, of which Belle and PLC own a combined 51.9% of common shares outstanding, brought a net income of P241.8 million for 2014, compared to equitized earnings of P113.1 million out of Pacific Online's net income of P323.7 million in the 2013. Belle's total ownership in Pacific Online was increased to 50.1% (from 35% as of December 31, 2013) after a series of share purchases in the secondary market at the Philippine Stock Exchange during the first half of 2014. Woodland Development

Corporation ("WDC"), Belle's 47%-owned associate, brought equitized earnings of #1.3 million out of WDC's net income of #2.7 million for the year ended December 31, 2014.

Financial Income and Expenses

Interest expense decreased by P5.1 million (5%), to P98.7 million for 2014, from P103.9 million for 2013. Interest income decreased by #26.1 million, to #30.0 million in 2014 from #56.1 million in 2013, mainly due to decreases in average invested cash levels.

Net Foreign Exchange Loss

The foreign exchange translation loss of \$7.6 million for 2014 (based on a foreign exchange rate of E44.72:US\$1.00 as of December 31, 2014 vs. foreign exchange rate of E44.40:US\$1.00 as of December 31, 2013) decreased by #78.5 million from # 86.2 million for 2013 period (based on a foreign exchange rate of P44.40:US\$1.00 as of December 31, 2013 vs. P44.05:US\$1.00 as of December 31, 2012). The decrease was mainly due to the settlement of the Company's US\$22 million in foreign currency denominated Floating Rate Notes (the "FRNs") in May 2014, based on a foreign exchange rate upon settlement of P44.40:US\$1.00. In 2013, the Company, recorded a foreign exchange loss of P12.5 million from an Escrow Deposit of US\$57.5 million that was being maintained for the PAGCOR License, upon termination thereof in May 2013 (as MCE put up its own Escrow Deposit to replace it) and recognized additional foreign exchange translation losses of #73.7 million from its FRNs.

Provisions for Income Taxes

Provisions for taxes decreased by P1,200.1 million (90%), to P133.5 million for 2014 from P1,133.5 million for the year ended December 31, 2013, mainly due to the following: (i) deferred tax asset recognized on NOLCO and excess MCIT as of December 31, 2014 totaling P188.8 million; (ii) deferred tax asset recognized on the Loss on finance lease 2014 amounting to #243.9 million; and (iii) #697.3 million deferred tax liability on the #2,234.4 million Day 1 gain on finance lease 2013.

December 31, 2014 versus December 31, 2013 Statement of Financial Position (in thousands)

| | Decen | nber | Horizontal A | nalysis | Vertical A | nalysis |
|--|---------------------|---|---------------------|------------------------|---------------|---------------|
| | 2014 | 2013 | Inc (Dec) | % | 2014 | 2013 |
| ASSETS | | | | , , | | |
| Current Assets | | | | | | |
| Cash and cash equivalents P | 6,326,509 | P 1,170,396 | 5,156,113 | 440.5% | 15.3% | 3.7% |
| cash and cash equivolence | 262,815 | | 262,815 | 100.0% | 0.6% | 0.0% |
| Investments held for trading | 1,474,911 | 1,222,374 | 252,537 | 20.7% | 3.6% | 3.9% |
| Receivables | 1,474,311 | 1,222,074 | | Lutito | | |
| Current portion of: | 722,745 | 942,911 | (220,166) | -23.3% | 1.7% | 3.0% |
| Finance lease receivable | 122,145 | | (176,723) | -100.0% | 0.0% | 0.6% |
| Advances to associates - net | - | 176,723 | | | 2.3% | 2.1% |
| Real estate for sale | 935,530 | 654,967 | 280,563 | 42.8% | | |
| Club shares | 2,700,551 | 2,810,221 | (109,670) | -3.9% | 6.5% | 8.9% |
| Other current assets | 2,193,830 | <u>679,316</u> 7,656,908 | 1,514,514 | 222.9% 90.9% | 5.3% 35.3% | 2.2% 24.3% |
| | | ,,,,,,,,,,,,,,,,,,,,,,,,,,,,,,,,,,,,,,, | | | | |
| Noncurrent Assets Land held for future development | 3,018,515 | 2,937,309 | 81,206 | 2.8% | 7.3% | 9.3% |
| Finance lease receivable - net of current portion | 8,866,747 | 8,809,301 | 57,446 | 0.7% | 21.4% | 27.9% |
| | 93,909 | 801,293 | (707,384) | -88.3% | 0.2% | 2.5% |
| Investments in and advances to associates - net | • | | 113,586 | 6.4% | 4.6% | 5.6% |
| Available-for-sale financial assets | 1,887,379 | 1,773,793 | | 49.8% | 10.7% | 9.4% |
| Investment properties | 4,432,277 | 2,958,707 | 1,473,570 | | | |
| Property and equipment | 576,817 | 176,014 | 400,803 | 227.7% | 1.4% | 0.6% |
| Intangible asset | 5,249,552 | 5,261,186 | (11,634) | -0.2% | 12.7% | 16.7% |
| Goodwill | 1,828,578 | - | 1,828,578 | 100.0% | 4.4% | 0.0% |
| Pension asset | 1,103 | 12,515 | (11,412) | -91.2% | 0.0% | 0.0% |
| Deferred tax asset | 41,234 | - | 41,234 | 100.0% | 0.1% | 0.0% |
| Held-to-maturity investments | - | 750,000 | (750,000) | -100.0% | 0.0% | 2.4% |
| Other noncurrent assets | 778,084 | 416,822 | 361,262 | 86.7% | 1.9% | 1.3% |
| | 26,774,195 | 23,896,940 | 2,877,255 | 12.0% | 64.7% | 75.7% |
| P | 41,391,086 | P 31,553,848 | 9,837,238 | 31.2% | 100.0% | 100.0% |
| | | | | | | |
| LIABILITIES AND EQUITY Current Liabilities | | | | | | |
| Trade and other current liabilities P | 2,930,340 | P 2,469,852 | 460,488 | 18.6% | 4.7% | 7.8% |
| Loans payable | 3,000,017 | 200,466 | 2,799,551 | 1396.5% | 28.5% | 0.6% |
| Assignment of receivables with recourse | 28,026 | 89,549 | (61,523) | -68.7% | -0.6% | 0.3% |
| Current portion of: | 20,020 | 05,515 | (01,520) | 001170 | 0.0% | 0.0% |
| Estimated liability on construction costs | 1,035,028 | | 1,035,028 | #DIV/01 | 10.5% | 0.0% |
| | 274,562 | | 274,562 | 100.0% | 2.8% | 0.0% |
| Nontrade liability | 16,356 | | 16,356 | 100.0% | 0.2% | 0.0% |
| Obligations under finance lease | | | 928 | 100.0% | 0.0% | 0.0% |
| Installment payable | 928 | | | | | |
| Long-term debt | 12,500 | 1,034,210 | (1,021,710) | -98.8% | -10.4% | 3.3% |
| income tax payable | 56,546 7,354,303 | 3,794,077 | 56,546 3,560,226 | <u>100.0%</u> 93.8% | 0.6% | 0.0% |
| | 7,334,303 | 3,734,077 | 3,300,220 | 33.876 | 30.278 | 12.07 |
| Noncurrent Liabilities | | | | | | |
| Noncurrent portion of: | | | | | | |
| Estimated liability on construction costs | - | 2,247,567 | (2,247,567) | -100.0% | -22.8% | 0.0% |
| Nontrade liability | 3,966,694 | 4,000,000 | (33,306) | -0.8% | -0.3% | |
| Obligations under finance lease | 76,494 | - | 76,494 | 100.0% | 0.8% | 0.0% |
| instaliment payable | 198 | | 198 | 100.0% | 0.0% | 0.0% |
| Long-term debt | 1,737,500 | 468,590 | 1,268,910 | 100.0% | 12.9% | 1.5% |
| Deferred tax liabilities | 806,229 | 836,530 | (30,301) | -3.6% | -0.3% | 2.7% |
| Pension liability | 18,787 | - | 18,787 | 100.0% | 0.2% | 0.0% |
| | 6,605,902 | 7,552,687 | (946,785) | -12.5% | -9.6% | 23.9% |
| | 13,960,205 | 11,346,764 | 2,613,441 | 23.0% | 26.6% | 36.0% |
| Equity | | | | | | |
| Arttributable to equity holders of parent: | | | | | | |
| Preferred stock | - | 1,000,000 | (1,000,000) | -100.0% | -10.2% | 3.2% |
| Common stock | 10,559,383 | 10,559,383 | - | 0.0% | 0.0% | 33.5% |
| Additional paid-in capital | 5,503,731 | 5,503,731 | - | 0.0% | 0.0% | 17.4% |
| Equity share in cost of Parent Company shares held by associa | (2,501) | (2,501) | - | 0.0% | 0.0% | 0.0% |
| Cost of Parent Company common and preferred shares held t | (1,604,824) | (2,257,631) | 652,807 | -28,9% | 6.6% | -7.2% |
| Unrealized gain (loss) on available-for-sale financial assets - ne | 87,046 | (190,785) | 277,831 | -145.6% | 2.8% | -0.6% |
| Other reserves | 3,272,665 | 21,386 | 3,251,279 | | 33.1% | 0.1% |
| Excess of net asset value of an investment over cost | | | 3,231,2/9 | | | |
| Retained Earnings | 252,040 | 252,040 | 1 006 412 | 0.0% | 0.0% | 0.8% |
| | 6,530,078 | 4,533,666 | 1,996,412 | 44.0% | 20.3% | |
| Total equity attributable to equity holders of the Parent | 24,597,618 | 19,419,289 | 5,178,329 | 26.7% | 52.6% | |
| Non-controlling interests | 2,833,263 | 787,795 | 2,045,468 | 259.6% | 20.8% | 2.5% |
| Total Equity | 27,430,881 | 20,207,084 | 7,223,797 | 35.7% | 73.4% | 64.0% |
| P | 41,391,086 | P 31,553,848 | 9,837,238 | 31.2% | 100.0% | |

ASSETS

Total assets of the Company increased by P9,837.2 million (31%), to P41,391.1 million as of December 31, 2014, from P31,553.8 million as of December 31, 2013.

Cash and Cash Equivalents

Cash and cash equivalents increased by P5,156.1 million (441%), to P6,326.5 million as of December 31, 2014, from P1,170.4 million as of December 31, 2013, due to the following: (i) borrowings amounting to P7,050.0 million; (ii) proceeds from disposal of SMIC retail bonds amounting to P781.4 million; (iii) rental receipts from MCE of P882.7 million; (iv) consolidation of Pacific Online's cash and cash equivalents amounting to P463.3 million (v) proceeds from sale of PLC shares amounting to P5,534.5 million; (vi) proceeds from sale of PLC shares amounting to P5,534.5 million; (vi) proceeds from sale of real estate and club shares and revenue from property management services totaling P770.0M; and (vii) interest and dividends received amounting to P154.9 million. These were offset by: (i) construction costs amounting to P4,073.0 million; (ii) payment of capital gains taxes amounting to P1,103.7 million on transfers of assets between Belle and PLC; (iii) settlement of FRNs amounting to P974.7 million upon maturity in May 2014; (iv) loan repayments amounting to P3,038.8 million; (v) Belle's cash dividends amounting to P205.8 million paid in July 2014.

Receivables net

Receivables increased by P252.5 million (21%), to P1,474.9 million as of December 31, 2014 from P1,222.3 million as of December 31, 2013. The increase was mainly due to higher receivables from MCE arising from construction costs for the interiors of City of Dreams Manila advanced by Belle and consolidation of Pacific Online's receivables effective June 5, 2014.

Finance Lease Receivables

Due to the requirements under Philippine Accounting Standards Rule 17 ("PAS 17"), management has accounted for its lease agreement with MCE for the City of Dreams Manila building as a finance lease, even though there is neither a requirement nor any intention to transfer title therefor to MCE. The Company thus recorded a finance lease receivable equivalent to the fair value of the leased property, amounting to P9,375.0 million (fair valuation was determined by discounting minimum lease payments at the inception date of the lease agreement).

Real Estate for Sale and Club Shares

Real estate for sale increased by P280.6 million (42.8%), to P935.5 million as of December 31, 2014 from P655.0 million as of December 31, 2013 due to construction of projects in Tagaytay Highlands. Club shares held by the Company, valued at historical cost, decreased by P109.7 million (4%), to P2,700.6 million as of December 31, 2014 from P2,810.2 million as of December 31, 2013.

Land Held for Future Development

Land held for future development increased by P81.2 million from P2,937.3 million to P3,018.5 million due to acquisition of additional raw lands in 2014.

Investments in and Advances to Associates

Investments and advances decreased by #884.1 million (90%), to #93.9 million in as of December 31, 2014, from #978.0 million in December 2013. The decrease was mainly due to the consolidation of Pacific Online upon attainment of consolidated ownership of 50.7% in June 2014, whereas Pacific Online was previously accounted for as an associated company.

Investment in Held for Trading

This pertains to investments held by Pacific Online in companies that are not subsidiaries or associates of Belle, comprised of listed shares of stock in Leisure and Resorts World Corporation, Vantage Equities, Inc., APC Group, Inc., DFNN, Inc., ISM Communications Corp. and Philippine Long Distance Telephone Company.

Available-for-sale Investments

Available-for-sale investments increased by P113.6 million (6%), to P1,887.4 million in December 2014 from P1,773.8 million in December 2013, due mainly to increases in fair value of such available-for-sale investments. These investments consists of listed shares in SM Prime Holdings, Inc. and SM Investments Corporation.

Investment Properties

Investment properties increased by P1,473.6 million (50%), from P2,958.7 million as of December 31, 2013 to P4,432.3 million as of December 31, 2014, mainly due to construction costs incurred in 2014 for Phase 2 of City of Dreams Manila.

Intangible Asset

This pertains to the cost of PAGCOR License to operate integrated resorts that was granted by PAGCOR to PLAI. The decrease from last year's balance of P11.6 million pertains to the amortization of the intangible asset on the License which started on December 14, 2014, the effectivity of the Notice to Commence Casino Operations granted by PAGCOR.

Goodwill

The Company recognized goodwill amounting to #1,828.6 million, as a result of consolidating Pacific Online starting June 5, 2014 and acquisition of Falcon Resources Inc. by Total Gaming Technologies Inc., a subsidiary of Pacific Online, on December 11, 2014.

Other Assets

Other assets increased by £559.0 million (51%), to £1,655.1 million as of December 31, 2014 from £1,096.1 million as of December 31, 2013, mainly due to the increase in input VAT amounting to £410.0 million and consolidation of other assets held by Pacific Online amounting to £134.3 million.

LIABILITIES

Total liabilities increased by P2,613.4 million (23%), to P13,960.2 million as of December 31, 2014, from P11,346.8 million as of December 31, 2013, mainly due to increase in loans payable, net of decreases in long-term debt and estimated liability on construction costs.

Loans Payable and Long-Term Debt

Total debt, amounting to P4,750.0 million as of December 31, 2014, pertains to Peso loans from various local financial institutions, with average interest at 3.8% per annum. The Company repaid its US\$22 million in Floating Rate Notes (FRNs) upon maturity in May 2014, and prepaid Peso long-term debt incurred for the City of Dreams Manila integrated resort project of P502.3 million. Total debt increased by P3,046.7 million (179%), from P1,703.3 million as of December 31, 2013 to P6,350.0 million as of December 31, 2014, due mainly to loan availments totaling P7,050.0 million in 2014.

Accounts Payable and Other Liabilities

Accounts payable and other liabilities increased by P460.5 million (19%), to P2,930.3 million in December 2014 compared to P2,469.9 million in December 2013 due mainly to the increases in trade payables. Comprising accounts payable and other liabilities are principally trade payables of P1,955.8 million, non-trade payables of P509.6 million, accrued expenses of P369.4 million, advances from related parties of P75.3 million and customers' deposits of P22.4 million.

Estimated Liability for Construction

The Company recorded an estimated liability for construction costs for City of Dreams Manila in March 2013 amounting to P2,247.6 million, as a result of accounting for its lease agreement with MCE pertaining to the City of Dreams Manila building as a finance lease, as required under PAS 17. The estimated liability decreased by P1,212.5 (54%), to P1,035.0 million in December 31, 2014 due mainly to payments made to contractors.

Obligations under Finance Lease

This pertains to Pacific Online's lottery equipment under finance lease accounting.

Non-trade Liability

On May 20, 2013, Belle, PLAI, BGRHC, ABLGI and LRWC entered into a Memorandum of Agreement, whereby Belle and PLAI have agreed to grant ABLGI the right to the settlement of amounts equivalent to 30% of the net lease income of the City of Dreams Manila located at Aseana Business Park in Paranaque City (the "Project") in consideration of the waiver of ABLGI's rights as casino operator, the termination ABLGI agreements and the grant of advances of #4,000.0 million (ABLGI advance) as funding for the construction of the casino integrated resort building. The carrying value of nontrade liability amounted to ₽4,000.0 million as at December 31, 2013.

In December 2014, the implementing agreement has been executed with effectivity of terms and conditions retrospective January 1, 2014. The P4,000.0 million ABLGI Advance was determined as the fair value of ABLGI's 30% share in the net lease income of the Project. Such liability shall be accreted over the lease term using implicit interest rate of 13.13% per annum. The carrying value of nontrade liability amounted to P4,241.3 million as at December 31, 2014.

EQUITY

The Company's shareholder's equity as of December 31, 2014 of P27,430.9 million was higher by ₽7,223.8 million (36%), compared to the level as of December 31, 2013 of ₽20,207.1 million. The increase resulted from increases in Other Reserves, Non-controlling Interests and Retained Earnings (see following discussions).

Preferred Stock and Cost of Parent Company Shares held By Subsidiaries

In July 2014 Belle redeemed through cash payment and cancelled its preferred shares held by PLC. Consequently, the cancellation of the preferred shares also decreased the cost of parent company shares held by subsidiaries by P1 billion. The decrease in cost of parent company shares held by subsidiaries was offset by the Belle common shares held by Pacific Online amounting to P347.2 million. Pacific Online was consolidated by the Group in June 2014 when the Group increased its ownership from 34.9% to 51.9% of common shares outstanding.

Other Reserves

In September 2014, Belle and its subsidiaries sold 3,173.7 million PLC shares (constituting approximately 12% interest in PLC) to stockholders comprising minority interests in PLC, with total net proceeds of ₽5,123.5 million. The excess of the proceeds from the sale over the equivalent carrying amount of the 12% interest in PLC was recognized as an increase in other reserves. Belle's ownership in PLC stood at about 79% as at December 31, 2014. Transaction costs amounting to P1,084.3 on transfers of assets between Belle and PLC was recognized as a decrease in other reserves.

Non-controlling Interest

Non-controlling interests increased by #2,045.5 million, from #787.8 million as of December 31, 2013 to ₽2,833.3 million as of December 31, 2014, mainly due to the following: (a) acquisition of additional noncontrolling interest in Pacific Online amounting to P665.9 million; (b) settlement of subscription receivables amounting to P1,165.6 million (c) net profit attributable to non-controlling interest amounting to P354.4 million and (d) sale of interest in PLC without loss of control in a secondary offering amounting to P1,704.1 million.

Retained Earnings

For the year ended December 31, 2014, the Company recorded consolidated net income attributable to equity holders of the parent amounting to P2,202.3 million that augmented retained earnings. Transactions reducing retained earnings were its payment of cash dividends amounting to #205.8 million in July 2014. The Company thus had consolidated retained earnings of #5,568.1 million as of December 31, 2014, compared to consolidated retained earnings of P4,533.7 million as of December 31, 2013.

| | 31 Dec 2014 | 31 Dec 2013 |
|------------------------------|--------------|--------------|
| Asset to equity ratio | 1.51: 1.00 | 1.56 : 1.00 |
| Current or Liquidity ratio | 1.99: 1.00 | 1.71 : 1.00 |
| Debt-to-equity ratio | 0.17: 1.00 | 0.29 : 1.00 |
| Interest rate coverage ratio | (0.06): 1.00 | 0.19 : 1.00 |
| Return on assets | 13.68:1.00 | 17.39 : 1.00 |
| Return on equity | 7.0% | 2.3% |

Below are the comparative key performance indicators of the Company and its subsidiaries:

Below are the comparative key performance indicators of the material partly-owned subsidiaries of Belle:

Premium Leisure Corp

| | 31 Dec 2014 | 31 Dec 2013 |
|------------------------------|----------------|----------------|
| Asset to equity ratio | 1.01:1.00 | 1.13:1.00 |
| Current or Liquidity ratio | 32.76 : 1.00 | 1.74 : 1.00 |
| Debt-to-equity ratio | Not Applicable | Not Applicable |
| Interest rate coverage ratio | Not Applicable | Not Applicable |
| Return on assets | 14.93% | (0.43%) |
| Return on equity | 15.20% | (0.47%) |

Pacific Online

| | 31 Dec 2014 | 31 Dec 2013 |
|------------------------------|--------------|--------------|
| Asset to equity ratio | 1.31 : 1.00 | 1.43 : 1.00 |
| Current or Liquidity ratio | 3.86 : 1.00 | 2.58 : 1.00 |
| Debt-to-equity ratio | 0.31 : 1.00 | 0.43 : 1.00 |
| Solvency ratio | 0.94 : 1.00 | 0.73 : 1.00 |
| Interest rate coverage ratio | 57.60 : 1.00 | 56.77 : 1.00 |
| Return on assets | 20.69% | 23.30% |
| Return on equity | 20.38% | 22.48% |

The above performance indicators are calculated as follows:

| Current Ratio | <u>Current Assets</u> Current Liabilities |
|--------------------------|---|
| Debt to Equity Ratio | Interest-bearing debt Total Equity |
| Asset-to-equity Ratio | <u>Total Assets</u> Total Equity |
| Return on Equity | <u>Net Income</u> Average equity during the period |
| Return on Assets | <u>Net Income</u> Average assets during the period |
| Interest Coverage Ratio | Income Before Interest & Tax Interest Expense |
| Net debt-to-equity ratio | Interest-bearing debt less cash and cash equivalents and HTM investments Total Equity |
| Solvency ratio | <u>Net Income + Depreciation</u> Total Liabilities |

The Company does not foresee any cash flow or liquidity problems over the next twelve months. As at December 31, 2014, total loans of the Company of £4,750.0 million were comprised short-term bank borrowings of £3,000.0 million and long-term debt of £1,750.0 million. Belle has a number of revenue-generating projects, rental income and expected dividends from subsidiaries from which to receive cash flow. Meanwhile, the Company continues to be in compliance with the terms of all of its debt obligations.

As at December 31, 2014, except for what has been noted in the preceding, there were no material events or uncertainties known to management that had a material impact on past performance, or that would have a material impact on the future operations, in respect of the following:

- Any Known Trends, Events or Uncertainties (Material Impact on Liquidity) Material commitments for capital expenditures that are reasonably expected to have a material impact on the Company's shortterm or long-term liquidity;
- Events that will trigger direct or contingent financial obligation that is material to the company, including any default or acceleration of an obligation.
- All material off-balance sheet transactions, arrangements, obligations (including contingent obligations), and other relationships of the company with unconsolidated entities or other persons created during the reporting period.
- Description of any material commitments for capital expenditures, general purpose of such commitments, expected sources of funds for such expenditures:

Under the License granted to PLAI by PAGCOR, the parties in Consortium (PLAI, Belle and MCE) are committed to invest a minimum of US \$1 billion ("Investment Commitment") into the Project. Under the PAGCOR Guidelines, of the US\$1.0 billion, US\$650.0 million shall be invested upon the opening of the integrated resort and the other US\$350.0 million shall be invested within a period of three (3) years from the commencement of the integrated resort operations. The Investment Commitment shall be composed of the value of the land (a maxium of up to US\$150 million) and the development costs of the infrastructures and facilities within the Project. The Consortium already exceeded the Investment Commitment upon the soft opening of City of Dreams Manila on December 14, 2014.

- Any Known Trends, Events or Uncertainties (Material Impact on Sales)
- Any Significant Elements of Income or Loss (from continuing operations)

| | Years Ended December 31 | | Horizontal Analysis | | Vertical Analysis | | | |
|---|-------------------------|----------------|---------------------|---------------------------------------|-------------------|----------------|--------|----------------|
| | | 2013 | | 2012 | Increase (De | crease) | 2013 | 2012 |
| REVENUE | | | | | | | | |
| Interest income on finance lease accounting | Ρ | 1,177,570 | Ρ | - | 1,177,570 | 100.0% | 44.9% | 0.0% |
| Termination fee income | | 949,608 | | • | 949,608 | 100.0% | 36.2% | 0.0 |
| Sales of real estate and club shares | | 175,280 | | 323,563 | (148,283) | -45.8% | 6.7% | 65.4 |
| Lease income | | 157,136 | | 18,427 | 138,709 | 752.7% | 6.0% | 3.7 |
| Revenue from property management | | 105,033 | | 9 5,272 | 9,761 | 10.2% | 4.0% | 19.3 |
| Others | | 59,620 | | 57,171 | 2,449 | 4.3% | 2.3% | 11.65 |
| | | 2,624,247 | | 494,433 | 2,129,814 | 430.8% | 100.0% | 100.0 |
| | | | | | - | | | |
| COST OF REAL ESTATE AND CLUB SHARES SOLD | | (115,389) | | (117,152) | (1,763) | -1.5% | -4.4% | -23.7 |
| COST OF SERVICES OF PROPERTY MANAGEMENT | | (60,269) | | (72,943) | (12,674) | -1 7.4% | -2.3% | -14.8 |
| GENERAL AND ADMINISTRATIVE EXPENSES | | (642,642) | | (275,450) | 367,192 | 133.3% | -24.5% | -55.7 |
| DAY 1 GAIN ON FINANCE LEASE ACCOUNTING | | 2,324,434 | | - | 2,324,434 | 100.0% | 88.6% | 0.0 |
| GAIN ON SHARE SWAP | | 772,247 | | - | 772,247 | 100.0% | 29.4% | 0.0 |
| EQUITY IN NET EARNINGS OF ASSOCIATES | | 119,940 | | 288,730 | (168,790) | -58.5% | 4.6% | 58.4 |
| INTEREST EXPENSE | | (103,852) | | (128,151) | (24,299) | -19.0% | -4.0% | -25.9 |
| NET FOREIGN EXCHANGE LOSS | | (86,167) | | (36,718) | (49,449) | 134.7% | -3.3% | -7.4 |
| INTEREST INCOME | | 5 6,112 | | 116,453 | (60,341) | -51.8% | 2.1% | 23.6 |
| GAIN ON LIQUIDATING DIVIDEND | | - | | 539,671 | (539,671) | -100.0% | 0.0% | 1 09 .1 |
| OTHER CHARGES - net | | 81,052 | | (95,064) | (176,116) | -185.3% | 3.1% | -19.2 |
| INCOME BEFORE INCOME TAX | | 4,969,713 | | 713,809 | 4,255,904 | 596.2% | 189.4% | 144.4 |
| PROVISION FOR (BENEFIT FROM) INCOME TAX | | | | · · · · · · · · · · · · · · · · · · · | | | | |
| Current | | 305,577 | | 79,1 54 | 226,423 | 286.1% | 11.6% | 16.0 |
| Deferred | | 1,027,952 | | 78,992 | 948,960 | 1201.3% | 39.2% | 16.0 |
| | | 1,333,529 | | 158,146 | 1,175,383 | 743.2% | 50.8% | 32.0 |
| NET INCOME | P | 3,636,184 | Р | 555,663 | 3,080,521 | 554.4% | 138.6% | 112.4 |

December 31, 2013 versus December 31, 2012 Results of Operations (in thousands)

Belle Corporation ("Belle" or "the Company") realized consolidated net income of P3,636.2 million for the year ended December 31, 2013. The Company's 2013 net income was P3,080.5 million (554%) higher than consolidated net income of P555.7 million for the year ended December 31, 2012. This was achieved due to significantly higher revenues, a Day 1 Gain on Finance Lease Accounting ("Day 1 Gain") of P2,324.4 million and a gain on the swap of the Company's 809 million shares of Highlands Prime, Inc. for 109 million shares of SM Prime Holdings, Inc. amounting to P772.2 million (the "Swap Gain") during 2013.

Revenues

Gross revenue of P2,624.2 million was higher by P2,129.8 million (431%), compared to P494.4 million in 2012, due to the receipt of revenues arising from the lease and operating agreements with Philippine Subsidiaries of Melco Crown Entertainment, Ltd. (collectively "MCE") totaling P2,284.3 million, comprised of a termination fee of P949.6 million received from MCE in March 2013, the termination fee represents the various costs MCE agreed to absorb as one the conditions of the Company in including MCE as colicensees of the City of Dreams Manila integrated resort complex, P157.1 million in current lease income on 6.2 hectares of leased land and P1,177.6 million in interest income on finance lease accounting for approximately 17 hectares of building space, which total an increase of P2,265.9 million compared to total lease income of P18.4 million in 2012.

The lease agreement with Melco for casino building phase 1 has been accounted for under finance lease, in accordance with Philippine Accounting Standards 17 (PAS 17). Under the finance lease, Belle recognized finance lease receivable measured at present value of the minimum lease payments, and

derecognized the cost of the related asset. The excess of the present value of minimum lease payments over cost of the asset amounting to P2,324.4 million was recognized as one-time "Day 1 Gain on finance lease". Under PAS 17, the building lease is treated as a theoretical sale under a capital lease arrangement, notwithstanding the fact that Belle is not relinquishing ownership of any and all property being leased to MCE. The Company has been devoting significant resources to development activities connected with its integrated resort project located in Aseana Business Park in Parafiaque City, which will be named "City of Dreams Manila" and is targeted for its Grand Opening within 2014. City of Dreams Manila, which carries the brand name of MCE's flagship resort in Macau's Cotai Strip, will be operated by MCE through an operating agreement with Belle and its wholly-owned subsidiary, PremiumLeisure and Amusement, Inc. ("PLAI").

Gross revenue from sales of real estate and club shares for 2013 of ₱175.3 million was lower by ₱148.3 million (46%), compared to ₱323.6 million in 2012. Gross profit from sales of real estate and club shares for 2013 of ₱59.9 million was also lower than gross profit therefrom during 2012 of ₱206.4 million by ₱146.5 million (71%), due to lower sales of real estate and club shares. There were no new real estate projects launched by the Company in 2013 and 2012.

Cost of Real Estate and Club Shares Sold

Cost of real estate and clubs shares sold decreased by ₽1.8 million (2%) to ₽115.4 million in 2013 from ₽117.2 million in 2012 due mainly to lower unit sales of real estate and club shares sold in 2013.

Cost of Services of Property Management

Cost of services of property management decreased by ₽12.6 million (17.4%) to ₽60.3 million in 2013 from ₽72.9 million in 2012 due to lower maintenance and water costs in 2013.

General and Administrative Expenses

General and administrative expenses increased by P367.2 million (133%), from P275.5 million in 2012 to P642.6 million in 2013. The substantial increase in general and administrative expenses was due to the following: (i) expenses directly related to PLAI; (ii) higher depreciation expense of P50.9 million in 2013 compared to P30.9 million in 2012; (ii) higher administrative expenses of P182.4 million in 2013 compared to P109.4 million in 2012, mainly due to higher office rentals and professional fees; and (iii) Payment to AB Leisure Global, Inc. in consideration for the waiver of rights under its previous agreements with the Company, amounting to P283.5 million. These increases were partially offset by lower selling expenses of P23.9 million in 2013, compared to P37.0 million in 2012.

Financial Income and Expenses

Interest expense decreased by P24.5 million (19%), to P103.9 million in 2013, from P128.2 million in 2012. The decrease was caused in large part by lower borrowings during 2013, compared to 2012. The Company also capitalized borrowing costs amounting to P111.0 million in 2013 and P247.0 million in 2012, on borrowings incurred for construction of City of Dreams Manila.

Interest income decreased by P60.4 million (52%), from P116.5 million in 2012 to P56.1 million in 2013 due to lower interest rates and the termination of the Company's US\$57.5 million Escrow Deposit (maintained for its PAGCOR license) in May 2013, as MCE put up its own Escrow Deposit to replace it.

Equity in Net Earnings of Associates

The Company's equitized net earnings from associated companies decreased by P168.8 million (59%) to P119.9 million in 2013, from P288.7 million in 2012. Pacific Online Systems Corporation ("POSC"), owned 35% by Belle during 2013, brought equitized earnings of P113.1 million out of net income of P323.7 million in 2013, compared to equitized earnings of P142.1 million out of net income of P406.8 million in 2012. POSC leases on-line equipment to the Philippine Charity Sweepstakes Office for their lottery operations.

located mostly in Visayas and Mindanao. Woodland Development Corporation ("WDC"), Belle's 47%owned associate, brought equitized earnings of #3.8 million out of net income of #8.0 million in the 2013 period, compared to equitized earnings of #135.0 million out of net income of P287.3 million in the 2012 period. The significant decrease in net income of WDC during 2013 was due to a one-time gain on sale of land to SM Development Corporation recognized in 2012.

Gain on Liquidating Dividend

In November 2012, the Company received its assigned land valued at #1,054.2 million, with 42,166 square meters in area, as a liquidating dividend from Belle Bay City Corporation ("BBCC"). The receipt of the land from BBCC as liquidating dividend resulted in the cancelation of Belle's investments in BBBC and recognition of a gain on liquidating dividend of #539.7 million.

Net Foreign Exchange Loss

The Company posted total foreign exchange translation losses of #86.2 million in 2013, arising from its US\$22 million in foreign currency denominated Floating Rate Notes (the "FRNs") due in 2014 and its US\$50.0 million escrow deposit maintained as required under its PAGCOR license (the "Escrow Deposit") until May 2013 (when MCE put up its own Escrow Deposit to replace it). Comparatively, its net foreign exchange translation losses in 2012 amounted to #36.7 million.

The Company recorded a foreign exchange translation loss from its FRNs of P73.7 million in 2013 (based on a foreign exchange rate of P44.40:US\$1.00 as of December 31, 2013 vs. P41.05:US\$1.00 as of December 31, 2012) compared to a foreign exchange translation gain of P61.4 million in 2012 (based on a foreign exchange rate of P41.05:US\$1.00 as of December 31, 2012 vs. P43.84:US\$1 as of December 31, 2011).

During 2013, the Company recorded a foreign exchange loss of P12.5 million from its Escrow Deposit, upon termination thereof in May 2013, based on a foreign exchange rate upon termination of P 40.85:US\$1.00 vs. the foreign exchange rate of P41.05:US\$1.00 as of December 31, 2013. In 2012, the Company recorded a foreign exchange translation loss on the Escrow Deposit of P98.1 million, based on the foreign exchange rate as of December 31, 2012 of P41.05:US\$1.00 vs. the actual conversion rate of P43.02:US\$1.00 in June 2012.

Provision for Income Tax

Provision for income tax increased by P1,175.4 million (743%), to P1,333.5 million in 2013 from P158.1 million in 2012, due to the higher taxable income and a P697.3 million deferred tax liability recognized on the P2,324.4 million Day 1 Gain in 2013.

Net Income

As a result of the foregoing, Belle Corporation realized consolidated net income of #3,636.2 million for 2013. This is #3,080.5 million (554%) higher than the consolidated net income of #555.7 million for 2012 and comprises a record level. Moreover, the Company's consistent profitability has allowed it to post positive consolidated retained earnings of #4,533.7 million as of December 31, 2013.

| | December 31, 2013 | December 31, 2012 | Horizontal Anal | lysis | Vertical | Analysis |
|---|--|---|---|---|--|--|
| | Audited | Audited | Inc (Dec) | 1 | 2013 | 2012 |
| | | | | | | |
| ASSETS | | | | | | |
| Cash and cash equivalents | P 1,170,396 P | 1,419,71 | (249,315) -1 | 17.6% | 3.7% | 5.6% |
| Short-term Investments | - | 965 | (965) -1 | .00.0% | 0.0% | 0.0% |
| Receivables | 1,210,787 | 1,352,972 | (142,185) -1 | 10.5% | 3.8% | 5.3% |
| Finance lease receivable | 9,752,212 | - | 9,752,212 10 | 00.0% : | 30.9% | 0.0% |
| Real estate for sale - at cost | 3, 59 2,276 | 2,901,335 | 690,941 2 | 3.8% | 11.4% | 11.49 |
| Club shares - at cost | 2,810,221 | 2,812,642 | (2,421) - | -0.1% | 8.9% | 11.05 |
| Investments in and advances to associates - net | 978,016 | 1,883,059 | (905,043) -4 | 48.1% | 3.1% | 7.49 |
| Available-for-sale financial assets | 1,773,793 | 28,619 | 1,745,174 60 | 98.0% | 5.6% | 0.19 |
| Held-to-maturity investments | 750,000 | 750,000 | - (| 0.0% | 2.4% | 2.9% |
| Advances to related parties - net | 11,587 | 482,469 | (470,882) -9 | 97.6% | 0.0% | 1.99 |
| Investment properties | 2,958,707 | 5,5 84 ,824 | (2,626,117) -4 | 47.0% | 9.4% | 21.9 |
| Property and equipment | 176,014 | 160,283 | 15,731 | 9.8% | 0.6% | 0.69 |
| Intangible assets | 5,261,186 | 5,261,186 | - (| 0.0% | 16.7% | 20.7 |
| Escrow fund | - | 2,064,450 | (2,064,450) -1 | .00.0% | 0.0% | 8.19 |
| Pension asset | 12,515 | 1,643 | 10,872 6 | 61.7% | 0.0% | 0.09 |
| Other assets | 1,096,138 | 758,284 | 337,854 4 | 4,6% | 3.5% | 3.09 |
| Tradit Arrest | D 14 CE1 040 D | 25 463 443 | | | | |
| Total Assets | P 31,553,848 P | 25,462,442 | 6,091,406 2 | 3.9% 1 | 100.0% | 100. |
| Accounts payable and other liabilities | 2,469,852 | 1,869,808 | 600,044 3 | 2.1% | 7.8% | 7.3 |
| Accounts payable and other liabilities | 2,469,852 | 1,869,808 | 600,044 3 | 2.1% | 7.8% | 7.39 |
| income tax payable | - | 416 | (416) -1 | .00.0% | 0.0% | 0.05 |
| | | | | | | |
| Assignment of receivables with recourse | 89,54 9 | - | 89,549 10 | 00.0% | 0.3% | 0.09 |
| · | 89,549 836,530 | - 167,944 | | | 0.3% 2.7% | |
| Deferred tax liabilities - net | • | - 167,944 4,719,165 | 668,586 39 | 98.1% | | 0.79 |
| Deferred tax liabilities - net Long-term debt | 836,530 | | 668,586 39 {3,216,365} -6 | 98.1% 58.2% | 2.7% | 0.79 18.5 |
| Deferred tax liabilities - net .ong-term debt Estimated liability on construction costs | 836,530 1,502,800 | | 668,586 39 (3,216,365) -6 2,247,567 10 | 98.1% 58.2% 00.0% | 2.7% 4.8% | 0.75 18.5 0.05 |
| Deferred tax liabilities - net .ong-term debt Estimated liability on construction costs Nontrade liability | 836,530 1,502,800 2,247,567 | | 668,586 39 {3,216,365} -6 2,247,567 10 4,000,000 10 | 98.1% 58.2% 00.0% 00.0% | 2.7% 4.8% 7.1% | 0.7 18.5 0.0 0.0 |
| Deferred tax liabilities - net .ong-term debt istimated liability on construction costs Nontrade liability Total Liabilities | 836,530 1,502,800 2,247,567 4,000,000 | 4,719,165 | 668,586 39 {3,216,365} -6 2,247,567 10 4,000,000 10 | 98.1% 58.2% 00.0% 00.0% | 2.7% 4.8% 7.1% 12.7% | 0.7 18.5 0.0 0.0 |
| Deferred tax liabilities - net Long-term debt Estimated liability on construction costs Nontrade liability Total Liabilities | 836,530 1,502,800 2,247,567 4,000,000 | 4,719,165 | 668,586 39 {3,216,365} -6 2,247,567 10 4,000,000 10 | 98.1% 58.2% 00.0% 00.0% | 2.7% 4.8% 7.1% 12.7% | 0.75 18.5 0.05 0.05 |
| Deferred tax liabilities - net Long-term debt Estimated liability on construction costs Nontrade liability Total Liabilities | 836,530 1,502,800 2,247,567 4,000,000 11,346,764 | 4,719,165 - - 8,839,047 | 668,586 39 {3,216,365} -6 2,247,567 10 4,000,000 10 2,507,717 2 | 98.1% 58.2% 00.0% 00.0% | 2.7% 4.8% 7.1% 12.7% 36.0% | 0.79 18.5 0.09 0.09 34.7 |
| Deferred tax liabilities - net Long-term debt Estimated liability on construction costs Nontrade liability Total Liabilities quity Itributable to equity holders of the parent: | 836,530 1,502,800 2,247,567 4,000,000 11,346,764 1,000,000 | 4,719,165 - - 8,839,047 1,000,000 | 668,586 39 {3,216,365} -6 2,247,567 10 4,000,000 10 2,507,717 2 | 98.1% 58.2% 00.0% 00.0% 28.4% | 2.7% 4.8% 7.1% <u>12.7%</u> <u>36.0%</u> | 0.79 18.5 0.09 <u>0.09</u> <u>34.7</u> 3.95 |
| Deferred tax liabilities - net .ong-term debt Estimated liability on construction costs Nontrade liability Total Liabilities quity ttributable to equity holders of the parent: Preferred stock Common stock | 836,530 1,502,800 2,247,567 4,000,000 11,346,764 1,000,000 10,559,383 | 4,719,165 | 668,586 39 {3,216,365} -6 2,247,567 11 4,000,000 11 2,507,717 2 - (| 98.1% 58.2% 00.0% 20.0% 28.4% 20.0% 0.0% | 2.7% 4.8% 7.1% <u>12.7%</u> <u>36.0%</u> 3.2% 33.5% | 0.79 18.5 0.09 <u>34.7</u> 3.99 41.5 |
| Deferred tax liabilities - net Long-term debt Estimated liability on construction costs Nontrade liability Total Liabilities quity ttributable to equity holders of the parent: Preferred stock Common stock Additional paid-in capital | 836,530 1,502,800 2,247,567 4,000,000 11,346,764 1,000,000 10,559,383 5,503,731 | 4,719,165 - - 8,839,047 1,000,000 10,559,383 5,503,731 | 668,586 39 {3,216,365} -6 2,247,567 11 4,000,000 11 2,507,717 2 - (- (- (| 98.1% 58.2% 00.0% 00.0% 18.4% 18.4% | 2.7% 4.8% 7.1% 12.7% 36.0% 3.2% 33.5% 17.4% | 0.79 18.5 0.09 34.7 3.99 41.5 21.6 |
| Deferred tax liabilities - net Long-term debt Estimated liability on construction costs Nontrade liability Total Liabilities quity ttributable to equity holders of the parent: Preferred stock Common stock Additional paid-in capital Equity share in cost of Parent Company shares held by associa | 836,530 1,502,800 2,247,567 4,000,000 11,346,764 1,000,000 10,559,383 5,503,731 tes (2,501) | 4,719,165 - - 8,839,047 1,000,000 10,559,383 5,503,731 (731,696) | 668,586 39 {3,216,365} -6 2,247,567 11 4,000,000 11 2,507,717 2 - (- (729,195 -9 | 98.1% 58.2% 00.0% 18.4% 0.0% 0.0% 0.0% 19.7% | 2.7% 4.8% 7.1% 12.7% 36.0% 3.2% 33.5% 17.4% 0.0% | 0.79 18.5 0.09 <u>34.7</u> 3.99 41.5 21.6 -2.99 |
| Deferred tax liabilities - net Long-term debt Estimated liability on construction costs Nontrade liability Total Liabilities quity ttributable to equity holders of the parent: Preferred stock Common stock Additional paid-in capital Equity share in cost of Parent Company shares held by associa Cost of Parent Company shares held by subsidiaries | 836,530 1,502,800 2,247,567 4,000,000 11,346,764 1,000,000 10,559,383 5,503,731 tes (2,501) (2,257,631) | 4,719,165 - - 8,839,047 1,000,000 10,559,383 5,503,731 (731,696) (562,375) | 668,586 39 {3,216,365} -6 2,247,567 11 4,000,000 11 2,507,717 2 - (- (729,195 -9 1,695,256 -3 | 98.1% 58.2% 00.0% 18.4% 0.0% 0.0% 0.0% 199.7% 01.4% | 2.7% 4.8% 7.1% 12.7% 36.0% 3.2% 33.5% 17.4% 0.0% -7.2% | 0.79 18.5 0.09 <u>0.09</u> <u>34.7</u> 41.5 21.6 -2.99 -2.29 |
| Deferred tax liabilities - net Long-term debt Estimated liability on construction costs Nontrade liability Total Liabilities quity httributable to equity holders of the parent: Preferred stock Common stock Additional paid-in capital Equity share in cost of Parent Company shares held by associa Cost of Parent Company shares held by subsidiaries Unrealized gain on available-for-sale financial assets - net | 836,530 1,502,800 2,247,567 4,000,000 11,346,764 1,000,000 10,559,383 5,503,731 tes (2,501) (2,257,631) (190,785) | 4,719,165 - - 8,839,047 1,000,000 10,559,383 5,503,731 (731,696) (562,375) 14,868 | 668,586 39 {3,216,365} -6 2,247,567 10 4,000,000 11 2,507,717 2 - (- (729,195 -9 1,695,256 -30 (205,653) -13 | 98.1% 58.2% 00.0% 18.4% 0.0% 0.0% 19.7% 01.4% 0383.2% | 2.7% 4.8% 7.1% 12.7% 36.0% 3.2% 33.5% 17.4% 0.0% -7.2% -0.6% | 0.79 18.5 0.09 34.7 3.99 41.5 21.6 -2.99 -2.29 0.15 |
| Deferred tax liabilities - net Long-term debt Estimated liability on construction costs Nontrade liability Total Liabilities quity Hitributable to equity holders of the parent: Preferred stock Common stock Additional paid-in capital Equity share in cost of Parent Company shares held by associa Cost of Parent Company shares held by subsidiaries Unrealized gain on available-for-sale financial assets - net Other reserves | 836,530 1,502,800 2,247,567 4,000,000 11,346,764 1,000,000 10,559,383 5,503,731 tes (2,501) (2,257,631) (190,785) 21,386 | 4,719,165 - - 8,839,047 1,000,000 10,559,383 5,503,731 (731,696) (562,375) 14,868 (1,225) | 668,586 39 {3,216,365} -6 2,247,567 10 4,000,000 11 2,507,717 2 - (- (729,195 -9 1,695,256 -30 (205,653) -13 22,611 -18 | 98.1% 58.2% 00.0% 18.4% 0.0% 0.0% 0.0% 199.7% 01.4% 01.4% 01.4% 0383.2% | 2.7% 4.8% 7.1% 12.7% 36.0% 3.2% 33.5% 17.4% 0.0% -7.2% -0.6% 0.1% | 0.79 18.5 0.09 <u>34.7</u> 41.5 21.6 -2.99 -2.29 0.15 0.05 |
| Deferred tax liabilities - net Long-term debt Estimated liability on construction costs Nontrade liability Total Liabilities Equity Nutributable to equity holders of the parent: Preferred stock Common stock Additional paid-in capital Equity share in cost of Parent Company shares held by associa Cost of Parent Company shares held by subsidiaries Unrealized gain on available-for-sale financial assets - net Other reserves Excess of net asset value of an investment over cost | 836,530 1,502,800 2,247,567 4,000,000 11,346,764 1,000,000 10,559,383 5,503,731 tes (2,501) (2,257,631) (190,785) 21,386 252,040 | 4,719,165 - - - - - - - - - - - - - - - - - - - | 668,586 39 {3,216,365} -6 2,247,567 10 4,000,000 11 2,507,717 2 - (- (729,195 -9 1,695,256 -30 (205,653) -13 22,611 -18 252,040 (| 98.1% 58.2% 00.0% 28.4% 20.0% 20 | 2.7% 4.8% 7.1% 12.7% 36.0% 3.2% 33.5% 17.4% 0.0% -7.2% 0.6% 0.1% 0.8% | 0.79 18.5' 0.09 <u>34.7'</u> 3.99 41.5' 21.6' -2.99 -2.29 0.15 0.09 |
| Deferred tax liabilities - net Long-term debt Estimated liability on construction costs Nontrade liability Total Liabilities Equity Attributable to equity holders of the parent: Preferred stock Common stock Additional paid-in capital Equity share in cost of Parent Company shares held by associa Cost of Parent Company shares held by subsidiaries Unrealized gain on available-for-sale financial assets - net Other reserves Excess of net asset value of an investment over cost Retained Earnings | 836,530 1,502,800 2,247,567 4,000,000 11,346,764 1,000,000 10,559,383 5,503,731 ites (2,501) (2,257,631) (190,785) 21,386 252,040 4,533,666 | 4,719,165 - - 8,839,047 1,000,000 10,559,383 5,503,731 (731,696) (562,375) 14,868 (1,225) - 893,813 | 668,586 39 3,216,365} -6 2,247,567 10 4,000,000 11 2,507,717 2 - (- (729,195 -9 1,695,256 -30 (205,653) -13 22,611 -18 252,040 (3,639,853 4 | 98.1% 58.2% 00.0% 18.4% 0.0% 0.0% 19.7% 01.4% 383.2% 383.2% 0.0% 0.0% 0.0% 19.7% 0.0% 0.0% 0.0% 19.7% 0.0% 19.7% 0.0% 19.7% 10.0% 10. | 2.7% 4.8% 7.1% 12.7% 36.0% 3.2% 33.5% 17.4% 0.0% -7.2% -0.6% 0.1% 0.8% 14.4% | 0.79 18.5% 0.09 0.09 34.7% 3.9% 41.5% 21.6% -2.99 -2.29 0.1% 0.0% 0.0% 3.5% |
| Deferred tax liabilities - net Long-term debt Estimated liability on construction costs Nontrade liability Total Liabilities Equity Attributable to equity holders of the parent: Preferred stock Common stock Additional paid-in capital Equity share in cost of Parent Company shares held by associa Cost of Parent Company shares held by subsidiaries Unrealized gain on available-for-sale financial assets - net Other reserves Excess of net asset value of an investment over cost Retained Earnings otal Equity Attributable to Equity Holders of the Parent | 836,530 1,502,800 2,247,567 4,000,000 11,346,764 1,000,000 10,559,383 5,503,731 ites (2,501) (2,257,631) (190,785) 21,386 252,040 4,533,666 19,419,289 | 4,719,165 - - - - - - - - - - - - - - - - - - - | 668,586 39 {3,216,365} -6 2,247,567 11 4,000,000 11 2,507,717 2 - (- (729,195 -9 1,695,256 -31 (205,653) -13 22,611 -18 252,040 (3,639,853 4(6,133,302 3 | 98.1% 58.2% 00.0% 18.4% 0.0% 0.0% 0.0% 19.7% 01.4% 0.0% 01.4% 0.0% | 2.7% 4.8% 7.1% 12.7% 36.0% 3.2% 33.5% 17.4% 0.0% -7.2% -0.6% 0.1% 0.8% 14.4% 61.5% | 0.09 0.79 18.59 0.09 <u>0.09</u> <u>34.79</u> 3.9% 41.59 21.69 -2.29 0.1% 0.0% 0.0% <u>3.5%</u> |
| Deferred tax liabilities - net Long-term debt Estimated liability on construction costs Nontrade liability Total Liabilities Equity Attributable to equity holders of the parent: Preferred stock Common stock Additional paid-in capital Equity share in cost of Parent Company shares held by associa Cost of Parent Company shares held by subsidiaries Unrealized gain on available-for-sale financial assets - net Other reserves Excess of net asset value of an investment over cost Retained Earnings otal Equity Attributable to Equity Holders of the Parent Ion-Controlling Interests | 836,530 1,502,800 2,247,567 4,000,000 11,346,764 1,000,000 10,559,383 5,503,731 (2,501) (2,257,631) (190,785) 21,386 252,040 4,533,666 19,419,289 787,795 | 4,719,165 - - - - - - - - - - - - - - - - - - - | 668,586 39 3,216,365} -6 2,247,567 11 4,000,000 11 2,507,717 2 - (- (729,195 -9 1,695,256 -31 (205,653) -13 22,611 -18 252,040 (3,639,853 40 6,133,302 35 840,899 -15 | 98.1% 58.2% 60.0% 18.4% 18.4% 18.4% 19.0% 19.7% 01.4% 19.7% 01.4% 19.7% 01.4% 19.7% 01.4% 10.0% 10 | 2.7% 4.8% 7.1% 12.7% 36.0% 3.2% 33.5% 17.4% 0.0% -7.2% -0.6% 0.1% 0.8% 14.4% 61.5% 2.5% | 0.79 18.5' 0.09 0.09 34.7' 3.99 41.5' 21.6' -2.99 -2.29 0.15 0.09 0.09 3.59 6.5.5' -0.29 |
| Equity Attributable to equity holders of the parent: Preferred stock Common stock Additional paid-in capital Equity share in cost of Parent Company shares held by associa Cost of Parent Company shares held by subsidiaries Unrealized gain on available-for-sale financial assets - net Other reserves Excess of net asset value of an investment over cost | 836,530 1,502,800 2,247,567 4,000,000 11,346,764 1,000,000 10,559,383 5,503,731 ites (2,501) (2,257,631) (190,785) 21,386 252,040 4,533,666 19,419,289 | 4,719,165 - - 8,839,047 1,000,000 10,559,383 5,503,731 (731,696) (562,375) 14,868 (1,225) - 893,813 16,676,499 (53,104] 16,623,395 | 668,586 39 {3,216,365} -6 2,247,567 11 4,000,000 11 2,507,717 2 - () - () - () 729,195 -9 1,695,256 -30 (205,653) -13 22,611 -18 252,040 () 3,639,853 40 6,133,302 30 840,899 -15 3,583,689 2 | 98.1% 58.2% 50.0% 18.4% 18.4% 0.0% 0.0% 19.7% 01.4% 383.2% 1.6% 6 | 2.7% 4.8% 7.1% 12.7% 36.0% 3.2% 33.5% 17.4% 0.0% -7.2% -0.6% 0.1% 0.8% 14.4% 61.5% | 0.7 18.3 0.0 3.4 3.9 41.3 21.6 -2.5 -2.2 0.1 0.0 0.0 0.0 0.3 5 5 55.5 |

31 December 2013 versus 31 December 2012 Statement of Financial Position (in thousands)

ASSETS

Total assets of the Company increased by P6,091.4 million (24%), to P31,553.8 million as of December 31, 2013, from P25,462.4 million as of December 31, 2012.

Cash and cash equivalents

Cash and cash equivalents decreased by P249.3 million (18%), to P1,170.4 million in 2013 from P1,419.7 million in 2012, mainly due to the following: (i) expenditures for the construction of City of Dreams Manila amounting P2,214.9 million; (ii) loan principal repayments of P3,668.5 million; and (iii) payments to ABLGI amounting to P283.5 million. The decreases in the cash and cash equivalents were offset by the following cash receipts: (i) P4,000.0 million ABLGI Advance (recorded under Nontrade Liability) and (ii) termination of the escrow fund amounting to P2,064.5 million.

Finance Lease Receivables

Due to the requirements under PAS 17, management has accounted for its lease agreement with Melco Crown for the City of Dreams Manila building as a finance lease even though there is neither a stipulation nor any intention to transfer title therefor to Melco Crown. The Company thus recorded a finance lease receivable equivalent to the fair value of the leased property, amounting to P9,375.0 million (fair valuation was determined by discounting the minimum lease payments at the inception date of the lease agreement).

Receivables

Receivables decreased by P142.2 million (11%), to P1,210.8 million as of December 31, 2013 from P1,353.0 million as of December 31, 2012. The decrease was mainly due to net liquidations of receivables on real estate sold.

Real estate for sale and Club shares

Real estate for sale increased by P690.9 million (24%), to P3,592.3 million as of December 31, 2013 from P2,901.3 million as of December 31, 2012, due mainly to the transfer of Tagaytay land from The Country Club at Tagaytay Highlands, Inc. (TCCATH) and Tagaytay Highlands International Golf Club, Inc. (THIGCI) in the aggregate value of P529.7 million as payment for long-outstanding advances.

Club shares held by the Company, valued at the lower of historical cost or market, decreased by P2.4 million (0.1%), to P2,810.2 million as of December 31, 2013 from P2,812.6 million as of December 31, 2012 due to sales thereof.

Investments in and advances to associates

Investments and advances decreased by P912.7 million (49%), to P970.3 million as of December 31, 2013 from P1,883.1 million as of December 31, 2012. In August 2013, Highlands Prime Inc. ("Highlands Prime") shares of common stock, amounting to P819.4 million, were swapped for SM Prime Holdings, Inc. ("SMPH") shares of common stock at an exchange rate ratio of 0.135. The Company thereby acquired 109 million shares of SMPH, in exchange for its 809 million shares of Highlands Prime. The investment in SMPH shares has been classified under "Available-for-sale financial assets".

Available-for-sale financial assets

Available-for-sale financial assets increased by P1,745.2 million (6,098%) to P1,773.8 million as of December 31, 2013 from P28.6 million as of December 31, 2012, due mainly to the swap of HPI shares of common stock to SMPH shares. The Company recorded an investment in SMPH shares amounting to P1,776.0 million as a result of the swap. The increase was partially offset by the decrease in the market

value of SMPH shares amounting to P173.7 million, based on the closing price of SMPH of P14.66 per share as of the end of 2013.

Investment properties

Investment properties decreased by P2,626.1 million (47%), from P5,584.8 million as of December 31, 2012 to P2,958.7 million as of December 31, 2013, due to the derecognition of the construction costs on the City of Dreams Manila Project as a result of the finance lease accounting treatment of the lease contract with MCE, as required under PAS 17. However, it should be noted that Belle intends to retain legal ownership of the property, irrespective of the accounting treatment required under PAS 17.

Escrow Fund

The Company's US\$57.5 million Escrow Deposit, maintained for its PAGCOR license, was terminated in May 2013, as MCE put up its own Escrow Deposit to replace it.

Advances to related parties

Advances to related parties decreased by P470.9 million (98%) to P11.6 million as of December 31, 2013 from P482.5 million as of December 31, 2012, due mainly to the transfer of land from TCCATH and THIGCI amounting to P97.5 million and P432.2 million, respectively, as payment for advances.

Other assets

Other assets increased by P337.9 million (45%) to P1,096.1 million as of December 31, 2013 from P758.3 million as of December 31, 2012, due mainly to an increase in advances to contractors in 2013 for the City of Dreams Manila project, amounting to P323.0 million and input VAT amounting to P115.6 million.

LIABILITIES

Total liabilities increased by P2,507.7 million (29%) to P11,346.8 million as of December 31, 2013, from P8,839.0 million as of December 31, 2012, due to an increase in accounts payable and other liabilities and the recognition of estimated liability on construction costs under PAS 17.

Loans payable and Long-term debt

Total debt amounting to P5,792.8 million as of December 31, 2013 is comprised of: Peso loans from various local financial institutions, with average interest at 4.25% per annum, amounting to P200.5 million; advances from ABLGI amounting to P4,000.0 million (recorded under "Nontrade Liability"); FRNs with a Peso equivalent amounting to P977.2 million; Peso long-term debt incurred for the City of Dreams Manila Project of P499.8 million; and Assignment of receivables with recourse amounting to P89.5 million. The FRNs have a principal amount of US\$22 million due on May 10, 2014 and carry interest at a floating rate of 2% per annum above the six-month LIBOR rate.

Total debt decreased by P1,097.7 million (16%), from P6,800.9 million as of December 31, 2012 to P5,703.2 million as of December 31, 2013, due mainly to bank loan repayments totalling P3,668.5 million, which was offset by a loan from ABLGI amounting to P4,000.0 million in 2013.

Accounts payable and other liabilities

Accounts payable and other liabilities increased by P600.0 million (32%), to P2,469.9 million as of December 31, 2013 compared to P1,869.8 million as of December 31, 2012. Comprising accounts payable and other liabilities are principally trade payables of P1,185.8 million, advances from related parties of P77.6 million, accrued expenses of P562.9 million, non-trade payables of P640.3 million and customers' deposits of P25.9 million.

Estimated liability for constructions costs

The Company recorded an estimated liability for constructions costs for the Phase 1 of City of Dreams Manila in March 2013 amounting to P2,247.6 million as a result of the accounting of its lease agreement with MCE as a finance lease, as required under PAS 17. Phase 1 comprises approximately 17 hectares out of a total of 30 hectares of planned building gross floor area for City of Dreams Manila.

Deferred tax liabilities

Deferred tax liabilities increased by ₱668.6 million (398.1%) to ₱836.5 million as of December 31, 2013 from

₽167.9 million as of December 31, 2012. The increase was mainly due to the deferred tax of ₽697.3 million on the Day 1 Gain.

EQUITY

The Company's shareholders' equity as of December 31, 2013 of P20,207.1 million was higher by P3,583.7 million (21%), compared to the year-end 2012 level of P16,623.4 million, due mainly to the consolidated net income recorded in 2013. The Company thus attained consolidated retained earnings of P4,533.7 million as of December 31, 2013, compared to consolidated retained earnings of P893.8 million as of December 31, 2012. Of the Company's retained earnings at year-end 2013, approximately P417.7 million is estimated to be allowable for dividend declarations, inasmuch as accounting income arising from the Day 1 Gain, the Swap Gain and PAS 17 finance lease interest income are not considered eligible and/or appropriate for immediate dividend declarations.

| | <u>31 Dec 2013</u> | <u>31 Dec 2012</u> |
|------------------------------|--------------------|--------------------|
| Asset-to-equity ratio | 1.56 : 1:00 | 1.53 : 1:00 |
| Current or Liquidity Ratio | 1.88 :1.00 | 2.46:1.00 |
| Debt-to-equity ratio | 0.29 : 1.00 | 0.41 : 1.00 |
| Net debt-to-equity ratio | 0.19 : 1.00 | 0.32 : 1.00 |
| Interest rate coverage ratio | 17.39 : 1.00 | 6.57 : 1.00 |
| Return on assets | 12.8% | 2.3% |
| Return on equity | 5.5% | 3.4% |

Below are the comparative key performance indicators of the Company and its subsidiaries:

Below are the comparative key performance indicators of the material partly-owned subsidiaries of Belle:

Premium Leisure Corp.

| | 31 Dec 2013 | 31 Dec 2012 |
|------------------------------|----------------|----------------|
| Asset to equity ratio | 1.13:1.00 | 1.09:1.00 |
| Current or Liquidity ratio | 1.74 : 1.00 | 0.55 : 1.00 |
| Debt-to-equity ratio | Not Applicable | Not Applicable |
| Interest rate coverage ratio | Not Applicable | Not Applicable |
| Return on assets | (0.43%) | (56.78%) |
| Return on equity | (0.47%) | (60.28%) |

Pacific Online

| | 31 Dec 2013 | 31 Dec 2012 |
|------------------------------|--------------|-------------|
| Asset to equity ratio | 1.43 : 1.00 | 1.47 : 1.00 |
| Current or Liquidity ratio | 2.58 : 1.00 | 2.51 : 1.00 |
| Debt-to-equity ratio | 0.43 : 1.00 | 0.47: 1.00 |
| Solvency ratio | 0.73 : 1.00 | 0.80 : 1.00 |
| Interest rate coverage ratio | 56.77 : 1.00 | 43.85: 1.00 |
| Return on assets | 15.72% | 18.13% |
| Return on equity | 22.48% | 26.63% |

The above performance indicators are calculated as follows:

| Current Ratio | <u>Current Assets</u> Current Liabilities |
|-----------------------|--|
| Debt to Equity Ratio | <u>Interest-bearing debt</u> Total Equity |
| Asset-to-equity Ratio | <u>Total Assets</u> Total Equity |
| Return on Equity | Net Income |

| | Average equity during the period |
|--------------------------|---|
| Return on Assets | <u>Net Income</u> Average assets during the period |
| Interest Coverage Ratio | Income Before Interest & Tax Interest Expense |
| Net debt-to-equity ratio | Interest-bearing debt less cash and cash equivalents and HTM Investments Total Equity |
| Solvency ratio | <u>Net Income + Depreciation</u> Total Liabilities |

The Company does not foresee any cash flow or liquidity problems over the next twelve (12) months. Of the ₱5,792.8 million in Company's loans payable as of 31 December 2013, ₱200.5 million are comprised of short-term bank borrowings that have historically been mostly renewed or rolled-over, with Belle paying only the interest. The balance of ₱4,000.0 million comprises a loan from ABLGI, which has a final maturity on or about 2024. Belle anticipates increases in its cash flow during 2014 arising from the turnover of Phase 2 of City of Dreams Manila to MCE, and the opening of City of Dreams Manila. Moreover, Belle also has a number of revenue-generating real estate projects in the pipeline to further enhance cash flow in the future. Meanwhile, the Company continues to be in compliance with the terms of all of its debt obligations.

As of 31 December 2013, except for what has been noted in the preceding, there were no material events or uncertainties known to management that had a material impact on past performance, or that would have a material impact on the future operations, in respect of the following:

- (vii) Any Known Trends, Events or Uncertainties (Material Impact on Liquidity)Material commitments for capital expenditures that are reasonably expected to have a material impact on the Company's short-term or long-term liquidity;
- (viii) Events that will trigger direct or contingent financial obligation that is material to the company, including any default or acceleration of an obligation.
- (ix) All material off-balance sheet transactions, arrangements, obligations (including contingent obligations), and other relationships of the company with unconsolidated entities or other persons created during the reporting period.
- (x) Description of any material commitments for capital expenditures, general purpose of such commitments, expected sources of funds for such expenditures.

Under the Provisional License granted to PLAI, the parties in Consortium (PLAI, Belle and MCE Leisure) are committed to invest a minimum of US \$1 billion ("Investment Commitment") into the Project. Under the PAGCOR Guidelines, of the US\$1.0 billion, US\$650.0 million shall be invested upon the opening of the integrated resort and the other US\$350.0 million shall be invested within a period of three (3) years from the commencement of the integrated resort operations. The Investment Commitment shall be composed of the value of the land (a maxium of up to \$150 million) and the development costs of the infrastructures and facilities within the Project. The integrated resort is expected to open in the 4th quarter of 2014. As agreed in the Cooperation Agreement between Belle, PLAI and MCE Leisure. As of December 31, 2013, Belle has a total investment of \$281.9 million of the \$325.0 million share in the investment commitment with PAGCOR. Belle funded, and will fund its required capital expenditures from the cash proceeds raised from the September 2011 stock rights offering and loans.

- (xi) Any Known Trends, Events or Uncertainties (Material Impact on Sales)
- (xii) Any Significant Elements of Income or Loss (from continuing operations)

Refer to Management Discussion and Analysis Operating Performance and Financial Condition.

(xiii) Causes for Any Material Changes from Period to Period of FS which shall include vertical and horizontal analyses of any material item (5%).

Refer to Management Discussion and Analysis Operating Performance and Financial Condition.

(xiv) Seasonal Aspects that has Material Effect on the financial statements

2016 Plan of Operations

Belle shifted its principal activity from mining and oil exploration to property development when it developed Tagaytay Highlands in 1989. Residential projects in Tagaytay City include Pinecrest Village, The Villas, The Belle View and The Woodlands. Residential projects in Batangas comprise the Midlands and Greenlands development areas. Among the Midlands residential projects are Alta Mira, Lakeview Heights and Lakeside Fairways. Greenlands residential projects are Plantation Hills and four subdivisions of Saratoga Hills.

Residential projects in Tagaytay City are completed and turned over to its buyers. Lakeside Fairways was introduced in April 2007 which consists of subdivision lots adjacent to 27 holes of the Tagaytay Midlands golf course in Talisay, Batangas. The construction of 9 additional holes for the Tagaytay Midlands golf course has been completed. The first seven clusters of Lakeside Fairways (Kew Gardens, Terrazas de Alava, Lakeside Enclave, Tivoli Place, Cotswold, Katsura and Yume) and Greenlands residential projects namely Plantation Hills, The Parks, The Verandas and Fairfield at Saratoga Hills are fully-completed. Nobhill at Saratoga Hills is 99% complete and commenced lot turnover to buyers in 2015. Sycamore Heights, located at Lakeside Fairways, which has more than 25 hectares in developable area comprising 329 lots is 92% complete as of December 31, 2015.

For the gaming side, construction of the Company's integrated resort at the entrance of PAGCOR's Entertainment City was completed during 2015. The site of the integrated resort is on 6.2 hectares of prime land at the corner of Roxas Boulevard and Aseana Avenue in Parañaque City, and it is about one (1) kilometer away from the Mall of Asia complex. On October 25, 2012, Belle and PLAI signed a Cooperation Agreement with MCE for the development and operation of the integrated resort. The Cooperation Agreement places Belle as the licensee and owner of the resort's land and buildings, while MCE will be the developer and operator of all facilities within the resort complex through its Philippine subsidiary, Melco Crown (Philippines) Resorts Corporation ("MCP"). MCE is the developer and owner of integrated resort facilities historically focused on the Macau market. Its highly successful "City of Dreams" integrated resort complex on Macau's Cotai Strip houses a gaming facility, a Crown hotel, a Grand Hyatt hotel, a Hard Rock hotel, and an upscale retail operation, along with a mix of bars and restaurants that draw large crowds from Hong Kong and China. MCE is building its second integrated resort in Macau, to be called "Studio City". On October 9, 2013, MCP announced the use of the name of MCE's flagship Macau resort to brand the integrated resort as "City of Dreams Manila", and later announced Crown Towers, Hyatt and Nobu as the hotel brands to be used for the resort's more than 900 hotel rooms. City of Dreams Manila has approximately 30 hectares of gross floor area, which houses more than two (2) hectares of gaming space, more than two (2) hectares of retail and restaurant facilities, more than nine hundred (900) high-quality hotel rooms and various entertainment facilities. It is currently allowed to operate a maximum of approximately three hundred eighty (380) gaming tables, one thousand six hundred and eighty (1,680) slot machines and one thousand six hundred and eighty (1,680) electronic table games.

Belle and MCE estimate combined investment costs, including the estimated value of land used for the project, at approximately US\$1.3 billion as of December 31, 2015. The soft opening of City of Dreams Manila took place on December 14, 2014 and the Grand Launch took place on February 2, 2015. Belle and MCE already satisfied the US\$1 billion minimum required level of investment and all other PAGCOR Guidelines by the time of its Grand Launch, resulting in City of Dreams Manila being the first property in Entertainment City to be issued a Regular License, on May 5, 2015.

Existing investments will continue to be managed at Belle's listed gaming subsidiary, PLC. PLC, which is 78.7%-owned by Belle as of December 31, 2015, owns 100% of the capital stock of PLAI and 50.1% of the capital stock of Pacific Online. PLAI is a co-licensee with Belle and MCP under the PAGCOR license for City of Dreams Manila, and is entitled to a share of gaming earnings therefrom through an Operating Agreement with MCE. Pacific Online is a listed company that leases online equipment to the Philippine Charity Sweepstakes Office for its lottery and keno operations.

ANNEX TO MANAGEMENT'S DISCUSSION AND ANALYSIS (MD&A) SECTION

Events that will trigger direct or contingent financial obligation that is material to the Company, including any default or acceleration of obligation

None. The Company does not foresee any events that may trigger material financial obligation to the Company, including default or acceleration of an obligation.

All material off-balance sheet transactions, arrangement, obligations (including contingent obligations), and other relationships of the Company with unconsolidated entities or other persons created during the reporting period

None. There were no material off-balance sheet transactions, arrangement, obligations, and other relationships of the Company with unconsolidated entities or other persons that the Company is aware of during the reporting period.

FINANCIAL STATEMENTS

The consolidated Financial Statements and Supplementary Schedules as of and for the year ended 31 December 2014 listed in the accompanying Index to Financial Statements and Supplementary Schedules are filed as part of this Information Statement. Supplementary information are as follows:

- 1) Supplementary Schedules
 - A. Financial Assets
 - B. Amounts Receivable from Directors, Officers, Employees and Principal Stockholders (other than related parties)
 - C. Amounts Receivable from related parties which are eliminated during consolidation of financial statements
 - D. Intangible Assets Other Assets
 - E. Long-Term Debt
 - F. Indebtedness to Related Parties
 - G. Guarantees of Securities of Other Issuers
 - H. Capital Stock
 - I. Reconciliation of Retained Earnings Available for Dividend Declaration
 - J. Key Financial Ratios
- 2) Schedule of all the effective standards and interpretations
- 3) Map of the relationships of the companies within the group

MARKET FOR REGISTRANT'S COMMON EQUITY AND RELATED STOCKHOLDER MATTERS

Market Information

The principal market where the registrant's common equity is traded is the Philippine Stock Exchange ("PSE").

The high and low sales prices for each quarter within the last two (2) fiscal years of the registrant's common shares, as quoted on the PSE, are as follows:

| Stock Prices in P | | | | |
|-------------------|------|------|--|--|
| | High | Low | | |
| 2015 | | | | |
| First Quarter | 4.89 | 4.10 | | |
| Second Quarter | 4.36 | 3.28 | | |
| Third Quarter | 3.81 | 2.99 | | |
| Fourth Quarter | 3.58 | 2.64 | | |
| 2014 | | | | |
| First Quarter | 5.77 | 4.79 | | |
| Second Quarter | 6.15 | 4.41 | | |
| Third Quarter | 5.60 | 4.75 | | |
| Fourth Quarter | 5.30 | 4.65 | | |

As of December 31, 2015, Belle's market capitalization amounted to #30.7 billion based on the closing price of #2.91 per share. Belle's market capitalization as of February 29, 2016 amounted to #32.5 billion based on the closing price of #3.08 per share.

Security Holders

Belle has 1,824 shareholders as of February 29, 2016. Common shares outstanding as of February 29, 2016 totaled 10,498,679,857. The top 20 stockholders as of February 29, 2016, with their corresponding shareholdings and percentage thereof to total shares outstanding, are:

| RANK | NAME | No. of Shares Held | % to Total |
|------|--|--------------------|------------|
| 1 | BELLESHARES HOLDINGS, INC. | 2,604,740,622 | 24.810 |
| 2 | PCD NOMINEE CORPORATION (NON-FILIPINO) | 2,221,499,864 | 21.160 |
| 3 | PCD NOMINEE CORPORATION (FILIPINO) | 1,719,043,495 | 16.374 |
| 4 | SYSMART CORPORATION | 1,629,353,802 | 15.520 |
| 5 | SM DEVELOPMENT CORPORATION | 695,068,560 | 6.621 |
| 6 | SYBASE EQUITY INVESTMENTS CORPORATION | 531,320,577 | 5.061 |
| 7 | SOCIAL SECURITY SYSTEM | 370,469,140 | 3.529 |
| 8 | EASTERN SEC. DEVT. CORP. | 171,733,866 | 1.636 |
| 9 | JACINTO C. JR. NG | 135,860,666 | 1.294 |
| 10 | PREMIUM LEISURE CORP. | 99,987,719 | 0.952 |
| 11 | JACINTO L. SR. NG | 88,835,833 | 0.846 |
| 12 | PARALLAX RESOURCES INC. | 86,308,131 | 0.822 |
| 13 | SLW DEVELOPMENT CORPORATION | 66,082,333 | 0.629 |
| 14 | WILLY N. OCIER | 42,197,702 | 0.402 |
| 15 | JACINTO JR. NG &/OR ANITA C. NG | 18,293,333 | 0.174 |
| 16 | BENITO TAN GUAT | 10,020,000 | 0.095 |
| 17 | LIM SIEW KIM | 6,200,000 | 0.059 |

| RANK | NAME | No. of Shares Held | % to Total |
|------|-------------------------|--------------------|------------|
| 18 | F. YAP SECURITIES, INC. | 6,127,000 | 0.058 |
| 19 | JAMES GO | 4,816,999 | 0.046 |
| 20 | WILLIAM T. GABALDON | 4,000,000 | 0.038 |

Dividends

In April 28, 2014, the Company's Board of Directors ("BOD") approved the declaration of cash dividends of Two Centavos (P0.02.) per share. The record date to determine the shareholders entitled to receive the cash dividends was set on May 13, 2014 with the payment made on June 2, 2014.

On January 27, 2015, the Parent Company's BOD approved the declaration of a special dividend of Eighteen Centavos (P0.18) per share, totaling P1,900.7 million, payable on March 9, 2015 to stockholders of record as of February 10, 2015. On July 31, 2015, the Parent Company's BOD approved the declaration of dividend of P0.095 per share, totaling P1,003.1 million, payable on August 28, 2015 to stockholders of record as of August 14, 2015.

There is no legal restriction that limits or would likely limit Belle's ability to pay dividends, aside from its retained earnings available for such.

Dividend Policy

- 1. Dividends shall be paid to all shareholders within thirty (30) days from declaration.
- 2. The Company shall be compelled to declare dividends when its retained earnings shall be in excess of 100% of its paid-in capital stock, except:
 - a. When justified by definite corporate expansion projects or programs approved by the Board;
 - When the Company is prohibited from declaring dividends under any loan agreement with any financial institution or creditor, whether local or foreign, without its consent, and such consent has not been secured;
 - c. When it can be clearly shown that such retention is necessary under special circumstances obtaining in the Company, such as when there is a need for special reserve for probable contingencies.

Recent Sales of Unregistered Securities

The Company did not sell or issue securities within the past three (3) years that were not registered under the Securities Regulation Code.

Pursuant to the stock rights offering conducted on September 2011, the Company offered for subscription One Billion Five Hundred Eight Million Four Hundred Eighty-Three Thousand Two Hundred Fifty-Seven (1,508,483,257) common shares out of its authorized but unissued capital stock to qualified shareholders of record as of 2 September 2011 at an exchange ratio of one (1) offer share for every six (6) common shares held by qualified shareholders of record. The offer price was Three Pesos (P3.00) per share. Exemption from registration has been claimed under Section 10.1(e) of the Securities Regulation Code, being a sale by the Company of its common shares to its own stockholders exclusively, and no commission or other remuneration was paid in connection with such sale of common shares.

DIRECTORS AND EXECUTIVE OFFICERS

Please refer to the portion of this Information Statement on "Directors and Executive Officers"

COMPLIANCE WITH THE MANUAL OF CORPORATE GOVERNANCE

The Company remains focused on insuring the adoption of systems and practices of good corporate governance in enhancing value for its shareholders.

In compliance with the initiative of the Securities and Exchange Commission ("SEC"), Belle submitted its Corporate Governance Manual (the "Manual") to the SEC. This manual institutionalizes the principles of good corporate governance in the entire Company. The Company believes that corporate governance, the framework of rules, systems and processes governing the performance of the Board of Directors and Management of their respective duties and responsibilities, and from which the organization's values and ethics emerge, is of utmost importance to the Company's shareholders and other stakeholders, which include, among others, clients, employees, suppliers, financiers, government and community in which it operates. The Company undertakes every effort possible to create awareness throughout the entire organization.

Even prior to the submission of its Manual, however, the Company already created various Board-level committees. These committees were comprised of an Executive Committee, a Nomination Committee for the selection and evaluation of qualifications of directors and officers, a Compensation and Remuneration Committee to look into an appropriate remuneration system, and an Audit Committee to review financial and accounting matters. A Risk Management Committee was subsequently formed to review the policies and procedures relating to the identification, analysis, management, monitoring and reporting of financial and non-financial risks. A Compliance Officer was also appointed. Members of various committees are expected to serve for a term of one (1) year. The Company submits its Corporate Governance Self-Rating reports to the SEC and PSE as proof of its compliance with the leading practices and principles on good corporate governance.

The Board establishes the major goals, policies and objectives of the Company, as well as the means to monitor and evaluate the performance of Management. The Board also ensures that adequate internal control mechanisms are implemented and properly complied in all levels.

The Company is not aware of any non-compliance with its Manual of Corporate Governance, by any of its directors, officers or employees.

UNDERTAKING TO PROVIDE PRINTED COPIES OF THE INFORMATION STATEMENT AND ANNUAL REPORT

UPON WRITTEN REQUEST OF ANY SHAREHOLDER OF RECORD ENTITLED TO NOTICE OF AND VOTE AT THE MEETING, THE COMPANY SHALL FURNISH SUCH SHAREHOLDER WITH A COPY OF THE COMPANY'S INFORMATION STATEMENT (ON SEC FORM 20-IS) AND ANNUAL REPORT (ON SEC FORM 17-A) WITHOUT CHARGE. ANY SUCH WRITTEN REQUEST SHALL BE ADDRESSED TO:

ATTY. A. BAYANI K. TAN Corporate Secretary

BELLE CORPORATION 5th FLOOR TOWER A, TWO E-COM CENTER PALM COAST AVENUE, MALL OF ASIA COMPLEX CBP-1, PASAY CITY 1300, PHILIPPINES Email: bayani.tan@bellecorp.com Tel No.: 632-662-8888 Fax no.: 632-662-8890



STATEMENT OF MANAGEMENT'S RESPONSIBILITY FOR CONSOLIDATED FINANCIAL STATEMENTS

SECURITIES AND EXCHANGE COMMISSION SEC Building, EDSA Greenhills

Mandaluyong City, Metro Manila

The management of Belle Corporation and Subsidiaries is responsible for the preparation and fair presentation of the consolidated financial statements for the years ended December 31, 2015 and 2014, including the additional components attached therein, in accordance with Philippine Financial Reporting Standards. This responsibility includes designing and implementing internal controls relevant to the preparation and fair presentation of the consolidated financial statements that are free from material misstatement, whether due to fraud or error, selecting and applying appropriate accounting policies, and making accounting estimates that are reasonable in the circumstances.

The Board of Directors reviews and approves the consolidated financial statements and submits the same to the stockholders.

SyCip Gorres Velayo & Co., the independent auditors, appointed by the stockholders has examined the consolidated financial statements of the Company in accordance with Philippine Standards on Auditing, and in its report to the stockholders, has expressed its opinion on the fairness of presentation upon completion of such examination.

BENITO TAN GUAT Chairman of the Board

FREDERIC C. DYBUNCIO President and Chief Executive Officer

MANUEL A Executive Vice President and Chief/Financial Officer

Signed this 29th day of February, 2016

SUBSCRIBED AND SWORN to before me this __th day of _____ 2016 affiants exhibiting to me

| NAME Benito Tan Guat | PASSPORT/TIN No. | DATE OF ISSUE | PLACE OF ISSUE |
|-------------------------|--|-------------------|----------------|
| | Passport # EC1327276 TIN# 101-935-043 | June 05, 2014 | DFA Manila |
| Frederic C. DyBuncio | Passport # EC0634893 TIN# 103-432-824 | March 22, 2014 | DFA Manila |
| Manuel A. Gana | Passport # EB4684110 TIN# 906-105-409 | February 10, 2012 | DFA Manila |

000. No. --46E -10 BOOK NO. ___ SERIES OF____ C.

ATTY. REINIER S. DUIAMBAO PTR NO 532983010197 14: MALAT, C. 1971 NO 1023093010197 14: MALAT, C. 1971 NO 102309319196 19-14-14RLAT C. 71N 236-251-699 ROLL NO 62283 MOLE NO. 2 - 2011532110 02 15

Belle Corporation and Subsidiaries

Consolidated Financial Statements December 31, 2015 and 2014 And Years Ended December 31, 2015, 2014 and 2013

 $[\mathcal{B}_{i}] \in \mathcal{B}_{i}$

and

Independent Auditors' Report

SGV

building a batter working world





Sylle Sonas (egyna) in 102 to 162 3700 Aygay Sana Friddlam Salar Salar 1228 Makes Co. Schert SFC Acceduation ag 6012 FR-4 (Corona Color SFC Acceduation Ag November 10, 2015, Jak (2019 November 2, 2019

INDEPENDENT AUDITORS' REPORT

The Stockholders and the Board of Directors **Belle** Corporation

We have audited the accompanying consolidated financial statements of Belle Corporation and Subsidiaries, which comprise the consolidated statements of financial position as at December 31, 2015 and 2014, and the consolidated statements of comprehensive income, statements of changes in equity and statements of cash flows for each of the three years in the period ended December 31, 2015, and a summary of significant accounting policies and other explanatory information.

Management's Responsibility for the Consolidated Financial Statements

Management is responsible for the preparation and fair presentation of these consolidated financial statements in accordance with Philippine Financial Reporting Standards, and for such internal control as management determines is necessary to enable the preparation of consolidated financial statements that are free from material misstatement, whether due to fraud or error.

Auditors' Responsibility

Our responsibility is to express an opinion on these consolidated financial statements based on our audits. We conducted our audits in accordance with Philippine Standards on Auditing. Those standards require that we comply with ethical requirements and plan and perform the audit to obtain reasonable assurance about whether the consolidated financial statements are free from material misstatement.

An audit involves performing procedures to obtain audit evidence about the amounts and disclosures in the consolidated financial statements. The procedures selected depend on the auditor's judgment, including the assessment of the risks of material misstatement of the consolidated financial statements, whether due to fraud or error. In making those risk assessments, the auditor considers internal control relevant to the entity's preparation and fair presentation of the consolidated financial statements in order to design audit procedures that are appropriate in the circumstances, but not for the purpose of expressing an opinion on the effectiveness of the entity's internal control. An audit also includes evaluating the appropriateness of accounting policies used and the reasonableness of accounting estimates made by management, as well as evaluating the overall presentation of the consolidated financial statements.

We believe that the audit evidence we have obtained is sufficient and appropriate to provide a basis for our audit opinion.





- 2 -

Opinion

In our opinion, the consolidated financial statements present fairly, in all material respects, the financial position of Belle Corporation and Subsidiaries as at December 31, 2015 and 2014, and their financial performance and their cash flows for each of the three years in the period ended December 31, 2015 in accordance with Philippine Financial Reporting Standards.

SYCIP GORRES VELAYO & CO.

Ramm & Dign

Ramon D. Dizon Partner CPA Certificate No. 46047 SEC Accreditation No. 0077-AR-3 (Group A), February 21, 2013, valid until April 30, 2016 Tax Identification No. 102-085-577 BIR Accreditation No. 08-001998-17-2015, February 27, 2015, valid until February 26, 2018 PTR No. 5321631, January 4, 2016, Makati City

February 29, 2016



BELLE CORPORATION AND SUBSIDIARIES

CONSOLIDATED STATEMENTS OF FINANCIAL POSITION (Amounts in Thousands)

| | | cember 31 |
|--|---|---|
| | 2015 | 201 |
| ASSETS | | |
| Current Assets | | |
| Cash and cash equivalents (Notes 9, 40 and 44) | | |
| investments held for trading (Notes 10, 20, 36 and 44) | ₽3,570,065 | ₽6,326,50 |
| Accel values - net (Notes 11, 40 and 44) | 226,747 | 262,81 |
| Current portion of finance lease receivable (Notes 38 and 44) | 1,599,607 | 1,474,91 |
| incal estate for sale - at cost (Note 12) | 1,419,651 | 722,74: |
| Club shares - at cost (Note 13) | 843,074 | 935,530 |
| Other current assets (Notes 14 and 37) | 2,995,593 | 2,700,551 |
| Total Current Assets | 2,323,619 | 2,193,830 |
| | 12,978,356 | 14,616,89 |
| Noncurrent Assets | | |
| and held for future development (Notes 12 and 24) | 3,018,515 | 3,018,515 |
| inance lease receivable - net of current portion (Notes 38 and 44) | 15,725,603 | 8,866,747 |
| investments in and advances to associates - net (Notes 15, 40 and 44) | 65,364 | 93,909 |
| variable-for-sale financial assets (Notes 16 and 44) | 2,041,303 | 1,887,379 |
| nvestment properties (Notes 17, 25 and 38) | 1,540,961 | 4,432,277 |
| roperty and equipment (Note 18) | 770,716 | 576,817 |
| ntangible asset (Note 19) | 4,970,341 | |
| boodwill (Notes 20 and 21) | 1,828,578 | 5,249,552 |
| Pension asset (Note 39) | 1,040,010 | 1,828,578 |
| Deferred tax assets (Note 37) | 42,261 | 1,103 |
| ther noncurrent assets (Note 22) | _ 710,167 | 41,234 |
| Total Noncurrent Assets | 30,713,809 | <u>778,084</u> 26,774,195 |
| OTAL ASSETS | | 20,774,175 |
| UTAL ASSETS | ₽43,692,165 | ₽41,391,086 |
| IABILITIES AND EQUITY | | |
| | | |
| urrent Liabilities | | |
| | Đ1 435 075 | P2 020 240 |
| rade and other current liabilities (Notes 12, 24, 40 and 44) | ₽2,435,975 | ₽2,930,340 |
| rade and other current liabilities (Notes 12, 24, 40 and 44) bans payable (Notes 23 and 44) | ₽2,435,975 1,000,017 | 3,000,017 |
| rade and other current liabilities (Notes 12, 24, 40 and 44) bans payable (Notes 23 and 44) ssignment of receivables with recourse (Notes 11, 40 and 44) | 1,000,017 | 3,000,017 28,026 |
| rade and other current liabilities (Notes 12, 24, 40 and 44) bans payable (Notes 23 and 44) ssignment of receivables with recourse (Notes 11, 40 and 44) come tax payable | 1,000,017 - 49,600 | 3,000,017 28,026 56,546 |
| rade and other current liabilities (Notes 12, 24, 40 and 44) bans payable (Notes 23 and 44) ssignment of receivables with recourse (Notes 11, 40 and 44) come tax payable stimated liability on construction costs (Note 17) | 1,000,017 | 3,000,017 28,026 |
| rade and other current liabilities (Notes 12, 24, 40 and 44) bans payable (Notes 23 and 44) ssignment of receivables with recourse (Notes 11, 40 and 44) come tax payable stimated liability on construction costs (Note 17) urrent portion of: | 1,000,017 49,600 2,556,836 | 3,000,017 28,026 56,546 1,035,028 |
| rade and other current liabilities (Notes 12, 24, 40 and 44) bans payable (Notes 23 and 44) ssignment of receivables with recourse (Notes 11, 40 and 44) come tax payable stimated liability on construction costs (Note 17) urrent portion of: Nontrade liability (Notes 26 and 44) | 1,000,017 | 3,000,017 28,026 56,546 1,035,028 274,562 |
| Obligations under finance lease (Note 38) | 1,000,017 49,600 2,556,836 455,886 25,028 | 3,000,017 28,026 56,546 1,035,028 274,562 16,356 |
| rade and other current liabilities (Notes 12, 24, 40 and 44) bans payable (Notes 23 and 44) ssignment of receivables with recourse (Notes 11, 40 and 44) come tax payable stimated liability on construction costs (Note 17) urrent portion of: Nontrade liability (Notes 26 and 44) | 1,000,017 | 3,000,017 28,026 56,546 1,035,028 274,562 |


(Forward)



| | De | cember 31 |
|--|--------------------------------|-------------|
| | 2015 | 201 |
| Noncurrent Liabilities | | |
| Noncurrent portion of: | | |
| Nontrade liability (Notes 26 and 44) | | |
| Long-term debt (Notes 25 and 44) | ₽4,839,172 | ₽3,966,69 |
| Obligations under finance lease (Note 38) | 4,621,875 | 1,737,50 |
| Installment payable (Notes 38 and 44) | 93,527 | 76,49 |
| Pension liability (Note 39) | - | 198 |
| Deferred tax liabilities - net (Note 37) | 12,346 | 18,787 |
| Total Noncurrent Liabilities | <u> </u> | 806,229 |
| TOTAL LIABILITIES | 10,733,024 | 6,605,902 |
| | 17,619,039 | 13,960,205 |
| Equity | | |
| Attributable to equity holders of the parent: | | |
| Common stock (Note 27) | | |
| Additional paid-in capital | 10,561,000 | 10,559,383 |
| Treasury shares (Note 27) | 5,503,731 | 5,503,731 |
| Equity share in cost of Parent Company shares held | (134,442) | _ |
| by associates (Note 15) | | |
| Cost of Parent Company common and preferred shares held | (2,501) | (2,501 |
| by subsidiaries (Note 3) | <i>(2</i> - <i>2</i> - | |
| Unrealized gain on available-for-sale financial assets - net | (1,749,628) | (1,604,824) |
| (Note 16) | 53 0 (10 | |
| Retained earnings (Note 27) | 520,618 | 87,046 |
| Other reserves (Notes 2, 3 and 39) | 4,903,882 | 6,530,078 |
| Excess of cost over net asset value of an investment (Note 20) | 3,085,896 | 3,272,665 |
| otal Equity Attributable to Equity Holders of the Parent | 252,040 | 252,040 |
| on-controlling interests (Note 3) | 22,940,596 | 24,597,618 |
| Total Equity | 3,132,530 | 2,833,263 |
| | 26,073,126 | 27,430,881 |
| OTAL LIABILITIES AND EQUITY | ₽43,692,165 | ₽41,391,086 |

See accompanying Notes to Consolidated Financial Statements.

- 2 -



BELLE CORPORATION AND SUBSIDIARIES

CONSOLIDATED STATEMENTS OF COMPREHENSIVE INCOME (Amounts in Thousands, Except Per Share Amounts)

| | | Years Ended Decen | nber 31 |
|---|-------------------------------|--------------------------------|-----------------------------------|
| | 2015 | 2014 | 2013 |
| REVENUE | | | |
| Interest income on finance lease (Note 38) | ₽1,917,354 | ₽1 400 172 | |
| Equipment rental and instant scratch ticket sales | | ₽1,409,173 | ₽1,177,570 |
| (Notes 38 and 41) | 1,537,648 | 040 701 | |
| Gaming revenue share - net (Note 28) | 756,238 | 949,721 | - |
| Sale of real estate and club shares | 347,775 | 38,809 | - |
| Lease income (Note 38) | 190,906 | 300,252 | 175,280 |
| Revenue from property management | | 188,757 | 157,136 |
| Termination income (Note 41) | 112,682 | 115,356 | 105,033 |
| Others (Note 29) | 727.970 | - | 949,608 |
| | 332,879 | 161,724 | 59,620 |
| | 5,195,482 | 3,163,792 | 2,624,247 |
| COSTS AND EXPENSES | | | |
| Cost of lottery services (Note 30) | (595,142) | (306,021) | |
| Cost of gaming operations (Note 31) | (382,023) | (18,709) | - |
| Cost of real estate and club shares sold | (| (10,707) | _ |
| (Notes 12 and 32) | (157,942) | (125,856) | (115 290) |
| Cost of lease income | (152,584) | (11,368) | (115,389) |
| Cost of services for property management | (102,004) | (11,500) | (3,803) |
| (Notes 12 and 33) | (80,208) | (88,052) | (60,269) |
| General and administrative expenses (Note 34) | (950,414) | (731,508) | (638,839) |
| | (2,318,313) | (1,281,514) | (818,300) |
| OTHER INCOME (EXPENSES) | ······ | (-,,0,,1) | (010,500) |
| Accretion of nontrade liability (Note 26) | (19 1 - 10 - 1) | | |
| Interest expense (Note 35) | (651,684) | (533,348) | - |
| Net foreign exchange gain (loss) | (273,977) | (98,723) | (103,852) |
| nterest in some (Mate 26) | 36,135 | (7,619) | (86,167) |
| nterest income (Note 35) | 34,470 | 29,979 | 56,112 |
| Equity in net earnings of associates (Note 15) | 27,340 | 117,190 | 119,940 |
| Gain from cancellation of Swap Agreement | | | |
| (Note 41) | - | 1,219,133 | |
| Fain on significant acquisitions - net (Note 20) | - | 879,348 | _ |
| Bain (loss) on finance lease (Notes 17 and 38) | - | (812,842) | 2,324,434 |
| Gain on share swap (Note 15) | - | - | 772,247 |
| Other income (charges) (Note 36) | 44,391 | 14,747 | 81,052 |
| | (783,325) | 807,865 | 3,163,766 |
| NCOME BEFORE INCOME TAX | 2,093,844 | 2,690,143 | 4,969,713 |
| | | | |
| ROVISION FOR INCOME TAX (Note 37) | | | |
| Current | 306,296 | 179.943 | 305.577 |
| Current | 306,296 363,038 | 179,943 (46,474) | 305,577 1.027.952 |
| PROVISION FOR INCOME TAX (Note 37) Current Deferred | 306,296 363,038 669,334 | 179,943 (46,474) 133,469 | 305,577 1,027,952 1,333,529 |

(Forward)



| 2015 | Years Ended Decer 2014 | |
|------------------------|--|--|
| | | 201 |
| | | |
| | | |
| | | |
| | | |
| | | |
| ₽521.570 | Đ077 921 | (B 205.466 |
| | 1277,051 | (₽205,653 |
| | | |
| (87,998) | _ | |
| (((,,,,,,,,,))) | | _ |
| - | 1 559 847 | |
| | 1,000,047 | - |
| | | |
| _ | (1.559.847) | |
| | (1,000,017) | - |
| | | |
| _ | 1.573 | (8,560 |
| 433.572 | | (214,213 |
| | | (214,215) |
| | | |
| | | |
| 9,046 | (23.178) | 5,880 |
| (2,714) | | (1,764) |
| 6,332 | (16,224) | 4,116 |
| | | |
| 439,904 | 263,180 | (210,097) |
| | | |
| D1 964 414 | BO 010 05 4 | B2 426 007 |
| T 1,004,414 | £2,019,854 | ₽3,426,087 |
| | | |
| ₽1,186,460 | ₽2,202,253 | ₽3,639,853 |
| 238,050 | 354,421 | (3,669) |
| ₽1,424,510 | ₽2,556,674 | ₽3,636,184 |
| | ······································ | |
| ₽1.623.417 | ₽2 465 433 | ₽3,429,756 |
| | | (3,669) |
| | | ₽3,426,087 |
| | | ₽0.355 |
| | (2,714) 6,332 439,904 ₱1,864,414 ₱1,186,460 238,050 | (87,998) - - 1,559,847 - (1,559,847) - (1,559,847) - 1,573 433,572 279,404 9,046 (23,178) (2,714) 6,954 6,332 (16,224) 439,904 263,180 ₱1,864,414 ₱2,819,854 ₱1,864,414 ₱2,202,253 238,050 354,421 ₱1,424,510 ₱2,556,674 ₱1,623,417 ₱2,465,433 240,997 354,421 ₱1,864,414 ₱2,819,854 |

See accompanying Notes to Consolidated Financial Statements.

- 2 -

BELLE CORPORATION AND SUBSIDIARIES CONSOLIDATED STATEMENTS OF CHANGES IN EQUITY FOR THE YEARS ENDED DECEMBER 31, 2015, 2014 AND 2013 (Amounts in Thousands)

| Total Equity P20,207,084 | (1,219,13) 337,805 (231,696) (21,192) 2,073 5,334,516 | 254,661 - - (1,138,283) |
|--|--|--|
| Non-controling Interests \$787,795 | (257,161) 665,879 (231,696) 1,704,136 1,704,136 | 539,595 (1,896,027) |
| 10.ai | (961,972) (328,074) (21,192) 3.830,380 (55,288) | (304,934) 1,8%,027 (1,138,283) |
| Retained Earnings (N ote 27) 94,533,666 | | |
| Excess of Cost over Net Asset Value of an Inverment (Note 20) | | |
| f the Parent Transactions with Non- Controlling Interests | (961,972) 3,830,380 (55,288) | (304,934) 1,896,027 (1,138,283) |
| Attributable to Equity Holders of the Parent Share in Other Reserves In (Lorse) on Available for Sale Remeasurement Financial of Pension Transa Assets (Expense) on the Assets (Expense) on the Assets (Expense) on the Asset (Remeasurement P12,488 P8,898 | | |
| A tributable Share in Urrealized Urrealized Available for-sale Francial Assets of Assets P12,488 | | |
| Unrealized Gam on Avaiable- Kor-Sale Financial Assets - net (Note 16) | | |
| Cort of Parent Courpary Courpary Courpary Courpary Shares Held by Shåristie (Mote 3) (Mote 3) (1,000,000) | (328,074) (21,192) 2,073 | |
| Equity Share in Cost of Parent Company Shares Held by Associates (P2,501) | | |
| Additional Ped-in Capital #5,503,731 | | |
| Common Stock (Note 27) - | | |
| Preferred Stores 3 and 27) (Notes 3 and 27) (1.000,000) | | |
| Bakartos at Desember 31, 2013 Caucellación of <u>preferered</u> ato <u>ix (Note 3)</u> Caucellación of atraces PEC. | Acquisition of subsidiary accounted for under sequisition of subsidiary accounted for under sequisition of non-controlling interest in Acquisition of additional Parent Company autestigation Acquisition of additional Parent Company Parent Dynamy interest in PLC Disposal of Parent Company interest in PLC | oontrol (Note 3) Puert Company's additional subscription in PLC (Note 3) Transaction costs of acquisition and disposal of Unterest in subsidiaries (Note 3) (Forward) |

- 2 -

| Characterization Control | Petitive Control Additional Control Other Reserved Control Share field Control Non-control/ing | | | | | | | | Ab- D | | | | | | |
|---|--|---|---|----|------------------------------|--------------------------------|---------------------------|------------------------------|-------------------------------|------------|---------------------------------|------------|-------------|-----------------------|--------------|
| Performed Note 201 Cast of Cast of State Cast of Terrential Free tot in Cast of State Cast of Terrential Free tot in Cast of State Cast of Terrential Free tot in Cast of Openory Cast of Cast of Terrential Free tot in Cast of Openory Cast of Terrential Free tot in Cast of Terrentia Free tot in Cast of Terrential Free tot in Cast of Terrent in Cast of Terrential Free tot in Cast of Terrent | Function Case of an Cose of an Cose of Stock Case of Fermion Case of an Cose of Permion Case of Cose (Cose) Case of Cose (Cose) Case of Cose (Cose) Case of Cose (Cose) Cose of Cose (Cose) Case of Cose (Cose) Cose of Cose (Cose) Case of Cose (Cose) Cose of Cose (Cose) Cose (Cose) < | | | | | | | | | | | | | | |
| Performed (solution) Control Control of Periodic Structure (solution) Unrealized (control) Unrealized (contro) | Fertime Control Unrealized Unrealized Control Valuation Perform Common of Texation Control Valuation Control Valuation Note Stock Stock Stock Stock Stock Note | | | | | (| • | Share in | | | | | | | |
| Preferenci (soci) Common (soci) Preferenci (soci) Common (soci) Common (soci) <thcommon (soci) Common (soci) C</thcommon | $ \begin{array}{c c c c c c c c c c c c c c c c c c c $ | | | | Equity Share | Cost of Parent | Unrealized | Unrealized Gain (Lons) on | | | | | | | |
| Federed Social | Fedime Common Additional Stream Company and the fermional Excess of fermional Non-controlling | | | | in Cost | Company | Gain on | Available- | | | | | | | |
| Prifered StoorCommonAdditional RetainedStareer Hold Stareer HoldStareer HoldStareer Hold Stareer Hold | $ \begin{array}{c c c c c c c c c c c c c c c c c c c $ | | | | of Parent Company | Common and Preferred | Available- for-Sale | for-Sale Financial | Remeasurement | ŧ | Excess of | | | | |
| Note 27) (Note 27) (Note 27) (Note 27) Note 200 | | Preferred Stock | | Ad | Shares Held by Associates | Shares Held by Subsidiaries | Financial Assets - net | Assets 0f Associates | Income Income (Exnemes) | with Non- | Cost over Net Asset Value of | Retained | | | |
| P | \mathbf{F} | | | | (Note 15) | (Note 3) | (Note 16) | (Note 15) | (Note 39) | Interests | an investment (Note 20) | Eanings | | Non-controlling | |
| $ \begin{array}{c c c c c c c c c c c c c c c c c c c $ | $ \begin{array}{c ccccccccccccccccccccccccccccccccccc$ | | | | | a | A | | | | | (Note 2/) | 1 | Interests | Total Equity |
| $ \begin{array}{c ccccccccccccccccccccccccccccccccccc$ | $ \begin{array}{c ccccccccccccccccccccccccccccccccccc$ | | | | | | L | | * | d. | đ | đ. | a | 1176 611 | |
| reale 277,811 277,811 270,253 230,253 24,611 2 if asset 277,811 1,573 2,00,253 34,421 2 if asset 1,573 2,00,253 34,421 2 if asset 1,573 2,00,251 34,421 2 if asset 1,59,847 1,59,847 1,59,847 1,59,847 1,5 if be year 1,573 1,573 2,105,253 2,465,433 1,5 if be year 1,59,847 1,573 1,59,847 1,5 1,5 if be year 1,59,333 16,04,834 1,573 16,224 1,5 if be year 1,573 1,573 1,573 2,202,253 2,465,433 3,44,213 if be year 1,573 1,572 1,503,93 1,553,1363 1,553,1363 1,553,1363 1,553,1363 | reale 277,831 277,831 236,253 236,421 2 r 1 277,831 1,573 230,253 236,421 2 r 1 1 1 1 1 1 2 1 r 1 <th>Net income</th> <td></td> <td></td> <td></td> <td></td> <td></td> <td></td> <td>· · ·</td> <td>-</td> <td>,</td> <td>7158 20C)</td> <td>MAG BANK</td> <td>F1,103,044</td> <td>F1,1 65,644</td> | Net income | | | | | | | · · · | - | , | 7158 20C) | MAG BANK | F1,103,044 | F1,1 65,644 |
| 1 277,831 277,831 354,421 354,421 354,421 354,421 354,421 157,53 354,421 157,53 354,421 157,53 354,421 157,53 354,421 157,53 354,421 277,831 157,53 354,421 277,831 1 1 354,421 2 1 354,421 2 1 354,421 2 1 354,421 2 1 354,421 2 1 1 354,421 2 1 1 354,421 2 1 1 354,421 2 1 1 1 1 354,421 2 1 <td>1 277,831 277,831 277,831 277,831 354,421 1 2864 1</td> <th>Untealized onin (loss) on semilable-for sale</th> <td>1</td> <td>1</td> <td>I</td> <td>I</td> <td></td> <td>1</td> <td></td> <td></td> <td></td> <td>1 200 263</td> <td>1 40,041</td> <td>(74,611)</td> <td>(280,452)</td> | 1 277,831 277,831 277,831 277,831 354,421 1 2864 1 | Untealized onin (loss) on semilable-for sale | 1 | 1 | I | I | | 1 | | | | 1 200 263 | 1 40,041 | (74,611) | (280,452) |
| It asset 277,831 277,831 277,831 277,831 277,831 It asset 1,573 1,573 1,573 1,573 1,573 1,573 It asset 1,598,847 1,598,847 1,598,847 1,598,847 1,558,847 1,558,847 1,558,847 It be year 1,598,847 1,539,847 1,573 1,559,847 1,558,847 1,558,847 1,5 It be year 1,598,847 1,573 1,573 1,573 2,202,253 2,465,453 1,5 It be year 2,203,533 1,503,531 1,573 1,573 2,202,533 2,465,453 1,5 It be year 2,203,533 2,465,453 2,465,453 2,465,453 2,465,453 2,465,453 2,465,453 2,465,453 2,465,453 2,465,453 2,465,453 2,553,565 2,465,453 2,453 2,465,453 | it asset $277,801$ $277,801$ $277,801$ $277,801$ $277,801$ $277,801$ $1,573$ $ 1,576$ $ 1,576$ $ 1,576$ $ 1,576$ $ 1,576$ $ 1,576$ $ 1,576$ $ 1,576$ $-$ | futuricial assets - net (Note 16) | | | | | | | | | | 4,404,413 | 5 57,202,2 | 354,421 | 2,556,674 |
| f it asset it | f it asset it | Disposal of share in unrealized loss on | | 1 | 1 | | 152,117 | ' | I | I | : | I | 375 211 | | |
| if asset 1, 373 - 1, 573 - 1, 573 - 1, 573 - 1, 573 - 1, 573 - 1, 573 - 1, 573 - 1, 573 - 1, 574 - 1, 575 - 1, | it asset in asset incrions incrions inche <u>veur</u> | available-for-sale financial asset of | | | | | | | | | | | | ' | 277,831 |
| it asset in ass | it aset inversions inv | asvociate | | , | | | | 1 67.00 | | | | | | | |
| iteriolus (16,224) (16,224) (16,224) (16,224) (16,224) (16,224) (16,224) (16,224) (15,59,847) (15,59,847) (1,5 1,599,847) (1,599,847) (1,599,847) (1,599,847) (1,599,847) (1,599,847) (1,599,847) (1,599,847) (1,599,847) (1,5 tithe year | tevious (16,224) (16,224) (16,224) (16,224) (16,224) (16,224) (16,224) (16,224) (1,559,847) (1,558,847) (1,558,877) (1,558,877) (1,558,877) (1,558,877) (1,558,877 | Remeasurement loss of defined benefit - asset | | | • | • | 1 | 6/ 5,1 | 1 | 1 | 4 | | 1 573 | | |
| leriolus (16,224) (16,224) (16,224) (16,224) (15,274) (15 | iteriolus (16,224) (16,224) (16,224) (16,224) (15,39,847 (16,224) (1,59,847 (1,50,847 (1,59,847 | (liability) net | | 1 | | | | | | | | | | I | 1,573 |
| 1,559,847 1,559,847 - 1,559,847 - 1,559,847 - 1,559,847 - 1,559,847 - 1,559,847 - 1,559,847 - 1,559,847 - 1,559,847 - 1,559,847 - 1,559,847 - 1,559,847 - 1,559,847 - 1,559,847 - 1,559,547 - 2,77,351 - 1,579 - 2,505,539 - 2,202,523 - 2,465,453 - 354,421 - 2,305 - 2,202,523 - 2,465,453 - 354,421 - 2,305 - 2,202,523 - 2,465,453 - 3,54,421 - 2,305 - 2,202,523 - 2,465,453 - 3,54,421 - 2,359 - 2,202,523 - 2,202,523 - 2,465,453 - 3,54,421 - 2,77,350 - 2,202,523 - 2,465,453 - 3,54,421 - 2,77,350 - 2,202,523 - 2,465,453 - 3,54,421 - 2,77,350 - 2,202,523 - 2,202,523 - 2,465,453 - 3,54,421 - 2,77,350 - 2,202,523 - 2,202,523 - 2,465,421 - 2,77,350 - 2,202,523 - 2,465,421 - 2,357,40 - 2,17,350 - 2,202,520 - 2,202,523 - 2,57,40 - 2,77,45 - 2,70,45 - 2,70,45 - 2,70,45 - 2,757,45 - 2,757,45 - 2,77,55 - 2,77,55 | 1,559,847 1,559,847 1,559,847 the year (1,559,847) (1,559,847) P. P10,559,387 2202,323 P. P10,559,387 P11,061 P. P10,559,387 P15,501 | Fair value change due to recovery of previous | | | | | | | (16,224) | | I | I | (16.324) | | 1000 |
| L, J. Sto, Sto 7 the year P. P10, S59, 382 P5503, 731 (P1, 604, 824) P14, 061 (P1, 524) P14, 061 (P1, 524) P222, 040 P5530, 724 P24, 923, 265, 920 P223, 040 P2, 833, 265 P22, 265, 265 P223, 2465, 165 P223, 165 P223, 165 P223, 165 P223, 165 P233, | 1,559,847 - 1,559, | utipairm ent | | | | | 1 520 047 | | | | | | | ı | (10,224) |
| the year P. P10,599,382 P5500,731 (P2,501) (P1,604,824) P14,061 (P7,320) P3265,930 P2265,930 P2,455,078 P2,437,618 P2,833,265 P2 | rthe year - P10,559,583 P5503,731 (P1,604,824) - (1,559,847) - (16,224) - (16 | Recycling of fair value change due to | | | • | | 1 90,60 0,1 | , | I | I | ı | I | 1550 847 | | |
| овя) ботсле <u>P. #10,559,388 #5500,731 (#2,501) (#1,604,824) #87,046 #14,061 (16,224) 2565,930 #252,040 #5,500,738 #24,597,618 #2,831,265 #</u> | ose) for the year - (1,539,847) - (1,539,847 | cancellation of Swap Agreement | | | | | | | | | | | | • | 1,559,847 |
| ow) for the year – P10,59,383 P5,503,731 (P2,501) (P1,604,824) P87,046 P14,061 (P7,326) P3,265,930 P2,2,040 P6,530,078 P2,4,375 P3,432,3 P2,4,373 P4,553 P2,4,373 P4,553 P | (1,539, βrithe year - 277,831 1,573 (16,224) - 277,831 2,573 (16,224) - (1,539,42) - (1,539,47) | (Notes 16 and 41) | | | I | I | (1 559 847) | | | | | | | | |
| P- P10,559,383 P5,503,731 (P2,301) (P1,604,824) P87,046 P14,661 (P2,326) P222,040 P6,530,078 P24,5618 P2,833,255 P2,200,233 2,465,453 3,54,421 | P. P10,559,383 P5,503,731 (P2,501) (P1,604,824) P87,046 P14,061 (P7,326) P3,265,930 P525,040 P54,536 334,421 P5,333,354,421 P7,326) P3,255,930 P525,040 P54,597,618 P2,833,363 P5 | | | 1 | 1 | , | 777 831 | 1 6 1 1 | 115 0.01 | | - | , | (1,559,847) | | (1 550 0 MT) |
| 4 14,001 11,000 122,000 122,000 122,000 122,000 124,001 100,000 11,000 122,000 125,000 1 | 14,001 F1,326) F3,265,930 F2,20,078 F2,597,618 F2,337,421 F2,1326 F3,255,930 F2,230,078 F2,597,618 F2,837,618 F2,837,515 F2,837,345 | | | | (102 VEV) | VELO FOT LEU | 100,112 | 5/ C1 | (10,224) | 1 | ' | 2,202,253 | 2.465.433 | 107 720 | (1+9'200'1) |
| F2,633,203 | 507'500'LL | | | | (100'7-2) | (F1,004,524) | F8/,040 | F14,061 | (P7,326) | P3,265,930 | #2 52,040 | P6.530.078 | 819 205 FCH | 334,421 BA BAT DES | 2,819,854 |
| | | | | | | | | | | | | | | F2,035,205 | #27,430,88I |

Attributable to Equity Holders of the Parent

- 3 -

| Ref Same in the control of | Metricular Careford (Technic Nobio) Careford (Technic Nob | | | | | | | | | | | | | | | | |
|--|--|--------------------|------------|-------------|---------------------|-------------------------------------|--|-------------------------------------|---|---|---------------------------------------|---------------------------|----------------------------|----------------------|-------------|-----------------|--------------|
| m Additional Activativati Activativational Activati Activational Activational Acti | mutual Contention Visibility Excess of feature Non- one 29 P(30,73) P(30,73) P(4,82) P(30,73) P(4,82) P(30,73) P(4,72) Top Non- (56,66) 29 P(30,73) P(4,72) P(4,72) P(4,72) P(4,72) Top Non- (56,66) P(4,66) 20 P(30,73) P(4,72) P(4,72) P(4,72) P(4,72) Top P(4,66) 20,01 P(20,63) P(4,72) P(4,72) P(4,72) P(4,70) P(4,70) P(4,70) 20,01 | | | | | Equity Share in Cost | Cost of Parent Company | Unrealized Gain on | Saare m Unrealized Gain (Loss) on Available- | | | | | | | | |
| Display Cartan Valuation Arrentian Arr | Distriction Arreticities Arreticities </th <th></th> <th>Preferred</th> <th>Common</th> <th>Additional 5 1 5</th> <th>of Parent Company Shares Held</th> <th>Continon and Preferred Shares Held</th> <th>Available- for-Sale Financial</th> <th>for-Sale Financial Assets</th> <th>Share in Other Comprehensive Income of an</th> <th>Remeasuranent of Pension Income</th> <th>Transactions with Non-</th> <th>Excess of Cost over Net</th> <th></th> <th></th> <th></th> <th></th> | | Preferred | Common | Additional 5 1 5 | of Parent Company Shares Held | Continon and Preferred Shares Held | Available- for-Sale Financial | for-Sale Financial Assets | Share in Other Comprehensive Income of an | Remeasuranent of Pension Income | Transactions with Non- | Excess of Cost over Net | | | | |
| 0.0 P.5.00.731 (P.3.1.666) (P.4.0.527) P.1.062 (Cole 27) (| 30 P5501/31 (P731.666) (P562.31'5) P14.868 P20.966 (P73.97) P. Pero P11 Pro P11 <t< th=""><th></th><th>(Note 27)</th><th>(Note 27)</th><th>Capital Capital</th><th>Dy Associates (Note 15)</th><th>oy Subsidiaries (Note 3)</th><th>Assets - net (Note 16)</th><th>of Associates (Note 15)</th><th>Associate (Note 15)</th><th>(Expense)</th><th>Controlling</th><th>an Investment</th><th>K etamed Earnings</th><th></th><th>Non-controlling</th><th></th></t<> | | (Note 27) | (Note 27) | Capital Capital | Dy Associates (Note 15) | oy Subsidiaries (Note 3) | Assets - net (Note 16) | of Associates (Note 15) | Associate (Note 15) | (Expense) | Controlling | an Investment | K etamed Earnings | | Non-controlling | |
| 729,135 (1,085,236) F1,055 F1,755 F1,656,499 (P83,104) F1 729,135 (1,085,236) - | T23,155 (1,665,2356) F21,366 (P25,535) F1,722 F R695,613 F1,6576,499 - 723,155 (1,665,2356) - | | 000'000'Te | PI0.559.383 | P5 503 731 | (B71,1,606) | (355 C230) | 970 F F | | | (AC BOON) | Interests | (Note 20) | (Note 27) | Total | laterests | Total Equity |
| 729,105 (1,695,23.6) (366,061) 729,105 (1,695,23.6) (366,061) 222,010 252,010 252,010 222,011 232,010 252,010 222,011 232,010 252,010 222,011 232,010 252,010 222,011 232,010 252,010 222,011 232,010 252,010 222,011 232,010 252,010 222,011 232,010 252,010 222,011 232,010 252,010 222,011 232,010 252,010 222,011 232,010 252,010 222,011 232,010 252,010 222,011 233,013 243,013 222,011 24,013 243,013 222,011 24,013 243,016 222,011 24,013 243,016 222,011 24,013 243,016 222,011 24,013 243,016 222,011 24,013 243,016 222,011 24,013 243,016 222,011 24,013 243,016 | 729,155 (1,695,236) (966,061) - <td></td> <td></td> <td></td> <td></td> <td>(04011 C + 1)</td> <td>((), (*700-1)</td> <td>F14,005</td> <td>F20,386</td> <td>(#26, 393)</td> <td>P4,782</td> <td>a.</td> <td>đ</td> <td>P893,813</td> <td>F16,676,499</td> <td>(P53 104)</td> <td>201 502 305</td> | | | | | (04011 C + 1) | ((), (*700-1) | F14,005 | F20,386 | (#26, 393) | P4,782 | a. | đ | P893,813 | F16,676,499 | (P53 104) | 201 502 305 |
| 729.195 (1,695.236) | 729,195 (1,69,236) (966,061) 232,010 232,010 232,010 232,010 231,01 232,010 232,010 232,010 231,01 232,010 232,010 232,010 231,01 232,010 232,010 232,010 231,01 232,010 232,010 232,010 231,01 232,010 232,010 232,010 231,01 232,010 232,010 232,010 231,01 (205,633) (3,560) 4,116 2,553,3 231,01 (202,533) (3,560) 4,116 2,553,3 231,01 (919,075) 913,665 9,423,756 3,429,756 | any 1 meferred | | | | | | | | | | | | | | 10 10 × 1 | KC (C70/01-1 |
| - 729,195 (1,695,236) (966,061) - 252,010 255,010 255,010 - 252,010 255,010 255,010 - 27,055 - 27,055 | 729,105 (1,065,246) (966,061) | sociates and | | | | | | | | | | | | | | | |
| 32.040 23.040 23.040 23.041 23.040 23.040 23.041 23.040 23.040 23.041 23.040 23.040 23.041 23.040 23.040 23.041 23.040 23.040 23.041 23.040 23.040 23.041 23.040 23.040 23.041 23.040 23.040 23.041 24.056 41.16 24.051 24.050 41.16 24.051 24.051 24.056 24.148 84.888 8.553.1040 23.0401 (19.047) 26.060 24.148 84.533.040 84.19.419.280 24.151 (19.047) 24.155 25.0401 19.419.280 19.419.280 | 33 95.503731 232.040 232.040 232.040 33 943.566 36.3433 36.366.03 36.3433 33 95.30371 10.66 10.66 36.36.03 33 95.30371 (192.00) 10.66 10.69 | | ' | - | | 729,195 | (1,695,256) | (| , | 1 | | | | | | | |
| 232.040 352.040 352.040 232.041 352.040 352.040 232.041 352.040 352.040 232.041 363.053 344.563 232.041 363.053 344.563 232.041 363.053 344.563 232.041 363.053 344.563 232.041 363.053 344.563 232.041 363.053 344.563 232.041 363.053 344.563 232.041 363.053 344.563 232.041 343.565 343.566 232.041 743.1561 745.156 | 32.000 35.000 35.000 35.000 32.00 35.000 35.000 35.000 32.00 36.993 26,993 37.055 33.005 4.116 1.059.553 3.699.553 33.053 (3.500) 4.116 1.059.553 33.053 (3.500) 4.116 1.059.553 33.053 (3.500) 4.116 1.059.553 33.053 (9.500) 4.116 1.059.553 33.053 (9.500) 4.116 1.059.553 33.053 (9.500) 4.116 1.059.553 33.053 (9.500) 4.116 1.059.553 | wer net | | | | | | | | | | | | | (366,061) | | MEZ DE |
| 252.040 252.040 252.040 27.055 27.055 27.055 22.041 27.055 244,566 22.041 27.055 244,566 22.041 23.0503 (3.560) 22.041 23.0415 23.0533 23.0415 23.0533 3.055,6533 23.0415 4.116 2.010,0273 23.041731 (192,653) (3.560) 23.041731 (192,1531) (190,782) 23.041731 (192,1531) (192,756) 23.041731 (192,1531) (192,756) 23.041731 (192,151) (192,152) | 252.040 252.040 252.040 252.040 252.040 252.040 252.040 252.040 252.040 252.040 252.040 252.040 255.040 255.040 | ៅខេរា | | | | | | | | | | | | | | | 1200,0001 |
| 25.000 23.000 23.000 23.000 1 1 1 1 1 1 1 1 1 1 1 1 1 1 1 1 1 1 1 1 1 1 1 1 1 1 1 1 1 1 1 1 1 1 1 1 1 1 1 1 1 1 1 1 1 | 25.2.040 25.2. | | 1 | - | | • | I | I | , | 1 | | | | | | | |
| 662 26,193 27,055 27,055 7 165 26,193 26,193 7 16 16,59,853 3,659,853 1 16 16 16,59,853 1 16 16 210,007) 1 16 16 23,055 1 16 16 23,053 1 16 16 23,053 1 16 16 20,053 1 16 16 210,007 1 16 16 210,007 1 16 16 20,003 1 16 16,043 3,429,756 1 16 16,043 3,429,756 1 16 16 20,056 1 16 16,043 1 16 16,043 1 16 16,043 1 16 16,043 1 16,043 14,19,180 1 16,043 14,19,180 1 16,043 14,19,180 | | re un | | | | | | | | | | | 252,040 | ĩ | 252.040 | , | 0F0 654 |
| 562 26,313 26,313 27,055 27,055 7 16 16,39,853 3,639,853 3,44,568 8 7 116 16,59,853 3,639,853 3,639,853 3,699 7 116 16,59,853 3,639,853 3,639,853 3,699 7 116 16,59,853 3,639,853 3,639,853 3,699 844,566 14,19,485 116 16,593,33 3,429,756 3,429,756 10 (105,633) (8,560) 11,16 16,593,33 3,429,756 3,429,756 10 10 16 16,593,33 11,46 16,593,33 3,429,756 3,429,756 10 10 16 16,593,33 14,16,589 14,29,756 3,429,756 10 10,563,33 12,428 12,533,666 19,419,289 13,429,756 | | u austauoli and | | | | | | | | | | | | | | | |
| 562 26,393 - 27,055 - - - 27,055 - - - 27,055 - - - 26,393 - - - - - | 30 95,503,731 96,2 26,393 26,393 27,055 30 95,503,731 (8,560) 4,116 - 3,639,853 3,639,853 30 95,503,731 (8,560) 4,116 - 1,639,853 3,639,853 30 95,503,731 (8,560) 4,116 - - (210,097) 31 95,503,731 (8,560) 4,116 - - (210,097) 31 95,503,731 (8,560) 4,116 - - (210,097) 31 95,503,731 (8,560) 4,116 - - (210,097) 31 94,237,631) (8190,785) 91,2,488 8 98,588 8 96,586 | State | | | | | | | | | | | | | | | |
| | - - 662 26,393 - - 27,055 - - - - - - 27,055 - - - - - - 27,055 - - - - - - 27,055 - - - - - - 27,055 - - - - - - - - - - - - - - - - - - - - - - - - - - - - - - - - - - - - - - - - - - - - - - - - - - - - - - - - - - - - - - - - - - - - - - - - - - - - - - - - - - - | sale | | | | | | | | | | | | | | | |
| 662 26,193 662 26,193 27,055 7 7 7 7 7 7 7 | 37,055 562 26,393 26,393 27,055 27,055 20 4,116 1,659,853 3,659,853 3,659,853 20 205,653 (8,560) 4,116 1,659,853 3,659,853 20 205,653 (8,560) 4,116 1,659,853 3,659,853 21 205,653 (8,560) 4,116 1,659,853 3,429,756 23 45,563,731 (192,563) 16,560 1,116 1,429,756 23 45,563,731 (192,563) 16,560 1,116 1,429,756 23 45,563,731 (192,561) 16,192,780 1,12,488 1,16 | ets of | | | | | | | | | | | | | | | |
| 27,055 27,055 27,055 27,055 1 1 1 1 1 1 1 1 1 1 1 1 1 1 1 1 1 1 1 1 1 1 1 1 1 1 1 1 1 1 1 1 1 1 1 1 1 1 1 1 1 1 1 1 1 1 1 1 1 1 1 1 1 1 1 1 1 1 1 1 1 1 1 1 1 1 1 1 1 1 1 1 1 1 1 1 1 1 1 1 1 1 1 1 1 1 1 1 1 1 1 1 1 1 1 1 | 27,035 27,035 27,035 2 2 27,035 27,035 2 2 2 27,035 2 2 2 2 <t< td=""><td></td><td></td><td>,</td><td>,</td><td>ı</td><td></td><td></td><td>5</td><td></td><td></td><td></td><td></td><td></td><td></td><td></td><td></td></t<> | | | , | , | ı | | | 5 | | | | | | | | |
| 30 #5.503,731 (#2,201) (#2,237,631) (#19,419,289) 3,639,853 3,439,853 3,443,568 8,44,568 8,44,568 8,44,568 8,44,568 8,44,568 8,44,568 8,44,568 8,42,518 1,428,756 1,5669 3,45 30 #5.503,731 (#2,201) (#2,237,631) (#19,419,289 # #5,503,7040 #4,533,566 #19,419,289 #787,795 #00.70 | | dditional | | | | | | | 700 | 245,02 | | - | - | ŀ | 37 055 | | |
| | | ing interest | | | | | | | | | | | | | 2004 iz | | 27,055 |
| 36 94,563 3.69,853 3.699,853 3.669 3 33 P5,503,731 (P2,501) (P2,237,631) (P190,785) P12,488 P P8,858 P P2,32,040 P4,533,666 P19,419,289 P337795 P00 | 3 95.503,731 (10,503) (3,560) 4,116 1,639,853 3,639,853 3,639,853 20,007) 3 95.503,731 (10,237) (3,560) 4,116 1,639,853 3,429,756 3 95.503,731 (10,237) 1,16 1,639,853 3,429,756 3 95.503,731 (10,237) 1,16 1,639,853 3,429,756 | | 1 | ł | i | I | , | , | , | | | | | | | | |
| 3.639,853 3.639,853 3.639,853 3.639,853 3.639,853 3.669,853 3.669,853 3.7 - (210,097) - - (210,097) - 3.7 - (205,653) (8,560) - 4,116 - (210,097) 3.7 - - (205,653) (8,560) - 4,116 - 2,609,853 3.7 - - (205,653) (8,560) - 4,116 - - 3.7 - - - - - 3,639,853 3,429,756 (3,669) 3 3.7 - - - - - - - - 3,659,756 (3,669) 3 3.7 - - - - - - - - (3,669) 3 3.7 - - - - - - - - (3,669) 3 3.7 - - - - - - - - (3,669) 3 3.7 - - - - - - - - - - - - - - - <t< td=""><td>3 95.503,731 (P2,207,631) (8,560) 4,116 1,659,853 3,659,853 - (205,653) (8,560) 4,116 - 2,659,853 1,420,756 - (205,653) (8,560) - 4,116 - 1,659,853 3,429,756 - - (205,653) (8,560) - 4,116 - 1,659,853 3,429,756 - - - (205,653) (8,560) - 4,116 - 1,659,853 3,429,756 - - - (205,653) (8,560) - 4,116 - 1,659,853 3,429,756 - - - - - - 4,116 - - 1,629,556 - - - - - - 4,116 - - 1,629,576 - - - - - - 4,116 - - 1,629,576 - - - - - - - 1,166 - - - - - - - - 1,126 - - 1,129,580 - - - - - -</td><td></td><td>T</td><td>1</td><td></td><td></td><td>,</td><td>1</td><td> .</td><td></td><td></td><td></td><td></td><td></td><td>,</td><td>844 568</td><td>075 118</td></t<> | 3 95.503,731 (P2,207,631) (8,560) 4,116 1,659,853 3,659,853 - (205,653) (8,560) 4,116 - 2,659,853 1,420,756 - (205,653) (8,560) - 4,116 - 1,659,853 3,429,756 - - (205,653) (8,560) - 4,116 - 1,659,853 3,429,756 - - - (205,653) (8,560) - 4,116 - 1,659,853 3,429,756 - - - (205,653) (8,560) - 4,116 - 1,659,853 3,429,756 - - - - - - 4,116 - - 1,629,556 - - - - - - 4,116 - - 1,629,576 - - - - - - 4,116 - - 1,629,576 - - - - - - - 1,166 - - - - - - - - 1,126 - - 1,129,580 - - - - - - | | T | 1 | | | , | 1 | . | | | | | | , | 844 568 | 075 118 |
| | - (205,653) (8,560) 4,116 - - (210,697) - - (205,653) (8,560) - 4,116 - - 3,639,853 3,429,756 - - - (205,653) (8,560) - 4,116 - - 3,639,853 3,429,756 - - - (205,653) - 11,66 - - 3,639,853 3,429,756 - - - - - - - 3,639,853 3,429,756 - - - - - - - 3,639,853 3,429,756 - - - - - - - - 3,639,853 3,429,756 - - - - - - - - 3,639,856 9,419,739 - < | aviste | | | | | | | | | | I | | 3,639,853 | 3,639,853 | (3,669) | 1616 184 |
| . (210.097) . (205.653) (8.560) - 4,116 . 3,639,853 3,429,756 (3,669) 3 95.560,731 (192,267,631) (192,257,631) (192,257,631) 1429,756 (3,669) 3 15.10,101 (192,257,631) (192,257,631) (192,259 1438 144 1458 144,1513,666 1419,419,289 14787,795 1400 | 23 P 5.503,731 (P2.257,631) (P | , | ļ | , | , | - | - | (205, 653) | (8,560) | 1 | 4.116 | | | | | | |
| 23 P5.503,731 (P2.501) (P2.257,631) (P2.257, | 23 P 5.503,731 (P 2.201,631) (R .560) - (205,653) (R .560) 3.639,853 3.429,756 23 P 5.503,731 (P 2.201) (P 2.257,631) (P 190,785) P 12,488 P P 252,040 P4.533,666 P19,419,289 PV | a) for the | | | | | | | | | | | | | (210,097) | | (210,097) |
| 33 P5503,731 (P2,201) (P2,257,631) (P190,785) P12,488 P P8,898 P P2,252,040 P4,533,66 P19,419,289 P787,795 | 33 P 5,503,731 (P2,501) (P2,257,631) (P190,785) P12,488 P + P2520,040 P4,533,666 P19,419,289 PY | | - | | I | I | I | (205.653) | (U \$ \$ \$U) | | | | | | | | |
| 33 #5,203,731 (#2,501) (#2,257,631) (#190,785) #12,488 # # #8,898 F #222,040 #4,533,666 #19,419,289 P787795 | 33 ₱5,503,731 (₱2,501) (₱2,257,631) (₱190,785) ₱12,488 ₱- ₱8,898 ₱- ₱252,040 ₱4,533,666 ₱19,419,289 ₱7 | | | | | | | | (nor-in) | | 4,110 | ' | I | 3,639,853 | 3,429,756 | (3.669) | 3 476 087 |
| 56/28/28 697'615'512 000'000'-1 | | ** | 1,000,000 | FI0,559,383 | P5,5 03,731 | (P2,501) | (P2,257,631) | (P190,785) | F 12,488 | đ. | P8,898 | ai. | P252.040 | B4 513 666 | | | 100600 |
| | | | | | | | | | | | | | | 000,000,0 | F19,419,289 | P787,795 | P20,207,084 |

BELLE CORPORATION AND SUBSIDIARIES CONSOLIDATED STATEMENTS OF CASH FLOWS (Amounts in Thousands)

| | 2015 | Years Ended Decen | |
|---|-------------------|-------------------|-------------|
| CASH FLOWS FROM OPERATING ACTIVITIES | 2015 | 2014 | 201 |
| | | | |
| Adjustments for: | ₽2,093,844 | ₽2,690,143 | _ |
| Interest income on finance lesse (Note 20) | , -, | 12,090,143 | ₽4,969,71 |
| received of nontrade trability (NTate acc | (1,917,354) | (1.400.175) | |
| Depreciation and amortization (Notes 18, 19, 30, 31, 33 and 34) | 651,684 | (1,409,173) | (1.177,57) |
| and 34) | | 533,348 | - |
| Interest expense (Note 35) | 431,135 | 140,560 | _ |
| Loss (gain) on sale of: | 273,977 | 98,723 | 34,939 |
| Available-for-sale investments (Notes 16 and 36) Investments held for trading available of the sale of | • • • | 20,725 | 103,852 |
| Investments held for trading (Notes 16 and 36) | (90,342) | | - |
| Investments held for trading (Notes 10 and 36) Property and equipment QL (Notes 10 and 36) | (7,439) | (22.200) | _ |
| Property and equipment (Notes 18 and 36) Held to maturity in the second | 397 | (22,296) | - |
| Held-to-maturity investments (Note 36) | 0,7 | (451) | (72,026 |
| Amortization of discount on trade receivables | - | (31,353) | - |
| (Notes 11 and 29) | (56,768) | (0.0.5.) | |
| Unrealized mark-to-market gain on investments | (50,700) | (9,954) | (32,280) |
| here for trading (Note 36) | 42.464 | | |
| Unrealized foreign exchange loss - net | 43,464 | (34,206) | - |
| interest income (Note 35) | (36,135) | 7,619 | 86,167 |
| Equity in net earnings of associates (Note 15) | (34,470) | (29,979) | (56,112) |
| Dividend income (Note 29) | (27,340) | (117,190) | (119,940) |
| Pension costs (Notes 34 and 39) | (23,209) | (22,443) | |
| Provision for (reversal of): | 20,241 | 8.913 | 5,318 |
| Probable loss on other assets (Note 36) | ** * * - : | | _ |
| Doubtful accounts (Note 36) | (34,951) | 9,034 | 4,418 |
| Impairment loss on advances to associates (Note 36) | 32,437 | 5,492 | 352 |
| Impairment loss on investment in associates (Note 36) | - | 40 | - |
| Impairment loss on advances to related parties | (255) | - | |
| (Note 36) | | | |
| Gain from cancellation of Swap Agreement (Note 41) | - | - | 4.137 |
| Gain on significant acquisitions - net (Note 20) | | (1,219,133) | |
| Loss (gain) in finance lease (Notes 17 and 38) | - | (879,348) | _ |
| Gain on share swap (Note 15) | - | 812,842 | (2,324,434) |
| rking capital adjustments: | _ | _ | (772,247) |
| Decrease (increase) in: | | | (***=,=***) |
| Receivables | | | |
| | 895,944 | 1.266.829 | 2,552,727 |
| Real estate for sale | 92,456 | (361,769) | (690,941) |
| Club shares | (295,042) | 215,475 | 2,421 |
| Other assets | (68,012) | (1,782,994) | (331,509) |
| Decrease in trade and other current liabilities | (521,390) | (113,053) | (3,515,856) |
| cash generated from (used for) operations | 1,422,872 | (244,324) | (1,328,871) |
| Interest received | 34,470 | 44,929 | 1,214,806 |
| Income taxes paid | (272,151) | (123,397) | (325,601) |
| Contributions to the retirement fund (Note 39) | (15,000) | (15,000) | (10,310) |
| cash provided by (used in) operating activities | 1,170,191 | (337,792) | (449,976) |
| | | (351,174) | (|
| SH FLOWS FROM INVESTING ACTIVITIES | | | |
| enditures on investment properties (Note 17) | (2,171,854) | (2,605,824) | (977,326) |
| uisitions of: | (-) | (-,-,-,-,-) | (201,520) |
| Investment in associate (Note 15) | - | (413,272) | |
| Investments held for trading (Note 10) | (65,138) | (30,060) | |
| Property and equipment (Note 18) | (366,257) | (104,535) | (41,821) |
| ment of subscription (Note 15) | (3,675,000) | (| (. 1,021) |

(Forward)



| | <u> </u> | ears Ended Decem | ber 31 |
|--|--|--|-------------|
| Collection of advances from the OT of the | 2015 | 2014 | 2013 |
| Collection of advances from associate (Note 15) | ₽3,675,000 | ₽- | |
| Purchase consideration for acquisitions of subsidiaries. net | | | - |
| of cash acquired (Note 20) | - | (195,576) | _ |
| Proceeds from redemption of held-to-maturity investments | | 781,353 | _ |
| Proceeds from disposal of: | | | |
| Investments held for trading (Note 10) | 65,181 | 200,201 | _ |
| Available-for-sale financial assets (Note 16) | 308,515 | _ | _ |
| Property and equipment (Notes 18 and 36) | 20,037 | 572 | 76,294 |
| Interest paid - capitalized to investment properties (Note 17) | - | (80,285) | (111,023) |
| Decrease in: | | | (111,020) |
| Investments in and advances to associates and related parties | 56,140 | - | 463,014 |
| Escrow fund (Note 41) | - | - | 2.064,450 |
| Short-term investments | _ | _ | 965 |
| Dividends received (Note 29) | 23,209 | 22,443 | - |
| Net cash provided by (used in) investing activities | (2,130,167) | (2,424,983) | 1,474,553 |
| CASH FLOWS FROM FINANCING ACTIVITIES | | ······································ | |
| Payments of: | | | |
| Long-term debt and loans payable | (3.815 (35) | (1 012 450) | 15 050 000 |
| Interest - net of capitalized interest | (3,015,625) | (4,013,459) | (5.250,037) |
| Acquisition of Parent Company shares held | (273,977) | (98,723) | (135,586) |
| by a subsidiary (Note 27) | (146.021) | (21.102) | |
| Transaction costs of acquisition and disposal | (145,931) | (21,192) | - |
| of non-controlling interest (Note 3) | (10.040) | (1 120 202) | |
| Proceeds from: | (10,949) | (1,138,283) | 1 |
| Disposal of Parent Company interest in PLC | | | |
| without loss of control (Note 2) | | 5 574 516 | |
| Availment of loans and long-term debt (Notes 24 and 26) | 4 250 000 | 5,534,516 | 220.041 |
| Collection of subscriptions receivable | 4,250,000 | 7.050,000 | 229,941 |
| from non-controlling interest | 185,481 | 1,165,644 | - |
| Disposal of interest in Pacific Online without loss of control | | | |
| (Note 3) | 2,744 | 254,661 | |
| ABLGI advance (Note 26) | 780,000 | _ | 4.000,000 |
| Disposal of Parent Company shares held by a subsidiary | | 2,073 | - |
| Dividends paid | (3,039,387) | (280,452) | ~ |
| Acquisition of treasury shares (Note 27) | (134,442) | - | - |
| Acquisition of non-controlling interest (Note 27) | (74,909) | (231,696) | - |
| ncrease (decrease) in: | | | |
| Nontrade liability | (377,883) | (292,092) | - |
| Advances from related parties | (2,479) | (2,272) | (105,791) |
| Obligations under finance lease | 25,706 | 118 | - |
| Installment payable | (952) | (2,336) | • |
| Net cash provided by (used in) financing activities | (1,832,603) | 7,926,507 | (1,261,473) |
| EFFECT OF EXCHANGE RATE CHANGES | | | |
| ON CASH AND CASH EQUIVALENTS | 36,135 | (7,619) | (12,419) |
| | ······································ | <u></u> | ······ |
| NET INCREASE (DECREASE) IN CASH | | | |
| AND CASH EQUIVALENTS | (2,756,444) | 5,156,113 | (249,315) |
| CASH AND CASH EQUIVALENTS | | | |
| AT BEGINNING OF YEAR | 6,326,509 | 1,170,396 | 1,419,711 |
| | | | |
| CASH AND CASH EQUIVALENTS AT END OF YEAR (Note 9) | ₽3,570,065 | ₽6,326,509 | ₽1,170,396 |
| AL BIND OF LEAK (1000 7) | 10,070,000 | | ,, |

See accompanying Notes to Consolidated Financial Statements.



BELLE CORPORATION AND SUBSIDIARIES NOTES TO CONSOLIDATED FINANCIAL STATEMENTS

1. General Information

Corporate Information

Belle Corporation ("Belle" or "Parent Company") is a stock corporation organized in the Philippines on August 20, 1973 and was listed at the Philippine Stock Exchange (PSE) on February 2, 1977. The businesses of Belle, direct and through subsidiaries and associates, include mainly real estate development, principally in the high-end leisure property market, gaming and various investment holdings.

The registered office address of Belle is 5th Floor, Tower A, Two E-Com Center, Palm Coast Avenue, Mall of Asia Complex, CBP-1A, Pasay City.

<u>Authorization of the Issuance of the Consolidated Financial Statements</u> The accompanying consolidated financial statements were authorized for issue in accordance with a resolution of the Board of Directors (BOD) on February 29, 2016.

2. Basis of Preparation and Statement of Compliance

Basis of Preparation

The consolidated financial statements have been prepared on a historical cost basis, except for investments held for trading and available-for-sale (AFS) financial assets which have been measured at fair value (see Notes 10 and 16). The consolidated financial statements are presented in Philippine peso, the Parent Company's functional and presentation currency, and all values are rounded to the nearest thousands, except when otherwise indicated.

Statement of Compliance

The consolidated financial statements of the Company have been prepared in accordance with Philippine Financial Reporting Standards (PFRS).

Basis of Consolidation

The consolidated financial statements comprise the financial statements of the Parent Company and all of its subsidiaries (collectively referred to as "the Company") as at December 31, 2015 and 2014. Specifically, the Company controls an investee, if and only if, the Company has:

- Power over the investee (i.e., existing rights that give it the current ability to direct the relevant activities of the investee);
- Exposure, or rights, to variable returns from its involvement with the investee; and
- The ability to use its power over the investee to affect its returns.

When the Company has less than a majority of the voting and similar rights of an investee, the Company considers all relevant facts and circumstances in assessing whether it has power over an investee, including:

- The contractual arrangement with the other vote holders of the investee;
- Rights arising from other contractual arrangements; and
- The Company's voting rights and potential voting rights.



The Company re-assesses whether or not it controls an investee if facts and circumstances indicate that there are changes to one or more of the three elements of control. Consolidation of a subsidiary begins when the Company obtains control over the subsidiary and ceases when the Company loses control of the subsidiary. Assets, liabilities, income and expenses of a subsidiary acquired or disposed of during the year are included in the consolidated financial statements from the date the Company gains control until the date the Company ceases to control the subsidiary.

Profit or loss and each component of other comprehensive income (OCI) are attributed to the equity holders of the Parent Company and to the non-controlling interests, even if this results in the non-controlling interests having a deficit balance. When necessary, adjustments are made to the financial statements of subsidiaries to bring their accounting policies in line with the Company's accounting policies. All intra-group assets and liabilities, equity, income and expenses and cash flows relating to transactions between members of the Company are eliminated in full on consolidation.

A change in the ownership interest of a subsidiary, without loss of control, is accounted for as an equity transaction. If the Company loses control over a subsidiary, it derecognizes the related assets (including goodwill), liabilities, non-controlling interest and other components of equity while any resultant gain or loss is recognized in profit or loss. Any investment retained is recognized at fair value.

| | | | 2015 | | | 2014 | |
|--|------------|---------|-------------|-------|----------|------------|-------|
| | | Percent | age of Owne | rship | Percente | ge of Owne | rship |
| Subsidiaries | Industry | Direct | Indirect | Total | Direct | Indirect | Total |
| Belle Bay Plaza Corporation (Belle Bay Plaza)* | Investment | 100.0 | - | 100.0 | 100.0 | | 100.0 |
| Metropolitan Leisure and Tourism Corporation | | | | | | | |
| (MLTC)* | Investment | 100.0 | - | 100.0 | 100.0 | _ | 100.0 |
| Parallax Resources, Inc. (PRI)* | Investment | 100.0 | _ | 100.0 | 100.0 | | 100.0 |
| SLW Development Corporation (SLW)* | Investment | 100.0 | - | 100.0 | 100.0 | | 100.0 |
| Belle Grande Resource Holdings Inc. | Investment | 90.0 | _ | 90.0 | 90.0 | | 90.0 |
| Premium Leisure Corp. (PLC) (formerly Sinophil | | | | | 2010 | | 20.0 |
| Corporation) and Subsidiaries: | Gaming | 78.7 | 1.0 | 79.7 | 78.7 | 0.3 | 79.0 |
| PremiumLeisure and Amusement Inc. (PLAI) | Gaming | - | 100.0 | 100.0 | - | 100.0 | 100.0 |
| Foundation Capital Resources Inc.* | Investment | _ | 100.0 | 100,0 | | 100.0 | 100.0 |
| Sinophil Leisure and Resorts Corporation* | Investment | | 100.0 | 100.0 | | 100.0 | 100.0 |
| Pacific Online Systems Corporation | | | | | | | |
| (Pacific Online) and Subsidiaries: | Gaming | - | 50.1 | 50.1 | 16.6 | 35.3 | 51.9 |
| Loto Pacific Leisure Corporation (LotoPac |)Gaming | | 100.0 | 50.1 | _ | 100.0 | 100.0 |
| Lucky Circle Corporation (LCC) | Gaming | _ | 100.0 | 50.1 | | 100.0 | 100.0 |
| Total Gaming Technologies, Inc. (TGT1) | Gaming | | 98.9 | 98.9 | | 98.9 | 98.9 |
| Falcon Resources Inc. (FRI) | Gaming | - | 100.0 | 100.0 | - | 100.0 | 100.0 |

The consolidated financial statements comprise the financial statements of Belle and the following subsidiaries that it controls:

*Non-operating

The Company's subsidiaries are all incorporated in the Philippines.

The financial statements of the subsidiaries are prepared for the same reporting year as the Parent Company using consistent accounting policies.

Material Partly-owned Subsidiaries

Pacific Online

The non-controlling interests of Pacific Online are material to the Company. Non-controlling interest holds 48.1% as at December 31, 2014.



The summarized financial information of Pacific Online is provided below. This information is based on amounts before intercompany eliminations.

Summarized Consolidated Statement of Financial Position as at December 31, 2014:

| | 2014 |
|--|----------------|
| Total current assets | (In Thousands) |
| Total noncurrent assets | ₽1,771,169 |
| Total current liabilities | 580,392 |
| Total noncurrent liabilities | (458,632) |
| Total equity | (94,431) |
| and a second | ₽1,798,498 |
| Attributable to: | |
| Equity holders of the Parent | |
| Non-controlling interests | ₽803,723 |
| Total | 994,775 |
| an an ann an an an an ann an an an an an | ₽1,798,498 |

Summarized Consolidated Statement of Comprehensive Income for the year ended December 31, 2014:

| 2014 |
|--------------------------------------|
| (In Thousands) |
| ₽1,030,329 (635,368) (151,903) |
| 243,058 (120,002) |
| 123,056 (11,564) |
| ₽111,492 |
| |
| ₽43,113 |
| <u>68,379</u> ₽111,492 |
| |

Summarized Consolidated Statement of Cash Flows for the year ended December 31, 2014:

| | 2014 |
|---|----------------|
| | (In Thousands) |
| Operating | ₽502,535 |
| Investing | (187,764) |
| Financing | (5,445) |
| Net increase in cash and cash equivalents | ₽309,326 |



Dividends paid to non-controlling interests in 2014 amounted to P74.6 million. On August 5, 2015, the remaining direct interest of the Parent Company in Pacific Online was sold to PLC. As a result of the transaction, the Company recognized additional non-controlling interests amounting to P190.2 million and a credit to "Other reserves - transactions with non-controlling interest" amounting to P190.2 million in the equity section of the 2015 consolidated statement of financial position, gross of transactions costs amounting to P10.9 million. Accordingly, the non-controlling interests attributable to Pacific Online are already included in the non-controlling interests attributable to PLC as at December 31, 2015.

PLC

The non-controlling interests of PLC are material to the Company. Non-controlling interests hold 20.9% and 21.0% as at December 31, 2015 and 2014.

The summarized financial information of PLC is provided below. This information is based on amounts before intercompany eliminations.

Summarized Consolidated Statements of Financial Position as at December 31, 2015 and 2014:

| 2015 | 2014 |
|----------------|--|
| (In Thousands) | |
| ₽3,147,209 | ₽3,035,433 |
| | 12,837,428 |
| , , | 83,953 |
| <i>,</i> | 1,048 |
| ₽15,889,258 | ₽15,787,860 |
| | |
| ₽12.762.884 | ₽13,949,372 |
| . , | 1,838,488 |
| ₽15,889,258 | ₽15,787,860 |
| | (In ₽3,147,209 13,294,789 440,574 112,166 ₽15,889,258 ₽12,762,884 3,126,374 |

Summarized Consolidated Statements of Comprehensive Income for the years ended December 31, 2015 and 2014:

| | 2015 | 2014 |
|-----------------------------------|-------------------------|--------------------|
| | (In Thousands) | |
| Revenue | ₽1,475,565 | ₽38,8 09 |
| Costs and expenses | (1,209,625) | (420,367) |
| Other income charges - net | 141,978 | 1,725,620 |
| Income before income tax | 407,918 | 1,344,062 |
| Provision for income tax | (184,763) | (5,117) |
| Net income | 223,155 | 1,338,945 |
| Other comprehensive income (loss) | (286,137) | 19,431 |
| Total comprehensive income (loss) | (₽62,982) | ₽1,358,376 |
| Attributable to: | | |
| Equity holders of the Parent | (P 216,401) | ₽1,072,334 |
| Non-controlling interests | 153,419 | 286,042 |
| Total | (₽62,982) | ₽ 1,358,376 |



Summarized Consolidated Statements of Cash Flows for the years ended December 31, 2015 and 2014:

| | 2015 | 2014 |
|---|------------------|--------------|
| Operating | (In Thousands) | |
| Investing | ₽ 970,611 | (₽383,598) |
| Financing | (1,805,245) | (11,020,891) |
| Net increase in cash and cash equivalents | (669,931) | 14,095,686 |
| | (₽1,504,565) | ₽2,691,197 |

In September and October 2014, Belle, its subsidiaries and affiliates sold a total of approximately 3.5 billion PLC shares in the secondary market increasing PLC's public float. These share sales reduced Belle's consolidated ownership in PLC to 24.9 billion shares or approximately 79.0%. This transaction is considered as a sale of interest in PLC without losing control, thus all of the related gains and related transaction costs were accounted for directly in equity. As a result of the sale, the Company recognized additional non-controlling interests amounting to P1,704.1 million and a credit to "Other reserves - transactions with non-controlling interests" amounting to P3,830.4 million in the equity section of the 2014 consolidated statement of financial position pertaining to the proceeds from the sale, net of transaction costs.

3. Corporate Reorganization

On June 2, 2014, the BOD of the Parent Company approved the plan to transfer the gaming business and interests of Belle to PLC (the "Investment Plan") by authorizing the sale of the Parent Company's investments in PLAI and Pacific Online. PLAI is a grantee by PAGCOR of a License to operate integrated resorts, including casinos in the vicinity of Entertainment City.

On June 20, 2014, the Parent Company and PLC entered into a subscription agreement for 24,700,000,000 common shares of PLC at a subscription price of $\mathbb{P}0.369$ per share or a total subscription of $\mathbb{P}9,114.3$ million, thereby increasing the Company's ownership in PLC to 89.8%. Subscription payments were made by the Parent Company in July 2014. As a result, the Company recognized $\mathbb{P}1,896.0$ million adjustment to non-controlling interests. Transaction costs amounting to $\mathbb{P}54.0$ million were charged to "Other reserves - transactions with non-controlling interests" in the equity section of the 2014 consolidated statement of financial position. The Company's consolidated interest in PLC was subsequently reduced by the sale of approximately 3.5 billion shares in PLC in the secondary market (see Note 2).

On July 22, 2014, Belle and PLC executed a Deed of Sale of Shares for the sale of 100% ownership interest in PLAI by Belle to PLC for a consideration of P10,847.8 million. The transaction resulted in a P55.3 million adjustment to non-controlling interests in the Company's 2014 consolidated financial statements. Transaction costs amounting to P1,084.3 million were charged to "Other reserves - transactions with non-controlling interests" in the equity section of the 2014 consolidated statement of financial position.

On July 22, 2014, PLC executed several Deeds of Sale of Shares with Belle and certain of its subsidiaries for the acquisition of 101,668,953 common shares of Pacific Online at a subscription price of P15 per share, equivalent to 34.5% ownership interest in Pacific Online, for a total consideration of P1,525.0 million. This resulted to a decrease in the Parent Company's direct ownership interest in Pacific Online to 16.2% immediately after the sale. The transactions resulted in a P304.9 million adjustment to non-controlling interests.



Consistent with the decision for PLC to take on the gaming business, PLC was also authorized to sell to Belle its non-gaming related assets consisting of the following transactions, which were eliminated in the Company's consolidated financial statements:

- Membership shares in Tagaytay Midlands Golf Club, Inc. (TMGCI) for a consideration of
- A lot with gross area of 4,348 square meters located within the Aseana Business Park at the
- Manila Bay Reclamation Area for a consideration of #250.0 million; and Several parcels of land in The Parks at Saratoga Hills within the Tagaytay Midlands Complex

On July 22, 2014, Belle and PLC executed a Memorandum of Agreement for the redemption of 1,000,000,000 preferred shares by Belle for a cash consideration of ₱1,000.0 million.

4. Changes in Accounting Policies and Disclosures

The accounting policies adopted are consistent with those of the previous financial year except for the adoption of the following amendments to existing PFRS effective beginning January 1, 2015:

PAS 19, Employee Benefits - Defined Benefit Plans: Employee Contributions (Amendments), requires an entity to consider contributions from employees or third parties when accounting for defined benefit plans. Where the contributions are linked to service, they should be attributed to periods of service as a negative benefit. These amendments clarify that, if the amount of the contributions is independent of the number of years of service, an entity is permitted to recognize such contributions as a reduction in the service cost in the period in which the service is rendered, instead of allocating the contributions to the periods of service. The adoption of these amendments did not have any impact on the Company's consolidated financial statements since the Company's retirement plans are noncontributory.

Annual Improvements to PFRS (2010 to 2012 cycle)

The Annual Improvements to PFRS (2010 to 2012 cycle) contain non-urgent but necessary amendments to the following standards. Except as otherwise stated, the adoption of these amendments did not have a significant impact on the consolidated financial statements.

- PFRS 2, Share-based Payment Definition of Vesting Condition, is applied prospectively and clarifies various issues relating to the definitions of performance and service conditions which are vesting conditions, including:
 - A performance condition must contain a service condition
 - A performance target must be met while the counterparty is rendering service
 - A performance target may relate to the operations or activities of an entity, or to those of another entity in the same group
 - A performance condition may be a market or non-market condition
 - If the counterparty, regardless of the reason, ceases to provide service during the vesting period, the service condition is not satisfied.
- PFRS 3, Business Combinations Accounting for Contingent Consideration in a Business • Combination, is applied prospectively for business combinations for which the acquisition date is on or after July 1, 2014. It clarifies that a contingent consideration that is not classified as equity is subsequently measured at fair value through profit or loss whether or not it falls within the scope of PAS 39.





- PFRS 8, Operating Segments Aggregation of Operating Segments and Reconciliation of the Total of the Reportable Segments' Assets to the Entity's Assets, are applied retrospectively and clarify that:
 - An entity must disclose the judgments made by management in applying the aggregation criteria in the standard, including a brief description of operating segments that have been aggregated and the economic characteristics (e.g., sales and gross margins) used to assess whether the segments are 'similar'.
 - The reconciliation of segment assets to total assets is only required to be disclosed if the reconciliation is reported to the chief operating decision maker, similar to the required disclosure for segment liabilities.
- PAS 16, Property, Plant and Equipment: Revaluation Method Proportionate Restatement of Accumulated Depreciation, and PAS 38, Intangible Assets: Revaluation Method - Proportionate Restatement of Accumulated Amortization, is applied retrospectively and clarifies in PAS 16 and PAS 38 that the asset may be revalued by reference to the observable data on either the gross or the net carrying amount. In addition, the accumulated depreciation or amortization is the difference between the gross and carrying amounts of the asset.
- PAS 24, *Related Party Disclosures Key Management Personnel*, is applied retrospectively and clarifies that a management entity, which is an entity that provides key management personnel services, is a related party subject to the related party disclosures. In addition, an entity that uses a management entity is required to disclose the expenses incurred for management services.

Annual Improvements to PFRS (2011 to 2013 cycle)

The Annual Improvements to PFRS (2011 to 2013 cycle) contain non-urgent but necessary amendments to the following standards. Except as otherwise stated, the adoption of these amendments did not have a significant impact on the consolidated financial statements.

- PFRS 3, Business Combinations Scope Exceptions for Joint Arrangements, is applied prospectively and clarifies the following regarding the scope exceptions within PFRS 3:
 - Joint arrangements, not just joint ventures, are outside the scope of PFRS 3.
 - This scope exception applies only to the accounting in the financial statements of the joint arrangement itself.
- PFRS 13, *Fair Value Measurement Portfolio Exception*, is applied prospectively and clarifies that the portfolio exception in PFRS 13 can be applied not only to financial assets and financial liabilities, but also to other contracts within the scope of PAS 39.
- PAS 40, *Investment Property*, is applied prospectively and clarifies that PFRS 3, and not the description of ancillary services in PAS 40, is used to determine if the transaction is the purchase of an asset or business combination. The description of ancillary services in PAS 40 only differentiates between investment property and owner-occupied property (i.e., property, plant and equipment).



• PFRS 11, Joint Arrangements - Accounting for Acquisitions of Interests in Joint Operations (Amendments), require that a joint operator that is accounting for the acquisition of an interest in a joint operation, in which the activity of the joint operation constitutes a business, must apply the relevant PFRS 3 principles for business combinations accounting. The amendments also clarify that a previously held interest in a joint operation is not remeasured on the acquisition of an additional interest in the same joint operation while joint control is retained. In addition, a scope exclusion has been added to PFRS 11 to specify that the amendments do not apply when the parties sharing joint control, including the reporting entity, are under common control of the same ultimate controlling party.

The amendments apply to both the acquisition of the initial interest in a joint operation and the acquisition of any additional interests in the same joint operation and are prospectively effective for annual periods beginning on or after January 1, 2016, with early adoption permitted.

- PFRS 14, *Regulatory Deferral Accounts*, is an optional standard that allows an entity, whose activities are subject to rate-regulation, to continue applying most of its existing accounting policies for regulatory deferral account balances upon its first-time adoption of PFRS. PFRS 14 is effective for annual periods beginning on or after January 1, 2016. Since the Company is an existing PFRS preparer, this standard would not apply.
- PAS 1, *Presentation of Financial Statements Disclosure Initiative* (Amendments), are intended to assist entities in applying judgment when meeting the presentation and disclosure requirements in PFRS. They clarify the following:
 - That entities shall not reduce the understandability of their financial statements by either obscuring material information with immaterial information; or aggregating material items that have different natures or functions
 - That specific line items in the statement of income and OCI and the statement of financial position may be disaggregated
 - That entities have flexibility as to the order in which they present the notes to financial statements
 - That the share of OCI of associates and joint ventures accounted for using the equity method must be presented in aggregate as a single line item, and classified between those items that will or will not be subsequently reclassified to profit or loss.

Early application is permitted and entities do not need to disclose that fact as the amendments are considered to be clarifications that do not affect an entity's accounting policies or accounting estimates. The Company is currently assessing the impact of these amendments on its consolidated financial statements.

• PFRS 10, Consolidated Financial Statements, PFRS 12, Disclosure of Interests in Other Entities, and PAS 28, Investments in Associates and Joint Ventures - Investment Entities: Applying the Consolidation Exception (Amendments), clarify that the exemption in PFRS 10 from presenting consolidated financial statements applies to a parent entity that is a subsidiary of an investment entity that measures all of its subsidiaries at fair value and that only a subsidiary of an investment entity that is not an investment entity itself and that provides support services to the investment entity parent is consolidated. The amendments also allow an investor (that is not an investment entity and has an investment entity associate or joint



venture), when applying the equity method, to retain the fair value measurement applied by the investment entity associate or joint venture to its interests in subsidiaries. These amendments are effective for annual periods beginning on or after January 1, 2016. These amendments are not applicable to the Company since the Company is not an investment entity nor does it have investment entity associates.

Annual Improvements to PFRS (2012-2014 cycle)

The Annual Improvements to PFRS (2012-2014 cycle) are effective for annual periods beginning on or after January 1, 2016 and are not expected to have a material impact on the Company. They include:

- PFRS 5, Non-current Assets Held for Sale and Discontinued Operations Changes in Methods of Disposal, is applied prospectively and clarifies that changing from a disposal through sale to a disposal through distribution to owners and vice-versa should not be considered to be a new plan of disposal, rather it is a continuation of the original plan. There is, therefore, no interruption of the application of the requirements in PFRS 5. The amendment also clarifies that changing the disposal method does not change the date of classification.
- PFRS 7, *Financial Instruments: Disclosures Servicing Contracts*, requires an entity to provide disclosures for any continuing involvement in a transferred asset that is derecognized in its entirety. The amendment clarifies that a servicing contract that includes a fee can constitute continuing involvement in a financial asset. An entity must assess the nature of the fee and arrangement against the guidance for continuing involvement in PFRS 7 in order to assess whether the disclosures are required. The amendment is to be applied such that the assessment of which servicing contracts constitute continuing involvement will need to be done retrospectively. However, comparative disclosures are not required to be provided for any period beginning before the annual period in which the entity first applies the amendments.
- PFRS 7, Applicability of the Amendments to PFRS 7 to Condensed Interim Financial Statements (Amendments), is applied retrospectively and clarifies that the disclosures on offsetting of financial assets and financial liabilities are not required in the condensed interim financial report unless they provide a significant update to the information reported in the most recent annual report.
- PAS 19, *Employee Benefits Regional Market Issue Regarding Discount Rate*, is applied prospectively and clarifies that market depth of high quality corporate bonds is assessed based on the currency in which the obligation is denominated, rather than the country where the obligation is located. When there is no deep market for high quality corporate bonds in that currency, government bond rates must be used.
- PAS 34, Interim Financial Reporting Disclosure of Information 'Elsewhere in the Interim Financial Report, is applied retrospectively and clarifies that the required interim disclosures must either be in the interim financial statements or incorporated by cross-reference between the interim financial statements and wherever they are included within the greater interim financial report (e.g., in the management commentary or risk report).



Effective January 1, 2018

• PFRS 9, *Financial Instruments*, whose final version was issued in July 2014, reflects all phases of the financial instruments project and replaces PAS 39 and all previous versions of PFRS 9. The standard introduces new requirements for classification and measurement, impairment, and hedge accounting. PFRS 9 is effective for annual periods beginning on or after January 1, 2018, with early application permitted. Retrospective application is required, but comparative information is not compulsory. Early application of previous versions of PFRS 9 is permitted if the date of initial application is before February 1, 2015.

The adoption of PFRS 9 (2014 version) will have an effect on the classification and measurement of the Company's financial assets but will have no impact on the classification and measurement of the Company's financial liabilities. The adoption of the other phases of the project is not expected to have any significant impact on the Company's consolidated financial statements. The Company is currently assessing the impact of adopting this standard.

The following new standard and amendments issued by the IASB has not yet been adopted by the FRSC:

- International Financial Reporting Standard (IFRS) 15, Revenue from Contracts with Customers, was issued in May 2014 and establishes a new five-step model that will apply to revenue arising from contracts with customers. Under IFRS 15, revenue is recognized at an amount that reflects the consideration to which an entity expects to be entitled to in exchange for transferring goods or services to a customer. The principles in IFRS 15 provide a more structured approach to measuring and recognizing revenue. The new revenue standard is applicable to all entities and will supersede all current revenue recognition requirements under IFRS. Either a full or modified retrospective application is required for annual periods beginning on or after January 1, 2018, with early adoption permitted.
- IFRS 16, *Leases*, was issued in January 2016. Under the new standard, lessees will no longer classify their leases as either operating or finance leases in accordance with IAS 17. Rather, leases will apply the single-asset model, wherein lessees will recognize the assets and the related liabilities for most leases in their balance sheets and, subsequently, will depreciate the lease assets and recognize interest on the lease liabilities in their profit or loss. The accounting by lessors is substantially unchanged as the new standard carries forward the principles of lessor accounting under IAS 17. The accounting by lessors is substantially unchanged as the new standard carries forward the principles of lessor accounting under IAS 17. Lessors, however, will be required to disclose more information in their financial statements, particularly on the risk exposure to residual value. The new standard is effective for annual periods beginning on or after January 1, 2019, with early adoption permitted.

The Company is currently assessing the impact of IFRS 15 and IFRS 16 and plans to adopt the new and amended standards on their required effective dates once adopted locally.



6. Summary of Significant Accounting Policies

Fair Value Measurement

The Company measures financial instruments such as derivatives and non-financial assets such as investment properties, at fair value at each reporting date.

Fair value is the price that would be received to sell an asset or paid to transfer a liability in an orderly transaction between market participants at the measurement date. The fair value measurement is based on the presumption that the transaction to sell the asset or transfer the liability takes place either:

- In the principal market for the asset or liability; or
- In the absence of a principal market, in the most advantageous market for the asset or liability

The principal or the most advantageous market must be accessible by the Company.

The fair value of an asset or a liability is measured using the assumptions that market participants would use when pricing the asset or liability, assuming that market participants act in their economic best interest.

A fair value measurement of a non-financial asset takes into account a market participant's ability to generate economic benefits by using the asset in its highest and best use or by selling it to another market participant that would use the asset in its highest and best use.

The Company uses valuation techniques that are appropriate in the circumstances and for which sufficient data are available to measure fair value, maximizing the use of relevant observable inputs and minimizing the use of unobservable inputs.

All assets and liabilities for which fair value is measured or disclosed in the financial statements are categorized within the fair value hierarchy, described as follows, based on the lowest level of input that is significant to the fair value measurement as a whole:

Level 1 - Quoted (unadjusted) market prices in active markets for identical assets or liabilities

- Level 2 Valuation techniques for which the lowest level of input that is significant to the fair value measurement is directly or indirectly observable
- Level 3 Valuation techniques for which the lowest level of input that is significant to the fair value measurement is unobservable.

For assets and liabilities that are recognized in the consolidated financial statements on a recurring basis, the Company determines whether transfers have occurred between levels in the hierarchy by re-assessing categorization (based on the lowest level of input that is significant to the fair value measurement as a whole) at the end of each reporting period.

The Company's management determines the policies and procedures for both recurring and nonrecurring fair value measurements.

For the purpose of fair value disclosures, the Company has determined classes of assets and liabilities on the basis of the nature, characteristics and risks of the asset or liability and the level of the fair value hierarchy as explained above.

Fair value measurement disclosures are presented in Note 44.



Cash and Cash Equivalents

Cash includes cash on hand and in banks. Cash in banks earns interest at the prevailing bank deposit rates.

Cash equivalents are short-term, highly liquid investments that are readily convertible to known amounts of cash with original maturity of three months or less from date of acquisition and are subject to an insignificant risk of change in value.

Financial Assets

Date of Recognition of Financial Assets. The Company recognizes financial assets in the consolidated statement of financial position when it becomes a party to the contractual provisions of the instrument. Purchases or sales of financial assets that require delivery of assets within a time frame established by regulation or convention in the marketplace are recognized on settlement date, i.e., the date that an asset is delivered to or by the Company.

Initial Recognition and Measurement of Financial Assets. Financial assets are recognized initially at fair value plus, in the case of investments not at fair value through profit or loss (FVPL), transaction costs that are directly attributable to the acquisition of the financial asset.

Categories of Financial Assets. Financial assets, at initial recognition, are classified as financial assets at FVPL, loans and receivables, held-to-maturity (HTM) investments, AFS financial assets or as derivatives designated as hedging instruments in an effective hedge, as appropriate. The Company determines the classification of its financial assets at initial recognition and, where allowed and appropriate, re-evaluates such classification every financial reporting date.

As at December 31, 2015 and 2014, the Company has no derivatives designated as hedging instruments.

Financial assets at FVPL

Financial assets at FVPL include financial assets held for trading and financial assets designated upon initial recognition at fair value through profit or loss. Financial assets are classified as held for trading if they are acquired for the purpose of selling or repurchasing in the near term. Derivatives, including separated embedded derivatives, are also classified as held for trading unless they are designated as effective hedging instruments as defined by PAS 39.

The Company's financial assets held for trading consist of equity instruments in quoted shares of stock shown as shown under "Investments held for trading" account in the consolidated statements of financial position (see Note 10).

Loans and Receivables

Loans and receivables are non-derivative financial assets with fixed or determinable payments that are not quoted in an active market. These are not entered into with the intention of immediate or short-term resale and are not designated as financial assets at FVPL or AFS financial assets.

This category includes the Company's receivables, finance lease receivable, deposits, advances to associates, as shown under "Investments in and advances to associates" account in the consolidated statement of financial position, advances to related parties and guarantee bonds (see Notes 11, 14, 15 and 40).



HTM Investments

HTM investments are quoted non-derivative financial assets with fixed or determinable payments and fixed maturity that the Company has the positive intention and ability to hold to maturity. When the Company sells other than an insignificant amount of HTM financial assets, the entire category would be tainted and reclassified as AFS financial assets.

AFS Financial Assets

AFS financial assets include equity investments and debt securities. Equity investments classified as AFS are those that are neither classified as held for trading nor designated at fair value through profit or loss. Debt securities in this category are those that are intended to be held for an indefinite period of time and that may be sold in response to needs for liquidity or in response to changes in the market conditions. The Company designates financial instruments as AFS if they are purchased and held indefinitely and may be sold in response to liquidity requirements or changes in market conditions.

This category includes the Company's investments in quoted and unquoted equity securities shown under "Available-for-sale financial assets" account in the consolidated statements of financial position (see Note 16).

Subsequent Measurement. For the purposes of subsequent measurement, financial assets are classified in four categories: FVPL, Loans and Receivables, HTM Investments and AFS financial

. Financial assets at FVPL

> Financial assets at fair value through profit or loss are carried in the statement of financial position at fair value with net changes in fair value presented as part of "Other income (charges)" account in the consolidated statement of comprehensive income.

Loans and Receivables

Loans and receivables are subsequently measured at amortized cost using the effective interest rate (EIR) method less impairment. Amortized cost is calculated by taking into account any discount or premium on acquisition and fees or costs that are an integral part of the EIR. The EIR amortization is recognized in profit or loss. Gains and losses are recognized in profit or loss in the consolidated statement of comprehensive income when the loans and receivables are derecognized or impaired, as well as through the amortization process. The losses arising from impairment are recognized in the consolidated statement of comprehensive income.

HTM investments

These investments are subsequently measured at amortized cost using the EIR method, less impairment in value. Amortized cost is calculated by taking into account any discount or premium on acquisition and fees or costs that are an integral part of the EIR. The EIR amortization is included under "Interest income" account in the consolidated statement of comprehensive income. The losses arising from impairment are recognized in the consolidated statement of comprehensive income.



AFS Financial Assets

AFS financial assets are subsequently measured at fair value with unrealized gains or losses recognized as a separate component of other comprehensive income in the consolidated statement of comprehensive income and in the consolidated statement of changes in equity until the investment is derecognized or determined to be impaired, at which time, the cumulative gain or loss is recognized in profit or loss in the consolidated statement of comprehensive income.

AFS financial assets in equity instruments that do not have a quoted market price in an active market, or derivatives linked to such equity instruments are measured at cost because its fair value cannot be measured reliably.

The Company evaluates its AFS financial assets whether the ability and intention to sell such in the near term is still appropriate. When the Company is unable to trade these financial assets due to inactive markets and management's intent significantly changes to do so in the foreseeable future, the Company may elect to reclassify these financial assets in rare circumstances. Reclassification to loans and receivables is permitted when the financial asset meets the definition of loans and receivables and the Company has the intent and ability to hold these assets for the foreseeable future or maturity. The reclassification to HTM is permitted only when the Company has the ability and intent to hold until the financial asset matures accordingly.

For a financial asset reclassified from the AFS financial assets category, the fair value carrying amount at the date of reclassification becomes its new amortized cost and any previous gain or loss on that asset that has been recognized in other comprehensive income is amortized to profit or loss in the consolidated statement of comprehensive income over the remaining life of the investment using the effective interest method. Any difference between the new amortized cost and the expected cash flows is also amortized over the remaining life of the asset using the EIR method. If the asset is subsequently determined to be impaired, then the amount recorded in the consolidated statement of changes in equity is reclassified to the profit or loss in the consolidated statement of comprehensive income.

Where the Company holds more than one investment in the same security, these are deemed to be disposed of on a specific identification basis. Interest earned on holding AFS financial assets are reported as interest income using the effective interest rate. Dividends earned on holding AFS financial assets are recognized in profit or loss in the consolidated statement of comprehensive income when the right to receive payment has been established. The losses arising from impairment of such financial assets are recognized in profit or loss in consolidated statement of comprehensive income when the right to receive payment has been established. The losses arising from impairment of such financial assets are recognized in profit or loss in consolidated statement of comprehensive income.

Financial Liabilities

Date of Recognition of Financial Liabilities. The Company recognizes financial liabilities in the consolidated statement of financial position when it becomes a party to the contractual provisions of the instrument.

Initial Recognition of Financial Liabilities. Financial liabilities are recognized initially at fair value and in the case of other financial liabilities, net of directly attributable transaction costs.



Categories of Financial Liabilities. Financial liabilities are classified as financial liabilities at FVPL, other financial liabilities which are measured at amortized cost or as derivatives designated as hedging instruments in an effective hedge, as appropriate. The Company determines the classification of its financial liabilities at initial recognition and, where allowed and appropriate, re-evaluates such classification every financial reporting date.

As at December 31, 2015 and 2014, the Company has no financial liabilities as at FVPL and derivatives designated as hedging instruments.

Other financial liabilities are not held for trading or not designated as at FVPL upon the inception of the liability. This includes liabilities arising from operations (e.g., trade and other current

As at December 31, 2015 and 2014, this category includes the Company's loans payable, trade and other current liabilities (excluding customers' deposits, statutory payables and other liabilities to the government), nontrade liability, obligations under finance lease, installment payable and long-term debt (see Note 44).

Subsequent Measurement. After initial recognition, other financial liabilities are subsequently measured at amortized cost using the EIR method. Gains and losses are recognized in profit or loss in the consolidated statement of comprehensive income when the liabilities are derecognized as well as through the amortization process. Amortized cost is calculated by taking into account any discount or premium on acquisition and fees or costs that are an integral part of the EIR. The EIR amortization is recognized in profit or loss.

Offsetting of Financial Assets and Financial Liabilities

Financial assets and financial liabilities are offset and the net amount is reported in the consolidated statement of financial position if, and only if, there is a currently enforceable right to offset the recognized amounts and there is intention to settle on a net basis, or to realize the asset and settle the liability simultaneously.

"Day 1" Difference

Where the transaction price in a nonactive market is different from the fair value of other observable current market transactions in the same instrument or based on a valuation technique whose variables include only data from observable market, the Company recognizes the difference between the transaction price and fair value (a "Day 1" difference) in profit or loss in the consolidated statement of comprehensive income unless it qualifies for recognition as some other type of asset. In cases where unobservable data is used, the difference between the transaction price and model value is only recognized in profit or loss in the consolidated statement of comprehensive income when the inputs become observable or when the instrument is derecognized. For each transaction, the Company determines the appropriate method of recognizing the "Day 1" difference amount.

Classification of Financial Assets and Financial Liabilities Between Debt and Equity A financial asset and financial liability is classified as debt if it provides for a contractual obligation to:

- deliver cash or another financial asset to another entity; or
- exchange financial assets or financial liabilities with another entity under conditions that are potentially unfavorable to the Company; or
- satisfy the obligation other than by the exchange of a fixed amount of cash or another financial . asset for a fixed number of own equity shares.



If the Company does not have an unconditional right to avoid delivering cash or another financial asset to settle its contractual obligation, the obligation meets the definition of a financial liability.

Impairment of Financial Assets

The Company assesses at each reporting date whether there is any objective evidence that a financial asset or a group of financial assets is impaired. A financial asset or a group of financial assets is deemed to be impaired if, and only if, there is objective evidence of impairment as a result of one or more events that has occurred after the initial recognition of the asset (an incurred 'loss event') and that loss event has an impact on the estimated future cash flows of the financial asset or the group of financial assets that can be reliably estimated. Evidence of impairment may include indications that the debtors or a group of debtors is experiencing significant financial difficulty, default or delinquency in interest or principal payments, the probability that they will enter bankruptcy or other financial reorganization and where observable data indicate that there is a measurable decrease in the estimated future cash flows such as changes in arrears or economic conditions that correlate with defaults.

Financial Assets Carried at Amortized Cost. For financial assets carried at amortized cost, the Company first assesses whether objective evidence of impairment exists individually for financial assets that are individually significant, and individually or collectively for financial assets that are not individually significant. If there is objective evidence that an impairment loss has been incurred, the amount of the loss is measured as the difference between the asset's carrying amount and the present value of estimated future cash flows discounted at the financial asset's original effective interest rate. The carrying amount of the loss is recognized in profit or loss in the consolidated statement of comprehensive income. Interest income continues to be accrued on the reduced carrying amount based on the effective interest rate of the asset.

If it is determined that no objective evidence of impairment exists for an individually assessed financial asset, whether significant or not, the asset is included in a group of financial assets with similar credit risk characteristics and that group of financial assets is collectively assessed for impairment. Assets that are individually assessed for impairment and for which an impairment loss is or continues to be recognized are not included in a collective assessment of impairment.

The Company provides an allowance for loans and receivables which they deemed to be uncollectible despite the Company's continuous effort to collect such balances from the respective customers. The Company considers those past due receivables as still collectible if they become past due only because of a delay on the fulfillment of certain conditions as agreed in the contract and not due to incapability of the customers to fulfill their obligation. However, for those receivables associated with pre-terminated contracts, the Company directly writes them off from the account since there is no realistic prospect of future recovery.

If, in a subsequent period, the amount of the impairment loss decreases and the decrease can be related objectively to an event occurring after the impairment was recognized, the previously recognized impairment loss is reversed. Any subsequent reversal of an impairment loss is recognized in profit or loss in the consolidated statement of comprehensive income, to the extent that the carrying value of the asset does not exceed its amortized cost at the reversal date.

AFS Financial Assets. For AFS equity investments, the Company assesses at each reporting date whether there is objective evidence that an investment or a group of investments is impaired. The evidence of impairment for equity securities classified as AFS financial assets would include a significant or prolonged decline in fair value of investments below its cost. Where there is evidence of impairment, the cumulative loss - measured as the difference between the acquisition



cost and the current fair value, less any impairment loss on that financial asset previously recognized in the other comprehensive income - is removed from other comprehensive income and recognized in profit or loss in the consolidated statement of comprehensive income. Impairment losses on equity investments are not reversed through the profit or loss in the consolidated statement of comprehensive income. Increases in fair value after impairment are recognized directly in other comprehensive income in the consolidated statement of comprehensive income.

Financial Asset Carried at Cost. If there is objective evidence that an impairment loss on an unquoted equity instrument that is not carried at fair value because its fair value cannot be reliably measured, or on a derivative asset that is linked to and must be settled by delivery of such an unquoted equity instrument has been incurred, the amount of the loss is measured as the difference between the asset's carrying amount and the present value of estimated future cash flows discounted at the current market rate of return for a similar financial asset.

Derecognition of Financial Assets and Financial Liabilities

Financial Assets. A financial asset (or, where applicable, a part of a financial asset or part of a group of similar financial assets) is derecognized when:

- the Company's right to receive cash flows from the asset has expired; or
- the Company retains the right to receive cash flows from the asset, but has assumed an obligation to pay them in full without material delay to a third party under a "pass-through" arrangement; or
- the Company has transferred its right to receive cash flows from the asset and either (a) has transferred substantially all the risks and rewards of ownership of the assets, or (b) has neither transferred nor retained substantially all the risks and rewards of ownership of the asset, but has transferred control of the asset.

Where the Company has transferred its right to receive cash flows from an asset or has entered into a "pass-through" arrangement, and has neither transferred nor retained substantially all the risks and rewards of ownership of the asset nor transferred control of the asset, the asset is recognized to the extent of the Company's continuing involvement in the asset. In that case, the Company also recognizes an associated liability. The transferred asset and the associated liability are measured on a basis that reflects the rights and obligations that the Company has retained. Continuing involvement that takes the form of a guarantee over the transferred asset is measured at the lower of original carrying amount of the asset and the maximum amount of consideration that the Company could be required to repay.

Financial Liabilities. A financial liability is derecognized when the obligation under the liability is discharged or cancelled or has expired.

Where an existing financial liability is replaced by another from the same lender on substantially different terms, or the terms of an existing liability are substantially modified, such an exchange or modification is treated as a derecognition of the original liability and the recognition of a new liability, and the difference in the respective carrying amounts is recognized in profit or loss in the consolidated statement of comprehensive income.

Real Estate for Sale and Land Held for Development

Property acquired or being constructed for sale in the ordinary course of business, rather than to be held for rental or capital appreciation, is held as inventory and is measured at the lower of cost and net realizable value (NRV).



Cost includes land acquisition cost, amounts paid to contractors for construction, planning and design costs, costs of site preparation, professional fees, property transfer taxes, construction overheads and other related costs. Non-refundable commissions paid to sales or marketing agents on the sale of real estate units are expensed when incurred.

NRV is the estimated selling price in the ordinary course of the business, based on market prices at the reporting date and discounted for the time value of money if material, less costs to complete and the estimated costs of sale. The cost of inventory property recognized in profit or loss on disposal is determined with reference to the specific costs incurred on the property sold and allocation of any non-specific costs based on the relative size of the property sold. NRV in respect of land under development is assessed with reference to market prices at the reporting date for similar completed property, less estimated costs to complete construction and less an estimate of the time value of money to the date of completion.

Club Shares

Club shares are stated at the lower of cost and NRV. The cost of club shares sold is determined on the basis mainly of the actual development cost incurred plus the estimated development cost to complete the project based on the estimates as determined by the in-house engineers, adjusted with the actual costs incurred as the development progresses. NRV is the estimated selling price less estimated cost to complete and sell.

Investments in Associates

An associate is an entity in which the Company has significant influence and which is neither a subsidiary nor a joint venture. Significant influence is the power to participate in the financial and operating policy decisions of the investee, but is not control or joint control over those policies. The considerations made in determining significant influence or control are similar to those necessary to determine control over subsidiaries. Investments in associates are accounted for under the equity method. The carrying amount of the investment is adjusted to recognize changes in the Company's share of net assets of the associates since their respective acquisition dates. Goodwill relating to the associates is included in the carrying amount of the investments and is not tested for impairment individually.

Under the equity method, the investments in associates are initially recognized at cost.

The profit or loss in the consolidated statement of comprehensive income reflects the Company's share of the results of operations of the associates. When there has been a change recognized directly in the equity of the associates, the Company recognizes its share of any changes and discloses this, when applicable, as part of other comprehensive income and in the consolidated statement of changes in equity. Unrealized gains and losses resulting from transactions between the Company and the associates are eliminated to the extent of the interest in the associates.

The aggregate of the Company's share in income or loss of associates is shown on the face of the consolidated statement of comprehensive income. This is the income or loss attributable to equity holders of the associates and therefore is income or loss after tax and non-controlling interest in the subsidiaries of the associates.

If the Company's share of losses of an associate equals or exceeds the carrying amount of an investment, the Company discontinues including its share of further losses. After the Company's investment is reported at zero value, additional losses are provided for and a liability is recognized only to the extent that the Company has incurred legal or constructive obligations or made payments on behalf of the associate. If the associate subsequently reports profits, the Company resumes recognizing its share of those profits only after its share of the profits exceeds the share of net losses not recognized.



After application of the equity method, the Company determines whether it is necessary to recognize an additional impairment loss on the Company's investment in its associates. The Company determines at each reporting date whether there is any objective evidence that each of the investment in associates is impaired. If such evidence exists, the Company calculates the amount of impairment as the difference between the recoverable amount of the investment in associate and its carrying value and recognizes the loss against profit or loss in the consolidated statement of comprehensive income.

Upon loss of significant influence over the associate, the Company measures and recognizes any retained investment at its fair value. Any difference between the carrying amount of the investment in associates upon loss of significant influence and the fair value of the retained investment and proceeds from disposal is recognized in profit or loss in the consolidated statement of comprehensive income.

The financial statements of the associates are prepared for the same reporting period as the Parent Company. Where necessary, adjustments are made to bring the accounting policies in line with those of the Parent Company.

Investment Properties

Investment properties comprise of land and building under construction held to earn rentals or for capital appreciation or both. Property held under a lease is classified as investment property when the definition of an investment property is met. Investment property is measured initially at cost including transaction costs. Transaction costs include transfer taxes, professional fees for legal services and initial leasing commissions to bring the property to the condition necessary for it to be capable of operating. The carrying amount also includes the cost of replacing part of an existing investment property at the time that cost is incurred if the recognition criteria are met and excludes the costs of day to day servicing of an investment property. Subsequent to initial recognition, investment properties, except for land, are stated at amortized cost less impairment and accumulated depreciation, if any. Investment properties under construction are not depreciated until such time that the relevant assets are completed and become available for operational purpose.

Investment property is derecognized when either they have been disposed of or when the investment property is permanently withdrawn from use and no future economic benefit is expected from its disposal. Any gains or losses, which are the difference between the net disposal proceeds and the carrying amount of the investment property, on the retirement or disposal, are recognized in profit or loss in the consolidated statement of comprehensive income in the year of retirement or disposal.

Transfers are made to investment property when, and only when, there is a change in use, evidenced by ending of owner-occupation or commencement of an operating lease to another party. Transfers are made from investment property when, and only when, there is a change in use, evidenced by commencement of owner-occupation or commencement of development with a view to sale.

Business Combinations

Business combinations are accounted for using the acquisition method except for business combinations under common control in which an accounting similar to pooling of interest method is used. Business combinations under common control are those in which all of the combining entities or businesses are controlled by the same party or parties both before and after the business combination, and that control is not transitory. Under the acquisition method, the cost of an acquisition is measured as the aggregate of the consideration transferred, measured at acquisition



date fair value and the amount of any non-controlling interest in the acquiree. For each business combination, the acquirer measures the non-controlling interest in the acquiree either at fair value or at the proportionate share of the acquiree's identifiable net assets. Acquisition-related costs incurred are expensed and included in "General and administrative expenses" account in the consolidated statement of comprehensive income.

For accounting similar to pooling of interest method, the assets, liabilities and equity of the acquired companies for the reporting period in which the common control business combinations occur, and for any comparative periods presented, are included in the consolidated financial statements of the Company at their carrying amounts as if the combinations had occurred from the date when the acquired companies first became under the control of the Company. The excess of the cost of business combinations over the net carrying amounts of the assets and liabilities of the acquired companies is recognized under "Excess of cost over net asset value of an investment" account in the equity section of the consolidated statements of financial position.

When the Company acquires a business, it assesses the financial assets and liabilities assumed for appropriate classification and designation in accordance with the contractual terms, economic circumstances and pertinent conditions as at the acquisition date. This includes the separation of embedded derivatives in host contracts by the acquiree.

If the business combination is achieved in stages, any previously held equity interest is remeasured at its acquisition date fair value and any resulting gain or loss is recognized in profit or loss. It is then considered in the determination of goodwill.

Any contingent consideration to be transferred by the acquirer will be recognized at fair value at the acquisition date. Contingent consideration classified as an asset or liability that is a financial instrument and within the scope of PAS 39 is measured at fair value with changes in fair value recognized in profit or loss.

Goodwill

Goodwill acquired in a business combination is initially measured at cost being the excess of the aggregate of the consideration transferred and the amount recognized for non-controlling inter costs and any previous interest held over the net identifiable assets acquired and liabilities assumed. After initial recognition, goodwill is measured at cost less any accumulated impairment losses. If the fair value of the net assets acquired is in excess of the aggregate consideration transferred, the Company re-assesses whether it has correctly identified all of the assets acquired and all of the liabilities assumed and reviews the procedures used to measure the amounts to be recognized at the acquisition date. If the reassessment still results in an excess of the fair value of net assets acquired over the aggregate consideration transferred, then the gain is recognized in profit or loss as part of the consolidated statement of comprehensive income.

If the initial accounting for a business combination is incomplete by the end of the reporting period in which the combination occurs, the Company measures in its consolidated financial statements provisional amounts for the items for which the accounting is incomplete. During the measurement period, the Company retrospectively adjusts the provisional amounts recognized at the acquisition date to reflect new information obtained about facts and circumstances that existed as of the acquisition date and, if known, would have affected the measurement of the amounts recognizes additional assets or liabilities if new information is obtained about facts and circumstances that existed existed as of the acquisition date and, if known, would have resulted in the recognizes additional assets or liabilities if new information is obtained about facts and circumstances that existed as of the acquisition date and, if known, would have resulted in the recognition of those assets and liabilities as of that date. The measurement period ends as soon as the Company



receives the information it was seeking about facts and circumstances that existed as of the acquisition date or learns that more information is not obtainable. The measurement period does not exceed one year from the acquisition date.

For the purpose of impairment testing, goodwill acquired in a business combination is, from the acquisition date, allocated to each of the Company's cash generating units, or group of cash generating units that are expected to benefit from the synergies of the combination irrespective of whether other assets or liabilities of the acquiree are assigned to those units or group of units. Each unit or group of units to which the goodwill is so allocated:

- represents the lowest level within the Company at which the goodwill is monitored for internal management purposes; and
- is not larger than an operating segment or determined in accordance with PFRS 8, *Operating Segment*.

Impairment is determined by assessing the recoverable amount of the cash generating unit or group of cash generating units, to which the goodwill relates. Where the recoverable amount of the cash generating unit or group of cash generating units is less than the carrying amount, an impairment loss is recognized. Where goodwill forms part of a cash generating unit or group of cash generations within the unit is disposed of, the goodwill associated with the operation disposed of is included in the carrying amount of the operation when determining the gain or loss on disposal of operation. Goodwill disposed of in this circumstance is measured based on the relative values of the operation disposed of and the portion of the cash-generating unit retained. Impairment loss with respect to goodwill is not reversed.

Negative goodwill which is not in excess of the fair values of the acquired identifiable nonmonetary assets of subsidiaries and associates is charged directly to income.

Transfers of assets between commonly controlled entities are accounted for under historical cost accounting.

When business combination involves more than one exchange transaction (occurs in stages), each exchange transaction is treated separately by the Company, using the cost of transaction and fair value information at the date of each exchange transactions, to determine the amount of goodwill associated with that transaction. Any adjustment to fair value relating to the previously held interest is a revaluation and is accounted for as such.

When subsidiaries are sold, the difference between the selling price and the net assets plus goodwill is recognized in profit or loss.

Property and Equipment

Property and equipment, except land, are stated at cost net of accumulated depreciation and accumulated impairment losses, if any. Such cost includes of the cost of replacing part of the property and equipment and borrowing costs for long term construction projects if the recognition criteria are met. When significant parts of plant and equipment are recognized to be replaced at intervals, the Company depreciates them separately based on their specific useful lives. Likewise, when a major inspection is performed, its cost is recognized in the carrying amount of the property and equipment as a replacement if the recognition criteria are satisfied. All other repair and maintenance costs are charged against profit or loss in the consolidated statement of comprehensive income as incurred. Land is carried at cost net of accumulated impairment losses, if any.



Depreciation is computed using the straight-line method over the following estimated useful lives of the assets:

| Lottery equipment | 4-10 years or term of lease, |
|--|--|
| Leasehold improvements | whichever is shorter 15 years or the term of the lease, whichever is shorter |
| Machinery and equipment | 5 years |
| Condominium units and improvements | 17 years |
| Transportation equipment | 4–5 years or the term of the lease, whichever is shorter |
| Office furniture, fixtures and equipment | 5 years |

The residual values, useful lives and methods of depreciation of property and equipment are reviewed at each financial year-end and adjusted prospectively, if appropriate.

Construction-in-progress represents property and equipment under construction and is stated at cost. This includes cost of construction and other direct costs. Construction-in-progress is transferred to the related property and equipment when the construction or installation and related activities necessary to prepare the property and equipment for their intended use have been completed. Construction-in-progress is not depreciated until such time that assets are completed and available for use.

An item of property and equipment is derecognized upon disposal or when no future economic benefits are expected from its use or disposal. Any gain or loss arising on derecognition of the asset (calculated as the difference between the net disposal proceeds and the carrying amount of the asset) is included in profit or loss in the consolidated statement of comprehensive income in the year the asset is derecognized.

Fully depreciated property and equipment are retained in the accounts until they are no longer in use.

Intangible Assets

Intangible assets acquired separately are measured on initial recognition at cost. The cost of intangible assets acquired in a business combination is the fair value as at the date of acquisition. Following initial recognition, intangible assets are carried at cost less any accumulated amortization and accumulated impairment losses. Internally generated intangible assets, excluding capitalized development costs, are not capitalized and the related expenditure is reflected in the consolidated statement of comprehensive income in the year the expenditure is incurred.

The useful lives of intangible assets are assessed as either finite or indefinite. Intangible assets with finite lives are amortized over the useful economic life and assessed for impairment whenever there is an indication that the intangible asset may be impaired. The amortization period and the amortization method for an intangible asset with a finite useful life are reviewed at least at the end of each reporting period. Changes in the expected useful life or the expected pattern of consumption of future economic benefits embodied in the asset are considered to modify the amortization period or method, as appropriate, and are treated as changes in accounting estimates. The amortization expense on intangible assets with finite lives is recognized in the consolidated statement of comprehensive income in the expense category consistent with the function of intangible assets.



Intangible assets with indefinite useful lives are not amortized, but are tested for impairment annually, either individually or at the cash-generating unit level. The assessment of indefinite life is reviewed annually to determine whether the indefinite life continues to be supportable. If not, the change in the useful life from the indefinite to finite is made on a prospective basis.

Gains or losses arising from derecognition of an intangible asset are measured as the difference between the net disposal proceeds and the carrying amount of the asset and are recognized in the consolidated statement of comprehensive income when the asset is derecognized.

Other Assets

Other assets are stated at cost less accumulated impairment losses, if any are shown in the consolidated statement of financial position. The accounting policies specific to the related assets are as follows:

Creditable Withholding Tax (CWT). CWT is recognized by virtue of Republic Act No. 8424, also known as the Tax Reform Act of 1997, relative to the withholding on income subject to expanded and final withholding tax on compensation, value-added tax and other percentage taxes. CWT is recognized when the other party withheld certain taxes payable to the tax authority, and is reduced to the extent of that CWT which will not be realized through the use of an allowance account.

Instant Scratch Tickets, Spare Parts and Supplies. Instant scratch tickets, spare parts and supplies are included under "Other current assets" account in the consolidated statements of financial position. Instant scratch tickets are valued at cost, less any impairment loss. Spare parts and supplies are valued at the lower of cost and net realizable value. Cost, which includes all costs attributable to acquisition, is determined using the first-in, first-out method. Net realizable value of spare parts and supplies is its current replacement cost.

Impairment of Nonfinancial Assets (excluding Goodwill)

The Company assesses at each reporting date whether there is an indication that investments in associates, investment properties, property and equipment, intangible asset and other assets may be impaired. If any such indication exists and when annual impairment testing for an asset is required, the Company makes an estimate of the asset's recoverable amount. An asset's recoverable amount is the higher of an asset is or cash-generating unit's (CGU) fair value less costs to sell or and its value in use. The recoverable amount and is determined for an individual asset, unless the asset does not generate cash inflows that are largely independent of those from other assets or groups of assets. When the carrying amount of an asset or CGU exceeds its recoverable amount, the asset is considered impaired and is written down to its recoverable amount. In determining fair value less costs to sell, recent market transactions are taken into account. If no such transactions can be identified, an appropriate valuation model is used. These calculations are corroborated by valuation multiples and other available fair value indicators. In assessing value in use, the estimated future cash flows are discounted to their present value using a pretax discount rate that reflects current market assessments of the time value of money and the risks specific to the asset.

Any impairment loss is recognized in profit or loss in the consolidated statement of comprehensive income in those expense categories consistent with the function of the impaired assets.

For asset excluding goodwill, an assessment is made at each reporting date to determine as to whether there is any indication that previously recognized impairment losses no longer exist or have decreased. If such indication exists, the Company makes an estimate of the asset's or CGU's recoverable amount. A previously recognized impairment loss is reversed only if there has been a change in the assumptions used to determine the asset's recoverable amount since the last



impairment loss was recognized. The reversal is limited so that the carrying amount does not exceed its recoverable amount, nor exceed the carrying amount that would have been determined, net of depreciation, had no impairment loss been recognized for the asset in prior years. Such reversal is recognized in profit or loss in the consolidated statement of comprehensive income unless the asset is carried at revalued amount, in which case the reversal is treated as a revaluation

Equity

Capital stock is measured at par value for all shares issued. Incremental costs directly attributable to the issuance of new shares are shown in equity as a deduction from proceeds, net of tax. Proceeds and/or fair value of consideration received in excess of par value are recognized as additional paid-in capital.

Retained earnings represent the accumulated earnings of the Company, net of dividends declared

Treasury Shares

Treasury shares represent issued Parent Company shares which were subsequently repurchased. These are recorded at cost and shown in the consolidated statements of financial position as a deduction from equity.

Equity Share in Cost of Parent Company Shares Held by Associates

Equity share in cost of Parent Company common shares held by associates represents the amount that reduces the Company's "Investments in and advances to associates" account and equity balance by the Company's effective ownership in Parent Company common shares held by

Cost of Parent Company Common and Preferred Shares Held by Subsidiaries

Cost of Parent Company common shares held by subsidiaries are equity instruments which are reacquired (treasury shares) and are recognized at cost and deducted from equity. No gain or loss is recognized in the profit or loss in the consolidated statement of comprehensive income on the purchase, sale, issue or cancellation of the Company's own equity instruments. Any difference between the carrying amount and the consideration is recognized in other reserves.

Non-controlling Interest (NCI)

NCI represents the portion of profit or loss and the net assets not held by the Parent Company and are presented separately in the consolidated statements of comprehensive income and within equity in the consolidated statements of financial position, separately from total equity attributable to owners of the Parent Company. Any losses applicable to a non-controlling shareholder of a consolidated subsidiary in excess of the non-controlling shareholder's equity in the subsidiary are charged against the NCI even if this results in NCI having a deficit.

NCI represent the equity interest in PLC and Pacific Online not held by the Parent Company.

Revenue Recognition

Revenue is recognized to the extent that it is probable that the economic benefits will flow to the Company and the amount of the revenue can be reliably measured. Revenue is measured at the fair value of the consideration received or receivable, taking into account contractually defined terms of payment and excluding taxes or duty.



The Company assesses its revenue arrangements against specific criteria to determine if it is acting as principal or agent. Except for "Commission income," the Company has concluded that it is acting as a principal in all of its revenue arrangements. The following specific recognition criteria must also be met before revenue is recognized:

Interest Income. Interest income from trade receivables and finance lease receivables is recognized as the interest accrues using the effective interest rate, which is the rate that exactly discounts estimated future cash receipts through the expected life of the financial asset to the net carrying amount. Interest income from bank deposits is recognized as it accrues.

Revenue from Sale of Real Estate and Club Shares. Revenue from sale of real estate, which include the sale of lots and condominium units and club shares, are accounted for under the full accrual method of accounting. Under this method, revenue and cost is recognized when: (a) the collectibility of the sales price is reasonably assured; (b) the earnings process is virtually complete; and (c) the seller does not have a substantial continuing involvement with the subject properties.

Real estate sales, where the Company has material obligations under the sales contract to provide improvements after the property are sold, are accounted for under the percentage of completion method. Under this method, the gain on sale is realized as the related obligations are fulfilled and the units are completed, measured principally as a percentage of actual cost incurred to date over the total estimated project cost.

If none of the revenue recognition criteria are met, deposit method is applied until all the conditions for recording a sale are met. Pending recognition of sale, cash received from buyers is accounted as customers' deposits included under "Trade and other current liabilities" account in the consolidated statements of financial position.

Equipment Rental and Instant Scratch Ticket Sales. Income from equipment rental of central computer, communications equipment, including its accessories, lotto terminals, including the right to use the application software and manuals for the central computer system and terminals and draw equipment, as well as maintenance and repair fees are recognized based on a certain percentage of gross sales of the lessee's online lottery operations, as computed by the lessee in accordance with the agreement, or a fixed annual rental per terminal in commercial operations, whichever is higher.

Revenue from sale of instant scratch tickets is recognized when the significant risks and rewards of ownership of the Instant Scratch Tickets (tickets) have passed to the buyer and the amount of revenue can be measured reliably, net of all directly attributable costs and expenses.

Lease Income. Lease income arising from operating leases on investment properties is accounted for on a straight-line basis over the terms of the lease.

Revenue from Property Management. Revenue is recognized as services of providing utilities and maintenance are performed.

Gaming Revenue Share. Revenue representing monthly payments from MCE Leisure based on the performance of gaming operations of City of Dreams Manila integrated resort and casino is recognized when earned pursuant to an Operating Agreement.

Termination Income. Termination income is recognized when amount is actually collected.



Gain (Loss) on Finance Lease. Gain on finance lease pertains to the income arising from the difference between the fair value of an asset and its cost. Gain on finance lease is recognized when incremental economic benefit will flow to the entity and the amount can be measured reliably. Loss on finance lease pertains to a loss arising from the modification of cash flows.

Gain on Share Swap. Gain is recognized upon delivery of shares and upon confirmation of receipt by the other party.

Dividends. Revenue is recognized when the Company's right to receive the payment is established.

Commission Income on Sale of Real Estate Project of Related Party (presented under "Other revenue" account). Revenue is recognized when the related services are rendered. Commission is computed as a certain percentage of the net contract price of the sold real estate project of a related party.

Commission Income on Ticket Sales (presented under "Other revenues" account). Commission is recognized as a certain percentage of sales of PSCO lottery, sweepstakes, and instant scratch tickets.

Income from Forfeitures (presented under "Other income" account). This represents income from forfeitures of the deposits and, to a certain extent, installments from customers in the event of a default and/or from cancellations of sales. Revenue is recognized upon approval of cancellation.

Penalty (presented under "Other income" account). Penalty pertains to income from surcharges for buyers' default and late payments. Income is recognized when penalty is actually collected.

Other Income. Revenue is recognized when there is an incremental economic benefit, other than the usual business operations, that will flow to the Company and the amount of the revenue can be measured reliably.

Costs and Expense Recognition

Costs and expenses are decreases in economic benefits during the accounting period in the form of outflows or decrease of assets or incurrence of liabilities that result in decrease in equity, other than those relating to distributions to equity participants. Costs and expenses are recognized in profit or loss in the consolidated statement of comprehensive income on the basis of systematic and rational allocation procedures when economic benefits are expected to arise over several accounting periods and the association with income can only be broadly or indirectly determined; or immediately when expenditure produces no future economic benefits or when, and to the extent that, future economic benefits do not qualify, cease to qualify, for recognition in the consolidated statement of financial position as an asset.

Cost of real estate sold includes all direct materials and labor costs, and those indirect costs related to contract performance. When it is probable that the labor contract cost will exceed total contract revenue, the expected loss is recognized immediately. Changes in job performance, job conditions and estimated profitability, including those arising from contract penalty provisions and final contract settlements which may result in revisions to estimated costs and gross margins, are recognized in the year in which the revisions are determined. The cost of inventory recognized in profit or loss in the consolidated statement of comprehensive income upon sale is determined with reference to the specific costs incurred on the property, allocated to the saleable area based on relative size and takes into account the percentage of completion used for revenue recognition purposes.



Leases

The determination of whether an arrangement is, or contain, a lease is based on the substance of the arrangement at inception date. The arrangement is assessed for whether the fulfillment of the arrangement is dependent on the use of a specific asset or assets or the arrangement conveys a right to use the asset or assets, even if that right is not explicitly specified in the arrangement. A reassessment is made after inception of the lease only if one of the following applies:

- a.
- There is a change in contractual terms, other than a renewal or extension of the arrangement; b. A renewal option is exercised or extension granted, unless the term of the renewal or extension was initially included in the lease term;
- c. There is a substantial change to the asset or assets.

Where a reassessment is made, lease accounting shall commence or cease from the date when the change in circumstances gave rise to the reassessment for scenarios a, c or d and at the date of renewal or extension period for scenario b.

Company as a Lessee. Leases where the lessor retains substantially all the risks and benefits of ownership of the asset are classified as operating leases. Operating lease payments are charged against profit or loss in the consolidated statement of comprehensive income on a straight-line basis over the lease term.

Finance leases, which transfer to the Company substantially all the risks and rewards incidental to ownership of the leased item, are capitalized at the inception of the lease at fair value of the leased property or, of lower, at the present value of the minimum lease payments. Lease payments are apportioned between the finance charges and reduction of the lease liability so as to achieve a constant rate of interest on the remaining balance of the liability. Finance charges are recognized

Company as a Lessor. Leases where the Company does not transfer substantially all the risks and rewards of ownership of the asset are classified as operating leases. Rental income is recognized on a straight-line basis over the term of the lease. Initial direct costs incurred in negotiating an operating lease are added to the carrying amount of the leased asset and recognized over the lease term on the same bases as rental income. Contingent rents are recognized as revenue in the period in which they are earned.

Finance leases which transfer to the lessee substantially all the risks and benefits incidental to ownership of the leased item, are recorded as finance lease receivable measured at present value of the minimum lease payments. Lease payments from the lessee are apportioned between finance lease income and reduction of the lease receivable so as to achieve a constant rate of interest on the remaining balance of the receivable. Lease income is recognized under "Interest income on finance lease" account in the consolidated statements of comprehensive income.

The cost of the leased item is derecognized at inception of the lease. Cost includes estimated cost to complete the construction of a leased item and recognized as "Estimated liability on construction costs" separately shown in the consolidated statements of financial position and shall be settled based on actual billings from the contractors and adjusted upon completion of the construction. Any difference between the actual cost incurred and the estimated liability on construction costs are recognized in profit or loss.



Capitalization of Operating Lease. Where a building will be constructed on a land under operating lease, the operating lease costs that are incurred during the construction period may be capitalized as part of the construction cost of the building. Such lease costs are viewed as costs directly attributable to bringing the building to the location and condition necessary for it to be capable of operating in a manner intended by management. Lease costs are necessary and unavoidable costs of constructing the building, because without this lease, no construction could occur. Otherwise, this may be expensed outright.

Borrowing Costs

Borrowing costs directly attributable to the development of the Company's projects that necessarily take a substantial period of time to get ready for its intended use are capitalized as part of the cost of the investment property account in the consolidated statements of financial position. Capitalization of borrowing costs ceases when substantially all the activities necessary to prepare the asset for its intended use is complete. All other borrowing costs are expensed in the period they occur. Borrowing costs consist of interest and other costs that an entity incurs in connection with the borrowing of funds.

Pension Costs

The net defined benefit liability or asset is the aggregate of the present value of the defined benefit obligation at the end of the reporting period reduced by the fair value of plan assets adjusted for any effect of limiting a net defined benefit asset to the asset ceiling. The asset ceiling is the present value of any economic benefits available in the form of refunds from the plan or reductions in future contributions to the plan.

The cost of providing benefits under the defined benefit plans is actuarially determined using the projected unit credit method.

Defined benefit costs comprise the following:

- Service cost
- . Net interest on the net defined benefit liability or asset
- Remeasurements of net defined benefit liability or asset

Service costs which include current service costs, past service costs and gains or losses on nonroutine settlements are recognized as expense in profit or loss. Past service costs are recognized when plan amendment or curtailment occurs. These amounts are calculated periodically by independent qualified actuaries.

Net interest on the net defined benefit liability or asset is the change during the period in the net defined benefit liability or asset that arises from the passage of time which is determined by applying the discount rate based on government bonds to the net defined benefit liability or asset. Net interest on the net defined benefit liability or asset is recognized as expense or income in profit or loss.

Remeasurements comprising actuarial gains and losses, difference between interest income and return on plan assets and any change in the effect of the asset ceiling (excluding net interest on defined benefit liability) are recognized immediately in other comprehensive income in the period in which they arise. Remeasurements are not reclassified to profit or loss in subsequent periods.



Plan assets are assets that are held by a long-term employee benefit fund or qualifying insurance policies. Plan assets are not available to the creditors of the Company, nor can they be paid directly to the Company. Fair value of plan assets is based on market price information. When no market price is available, the fair value of plan assets is estimated by discounting expected future cash flows using a discount rate that reflects both the risk associated with the plan assets and the maturity or expected disposal date of those assets (or, if they have no maturity, the expected period until the settlement of the related obligations). If the fair value of the plan assets is higher than the present value of the present value of economic benefits available in the form of refunds from the plan or reductions in future contributions to the plan.

The Company's right to be reimbursed of some or all of the expenditure required to settle a defined benefit obligation is recognized as a separate asset at fair value when and only when reimbursement is virtually certain.

Actuarial valuations are made with sufficient regularity that the amounts recognized in the consolidated financial statements do not differ materially from the amounts that would be determined at the reporting period.

Foreign Currency-denominated Transactions and Translations

Transactions denominated in foreign currency are recorded in Philippine peso by applying to the foreign currency amount the exchange rate between the Philippine peso and the foreign currency at the date of transaction. Monetary assets and monetary liabilities denominated in foreign currencies are restated using the closing exchange rate at the reporting date. All differences are recognized in profit or loss in the consolidated statement of comprehensive income. Nonmonetary items measured in terms of historical cost in a foreign currency are translated using the exchange rates at the dates of initial transactions. Nonmonetary items measured at fair value in a foreign currency are translated using the exchange rates at the date when the fair value was determined.

Income Taxes

Current Income Tax. Current income tax assets and liabilities are measured at the amount expected to be recovered from or paid to the tax authority. The tax rates and tax laws used to compute the amount are those that are enacted or substantively enacted by the reporting date.

Deferred Income Tax. Deferred income tax is provided using the liability method on temporary differences at the reporting date between the tax bases of assets and liabilities and their carrying amounts for financial reporting purposes.

Deferred tax liabilities are recognized for all taxable temporary differences, except:

- Where the deferred tax liability arises from the initial recognition of goodwill or of an asset or liability in a transaction that is not a business combination that, at the time of the transaction, affects neither the accounting profit nor taxable profit or loss; and
- In respect of taxable temporary differences associated with investments in subsidiaries and associates and interests in joint ventures, where the timing of the reversal of the temporary differences can be controlled and by the parent, venture or investor, respectively, it is probable that the temporary differences will not reverse in the foreseeable future.



Deferred tax assets are recognized for all deductible temporary differences the carry forward benefits of unused tax credits from excess minimum corporate income tax (MCIT) over regular corporate income tax (RCIT) and net operating loss carryover (NOLCO) to the extent that it is probable that future taxable profit will be available against which the deductible temporary differences and carry forward benefits of unused tax credits and unused tax losses can be utilized except:

- where the deferred tax asset relating to the deductible temporary difference arises from the initial recognition of an asset or liability in a transaction that is not a business combination and, at the time of the transaction, affects neither the accounting profit nor taxable profit or loss; and
- in respect of deductible temporary differences associated with investments in subsidiaries and associates and interests in joint ventures, deferred tax assets are recognized only to the extent that it is probable that the temporary differences will reverse in the foreseeable future and taxable profit will be available against which the temporary differences can be utilized.

The carrying amount of deferred tax assets is reviewed at each reporting date and reduced to the extent that it is no longer probable that sufficient taxable profit will be available to allow all or part of the deferred tax assets to be utilized. Unrecognized deferred tax assets are reassessed at each reporting date and are recognized to the extent that it has become probable that future taxable profit will allow the deferred tax assets to be recovered.

Deferred tax assets and deferred tax liabilities are measured at the tax rates that are expected to apply in the year when the asset is realized or the liability is settled, based on tax rates and tax laws that have been enacted or substantively enacted as at the reporting date.

Deferred tax relating to items recognized in "Other comprehensive income" account are included in "Other comprehensive income" account in the consolidated statement of comprehensive income and not in profit or loss.

Deferred tax assets and deferred tax liabilities are offset, if a legally enforceable right exists to offset current tax assets against current tax liabilities and the deferred taxes relate to the same taxable entity and the same taxation authority.

Value-Added Tax (VAT)

Revenues, expenses and assets are recognized net of the amount of VAT except:

- where the VAT incurred on a purchase of assets or services is not recoverable from the taxation authority, in which case the VAT is recognized as part of the cost of acquisition of the asset or as part of the expense item as applicable; and
- receivables and payables that are stated with the amount of VAT included.

Tax benefits acquired as part of a business combination but not satisfying the criteria for separate recognition at that date should be recognized subsequently if new information about facts and circumstances changed. The adjustments would either be treated as a reduction to goodwill.

The net amount of VAT recoverable from, or payable to, the taxation authority is included as part of "Input VAT" under "Other current assets" account or "Output VAT payable" under "Trade payable and other current liabilities" account, respectively, in the consolidated statements of financial position.



- 32 -

Earnings Per Share (EPS)

Basic EPS is computed by dividing net profit or loss for the year attributable to common equity holders of the parent, after recognition of the dividend requirement of preferred shares, as applicable, by the weighted average number of issued and outstanding common shares during the year, after giving retroactive effect to any stock dividends declared during the year.

Diluted EPS is computed by dividing net profit or loss for the year attributable to common equity holders of the parent by the weighted average number of issued and outstanding common shares during the year plus the weighted average number of common shares that would be issued on conversion of all the dilutive potential common shares into common shares. The calculation of diluted EPS does not assume conversion, exercise, or other issue of potential common shares that would have an anti-dilutive effect on EPS.

As the Company has no dilutive potential common shares outstanding, basic and diluted EPS are stated at the same amount.

Operating Segments

For management purposes, the Company is organized into business units based on the nature of the products and services provided, with each segment representing a strategic business unit that offers different products.

Provisions

Provisions are recognized when the Company has a present obligation (legal or constructive) as a result of a past event; it is probable that an outflow of resources embodying economic benefits will be required to settle the obligation; and, a reliable estimate can be made of the amount of the obligation. When the Company expects some or all of a provision to be reimbursed, for example under an insurance contract, the reimbursement is recognized as a separate asset but only when the reimbursement is virtually certain. The expense relating to any provision is presented as part of profit or loss in the consolidated statement of comprehensive income, net of any reimbursement. If the effect of the time value of money is material, provisions are discounted using a current pretax rate that reflects, when appropriate, the risks specific to the liability. When discounting is used, the increase in the provision due to the passage of time is recognized as a finance cost.

Contingencies

Contingent liabilities are not recognized in the consolidated financial statements. They are disclosed in the notes to the consolidated financial statements unless the possibility of an outflow of resources embodying economic benefits is remote. Contingent assets are not recognized in the consolidated financial statements but are disclosed in the notes to consolidated financial statements when an inflow of economic benefits is probable.

Events after the Reporting Period

Post year-end events that provide additional information about the Company's financial position at the reporting period (adjusting events), if any, are reflected in the consolidated financial statements. Post year-end events that are not adjusting events are disclosed in the notes to consolidated financial statements when material.



7. Significant Accounting Judgments, Estimates and Assumptions

The preparation of the Company's consolidated financial statements requires management to make judgments, estimates and assumptions that affect the reported amounts of revenues, expenses, assets and liabilities and the accompanying disclosures and the disclosure of contingent liabilities. Uncertainty about these assumptions and estimates could result in outcomes that could require a material adjustment to the carrying amounts of the assets or liabilities affected in future periods.

Judgments

In the process of applying the Company's accounting policies, management has made the following judgments, apart from those involving estimations, which has the most significant effect on the amounts recognized in the consolidated financial statements:

Recognition of Revenue and Cost of Sale of Real Estate and Club Shares. Selecting an appropriate revenue recognition method for a particular sale transaction requires certain judgments based on sufficiency of cumulative payments by the buyer, completion of development and existence of a binding sales agreement between the Company and the buyer. The completion of development is determined based on actual costs incurred over the total estimated development costs reconciled with the engineer's judgment and estimates on the physical portion of contract work done if the development cost is beyond preliminary stage.

Revenue and cost from sale of real estate and club shares sold amounted to P347.8 million and P157.9 million, respectively, in 2015, P300.3 million and P125.9 million, respectively, in 2014, and P175.3 million and P115.4 million, respectively, in 2013 (see Note 32).

Business Combinations. The Company acquires subsidiaries which own real estate and gaming operations. At the time of acquisition, the Company considers whether the acquisition represents an acquisition of a business or a group of assets and liabilities. The Company accounts for an acquisition as a business combination where an integrated set of business processes is acquired in addition to the asset acquired. More specifically, consideration is made of the extent to which significant processes are acquired and, in particular, the extent of services provided by the subsidiary.

When the acquisition of subsidiary does not constitute a business, it is accounted for as an acquisition of a group of assets and liabilities. The cost of the acquisition is allocated to the assets and liabilities acquired based upon their relative fair values and no goodwill or deferred tax is recognized.

Please refer to Note 20 for the Company's most recent business combinations.

Assessing Significant Influence over Associates. Significant influence is presumed when there is a holding of 20% or more of the voting power of the investee (held directly or indirectly, through subsidiaries). Management assessed that the Company has significant influence over all its associates by virtue of the Company's holding more than 20% voting power in the investee, representation on the board of directors, and participation in policy-making processes of the associates.

The carrying value of the investments in and advances to associates amounted to P65.4 million and P93.9 million as at December 31, 2015 and 2014, respectively (see Note 15).



Assessing Control over Investees. The Company assesses whether or not it controls investees when it holds less than a majority voting right (de facto control) by considering the Company's exposure to, or rights to variable returns, from its involvement with the investee and its ability to affect those returns through its power over the investee. As at December 31, 2015 and 2014, the Company has not consolidated any investee by virtue of de facto control.

Determining Subsidiaries with Material Non-controlling Interests and Material Associates. The Company is required to disclose certain financial information on its subsidiaries with material non-controlling interests and material associates. There are also qualitative considerations including the nature of relationship between the Company and the subsidiary or associate and the nature of their businesses.

Management determines material subsidiaries with material non-controlling interests as those with assets, non-controlling interests, revenues and net income greater than 5% of consolidated assets, non-controlling interests, revenues and net income. Material associates are those where the Company's carrying amount of investment or equity in net earnings is greater than 5% of the consolidated assets or net income at year end.

The Company has determined PLC in 2015 and PLC and Pacific Online in 2014 as subsidiaries with material non-controlling interests (see Note 3). The Company has no material associates in 2015 and 2014 (see Note 15).

Evaluation of Lease Commitments. The evaluation of whether an arrangement contains a lease is based on its substance. An arrangement is, or contains a lease when the fulfillment of the arrangement depends on specific asset or assets and the arrangement conveys a right to use the asset.

Evaluation of Lease Agreement. The Parent Company has entered into a lease agreement with MCE Leisure (Philippines) Corporation for City of Dreams Manila for the lease of a building. The determination of whether a lease agreement has to be accounted for as operating or finance lease requires significant judgment. Management has determined based on evaluation of the terms and conditions of the arrangement, that the Parent Company transfers substantially all the risks and benefits incidental to ownership of the building and that the present value of the minimum lease payments amounts to at least substantially all of the fair value of the building at the lease inception date. On those bases, the Parent Company accounted for the lease of the building structures under finance lease (see Notes 17 and 38).

Operating Lease - as a Lessor. The Parent Company, as a lessor, has accounted for the lease agreements for its land under an operating lease. The Parent Company has determined that it has not transferred the significant risks and rewards of ownership of the leased properties to the lessee because of the following factors:

- a) the lessee will not acquire ownership of the leased properties upon termination of the lease; and
- b) the lessee was not given an option to purchase the assets at a price that is sufficiently lower than the fair value at the date of the option.

Lease income earned from lease of land amounted to ₱183.7 million in 2015, ₱183.3 million in 2014, and ₱152.7 million in 2013 (see Note 38).



Pacific Online and TGTI leases to Philippine Charity Sweepstakes Office (PCSO) the lottery equipment it uses for its nationwide on-line lottery operations. Pacific Online has determined that it has retained substantially all the risks and benefits of ownership of the lottery equipment being leased to PCSO. Accordingly, the lease is accounted for as an operating lease.

Revenue from equipment rental in 2015 and 2014 amounted to P1,459.3 million and P828.7 million, respectively (see Note 38).

Finance Lease - as a Lessee. Pacific Online also entered into various finance lease agreements covering certain lottery equipment. Pacific Online determined that it bears substantially all the risks and rewards incidental to the ownership of the said properties under finance lease agreements.

The carrying amount of lottery equipment under finance lease arrangements amounted to P128.4 million and P123.3 million as at December 31, 2015 and 2014, respectively (see Note 38).

Operating Lease - as a Lessee. The Parent Company, as a lessee, has entered into lease agreements for its office space, land, parking lots, machinery, office and transportation equipment. The Parent Company has determined that it has not acquired the significant risks and rewards of ownership of the leased properties, thus the Company recognized the lease agreements as operating leases.

Rent expense recognized from operating lease amounted to P11.7 million each in 2015 and 2014, and P11.6 million in 2013 (see Notes 34 and 38).

Estimates and Assumptions

The key assumptions concerning the future and other key sources of estimation uncertainty at reporting date, that have a significant risk of causing a material adjustment to the carrying amounts of assets and liabilities within the next financial year are described below. The Company based its assumptions and estimates on parameters available when the consolidated financial statements were prepared. Existing circumstances and assumptions about future developments, however, many changes due to market changes or circumstances arising that are beyond the control of the Company. Such changes are related in the assumptions when they occur.

Determination of Fair Value of Financial Assets and Financial Liabilities. Certain financial assets and financial liabilities are carried and disclosed at fair value, which requires extensive use of accounting estimates and judgments. While significant components of fair value measurement were determined using verifiable objective evidence (i.e., foreign exchange rates and interest rates), the amount of changes in fair value would differ if the Company utilized a different valuation methodology. Any changes in the assumptions could affect the fair value of these financial assets and financial liabilities. Please refer to Note 44 for the required disclosures on the fair value of the Company's financial assets and financial liabilities.

Determination of Fair Value of Financial Assets Not Quoted in an Active Market. The Company classified financial assets by evaluating, among others, whether the asset is quoted or not in an active market. Included in the evaluation on whether a financial asset is quoted in an active market is the determination on whether quoted prices are readily and regularly available, and whether those prices represent actual and regularly accruing market transaction in an arm's length basis.



The fair values of the Company's investments in unquoted shares cannot be reasonably determined as these shares are not quoted in an active market. There were no recent transactions involving these shares, therefore these investments are carried at cost less impairment, if any. The Company does not intend to dispose these investments in unquoted shares.

The carrying value of AFS financial assets in unquoted shares amounted to P0.8 million and P2.7 million as at December 31, 2015 and 2014, respectively (see Note 16).

Determination of Impairment of Receivables and Advances to Associates and Other Related Parties. The Company maintains an allowance for doubtful accounts at a level considered adequate to provide for potential uncollectible receivables and advances. The level of this allowance is evaluated by the management on the basis of factors that affect the collectibility of the accounts. These factors include, but are not limited to, the age and status of receivable, the length of relationship with the customers and related parties, the counterparty's payment behavior and known market factors.

The Company reviews the allowance on a continuous basis. Accounts that are specifically identified to be potentially uncollectible are provided with adequate allowance through charges to income in the form of provision for doubtful accounts. The amount and timing of recorded provision for doubtful accounts for any period would differ if the Company made different judgments or utilized different estimates. An increase in the Company's allowance for doubtful accounts would increase the recorded operating expenses and decrease its assets.

Aggregate provision for doubtful accounts on trade and other receivables and impairment loss on advances to related parties amounted to \neq 32.4 million and \neq 5.5 million in 2015 and 2014, respectively, and net reversal of provision of \neq 3.8 million in 2013 (see Notes 11 and 36). Receivables, net of allowance for doubtful accounts, amounted to \neq 1,599.6 million and \neq 1,474.9 million as at December 31, 2015 and 2014, respectively. Allowance for doubtful accounts amounted to \neq 155.0 million and \neq 132.1 million as at December 31, 2015 and 2014, respectively (see Note 11).

Provision for doubtful accounts on advances to associates and impairment loss on advances to related parties amounted to P0.04 million in 2014, and nil in 2015 and 2013 (see Notes 15, 36 and 40). Advances to associates, net of allowance for doubtful accounts, amounted to P29.8 million and P3,704.6 million as at December 31, 2015 and 2014, respectively. Allowance for impairment amounted to P145.3 million as at December 31, 2015 and 2014 (see Notes 15 and 40).

Determination of NRV of Real Estate for Sale, Club Shares and Supplies Inventory. Real Estate for sale, club shares and supplies inventory are stated at lower of cost and NRV. The Company writes down the carrying value of real estate for sale, club shares and supplies inventory whenever the NRV becomes lower than cost due to changes in estimated selling prices less cost to sell. The carrying value is reviewed at least annually for any decline in value.

The carrying values of inventories carried at cost are as follows:

| | 2015 | 2014 |
|---|-------------------|------------|
| | (In Thousands) | |
| Real estate for sale and land held for future development (see Note 12) | #3,861,589 | ₽3,954,045 |
| Club shares (see Note 13) | 2,995,593 | 2,700,551 |
| Supplies inventory*(see Note 14) | 75,661 | 96,521 |

*Included under "Other current assets" account in the consolidated statements of financial position.



Determination of Impairment of AFS Financial Assets. The Company determines that AFS financial assets are impaired when there has been a significant or prolonged decline in the fair value below its cost or where other objective evidence of impairment exists. The Company determines that a decline in fair value of greater than 20% of cost is considered to be a significant decline and a decline for a period of more than 12 months is considered to be a prolonged decline. This determination of what is significant or prolonged requires judgment. In making this judgment, the Company evaluates, among other factors, the normal volatility in share price for quoted equities. In addition, AFS financial assets are considered impaired when the Company believes that future cash flows generated from the investment is expected to decline significantly. The Company's management makes significant estimates and assumptions on the future cash flows expected and the appropriate discount rate to determine if impairment exists. Impairment may also be appropriate when there is evidence of deterioration in the financial health of the investee, industry and sector performance.

No provision for impairment loss was recognized in 2015, 2014 and 2013. However, as discussed in Note 41, the Company implemented the cancellation of the Swap Agreement and therefore reversed the impairment loss recognized in prior years on the shares, net of certain costs, amounting to P1,219.1 million. The carrying values of AFS financial assets amounted to P2,041.3 million and P1,887.4 million as at December 31, 2015 and 2014, respectively (see Notes 16 and 41).

Determination of Commencement of Amortization of Gaming License. The Company's gaming license ("License") will be amortized on a straight-line basis over the term of the License which is concurrent with Philippine Amusement and Gaming Corporation's (PAGCOR) congressional franchise set to expire in 2033. The amortization of the License commenced on December 14, 2014, the effectivity of the Notice to Commence Casino Operations issued by PAGCOR which replaced the provisional license (see Note 41).

Purchase Price Allocation - Estimating the Fair Values of Acquiree's Identifiable Assets and Liabilities and Pre-existing Relationship and Previously Held Interest: Goodwill and Gain on Bargain Purchase. Where the fair values of the acquiree's identifiable assets and liabilities cannot be derived from active markets, the Company determined the fair values using internal valuation techniques and generally accepted valuation approaches. The inputs to these valuation approaches are taken from historical experience and observable markets where possible, but where this is not feasible, estimates are used in establishing fair values. The estimates may include discount rates and assumptions used in cash flow projections.

The fair values of the identifiable net assets acquired from Pacific Online in 2014 amounted to $\mathbb{P}1,338.3$ million (see Note 20). The Company accounts for the acquired businesses using the acquisition method which require extensive use of accounting judgments and estimates to allocate the purchase price to the fair market values of the acquiree's identifiable assets and liabilities and contingent liabilities, if any, at the acquisition date. Any difference in the purchase price and the fair values of the net assets acquired is recorded as either goodwill in the consolidated balance sheet or gain on bargain purchase in profit or loss. Thus, the numerous judgments made in estimating the fair value to be assigned to the acquiree's assets and liabilities can materially affect the Company's financial position and performance.



The acquisition of Pacific Online in 2014 has resulted in recognition of goodwill amounting to $\mathbb{P}1,717.6$ million (see Notes 20 and 21). Also, the acquisition by TGTI of FRI in 2014 also resulted to a goodwill of $\mathbb{P}110.9$ million. Prior to TGTI's acquisition of FRI, TGTI has an existing consultancy arrangement with FRI which is considered as a pre-existing relationship in a business combination, thus the acquisition also resulted to recognition of loss on settlement of pre-existing relationship amounting to $\mathbb{P}217.4$ million and deducted against the "Gain on significant acquisitions - net in the 2014 consolidated statement of comprehensive income (see Note 20).

The Company's controlling interest in Pacific Online in 2014 also requires remeasurement of previously held interest in Pacific Online and has resulted into a gain on remeasurement amounting to P1,096.8 million and presented under "Gain on significant acquisitions - net account in the 2014 consolidated statement of comprehensive income (see Note 20).

Impairment of Goodwill. The Company determines whether goodwill is impaired at least annually. This requires the estimation of the value in use of the cash-generating units to which the goodwill is allocated. Estimating value in use requires management to make an estimate of the expected future cash flows from the cash-generating units and to choose a suitable discount rate to calculate the present value of those cash flows.

There is no impairment loss on goodwill in 2015 and 2014. The carrying amount of goodwill amounted to P1,828.6 million as at December 31, 2015 and 2014 (see Notes 20 and 21).

Estimation of Useful Lives of Property and Equipment. The useful life of each of the Company's property and equipment is estimated based on the period over which the asset is expected to be available for use. Such estimation is based on a collective assessment of industry practice, internal technical evaluation and experience with similar assets. The estimated useful life of each asset is reviewed periodically and updated if expectations differ from previous estimates due to physical wear and tear, technical or commercial obsolescence and legal or other limits on the use of the asset. It is possible, however, that future financial performance could be materially affected by changes in the amounts and timing of recorded expenses brought about by changes in the factors mentioned above. A reduction in the estimated useful life of any property and equipment would increase the recorded depreciation and amortization expense and decrease assets.

There were no changes in the estimated useful lives of property and equipment in 2015 and 2014.

Determination of Impairment of Nonfinancial Assets. The Company assesses whether there are any indicators of impairment for all nonfinancial assets at each reporting date. Investments in associates, investment properties, property and equipment and other assets are reviewed for impairment when there are indicators that the carrying amounts may not be recoverable. Intangible asset is reviewed annually for impairment while it is still not yet available for use. Determining the value in use of these nonfinancial assets, which requires the determination of future cash flows expected to be generated from the continued use and ultimate disposition of such assets, requires the Company to make estimates and assumptions that can materially affect the consolidated financial statements. Future events could cause the Company to conclude that such nonfinancial assets are impaired. Any resulting impairment loss could have a material adverse impact on the Company's consolidated financial statements.



| The carrying values of nonfinancial assets subjected to impairment review as at December 31, 2015 and 2014 are as follows: |
|--|
|--|

| | 2015 | 2014 |
|--|---|--|
| Investments in associates - net (see Note 15) | (In T | housands) |
| Investment properties (see Note 17) Property and equipment (see Note 18) Intangible asset (see Note 19) Other current assets* (see Note 14) *Excluding supplies inventory denosits advanced on | # 81,456 1,540,961 770,716 4,970,341 1,128,001 | ₽110,261 4,432,277 576,817 5,249,552 2,084,989 |

contractors and suppliers."

Realizability of Deferred Tax Assets. Deferred tax assets are recognized for all deductible temporary differences and unused tax losses to the extent that it is probable that taxable income will be available against which the deferred tax assets can be utilized. Significant management judgment is required to determine the amount of deferred tax assets that can be recognized based upon the likely timing and level of future taxable profit together with future tax planning strategies.

The carrying value of recognized deferred tax assets amounted to P4,465.8 million and P2,398.0 million as at December 31, 2015 and 2014, respectively. Unrecognized deferred tax assets amounted to P934.0 million and P942.5 million as at December 31, 2015 and 2014, respectively (see Note 37).

Determination and Computation of Pension Cost. The cost of defined benefit pension plans and other post-employment medical benefits as well as the present value of the pension obligation are determined using actuarial valuations. The actuarial valuation involves making various assumptions. These include the determination of the discount rates, future salary increases and mortality rates. Due to the complexity of the valuation, the underlying assumptions and its long-term nature, defined benefit obligations are highly sensitive to changes in these assumptions. All assumptions are reviewed at each reporting date. Pension asset amounted to P1.1 million as at December 31, 2014. Pension liability amounted to P12.3 million and P18.8 million as at December 31, 2015 and 2014, respectively (see Note 39).

In determining the appropriate discount rate, management considers the interest rates of government bonds that are denominated in the currency in which the benefits will be paid, with extrapolated maturities corresponding to the expected duration of the defined benefit obligation.

Further details about the assumptions used are provided in Note 39.

Evaluation of Legal Contingencies. The Company is currently involved in legal and administrative proceedings. The Company's estimate of the probable costs for the resolution of these claims has been developed in consultation with outside legal counsel handling defense in these matters and is based upon an analysis of potential results. The Company currently does not believe these proceedings will have a material adverse effect on its financial statements. It is possible, however, that future financial performance could be materially affected by changes in the estimates or in the effectiveness of strategies relating to these proceedings (see Note 42).

No provision for probable losses has been recognized in 2015, 2014 and 2013.



8. Segment Information

The primary segment reporting format is presented based on business segments in which the Company's risks and rates of return are affected predominantly by differences in the products and services provided. Thus, the operating businesses are organized and managed separately according to the nature of the products and services provided, with each segment representing a strategic business unit that offers different products and serves different markets.

The Company is primarily in the businesses of real estate development, property management and gaming and gaming-related activities. Others pertain to investment companies which are mostly dormant.

Segment assets include all operating assets used by a segment and consist principally of operating cash, receivables, real estate for sale, club shares, investment properties and property and equipment, net of accumulated depreciation and impairment. Segment liabilities include all operating liabilities and consist principally of accounts payable and other liabilities. Segment assets and liabilities do not include deferred income taxes, investments and advances, and borrowings.

Segment revenue, segment expenses and segment performance include transfers among business segments. The transfers, if any, are accounted for at competitive market prices charged to unaffiliated customers for similar products. Such transfers are eliminated in consolidation.

The amounts of segment assets and liabilities and segment profit or loss are based on measurement principles that are similar to those used in measuring principles that are similar to those used in measuring assets and liabilities and profit or loss in the consolidated financial statements, which are in accordance with PFRS.

| | · · · · · · · · · · · · · · · · · · · | | 2015 | | |
|--------------------------------------|--|---|----------------|------------------------------|--------------|
| | Real Estate Development and Property Management | Gaming and Gaming Related Activities | Others | Eliminations/ Adjustments | Consolidated |
| | | | (In Thousands) | | |
| Earnings Information | | | | | |
| Revenue | ₽3,357,190 | ₽2,566,986 | ₽_ | (₽728,694) | ₽5,195,482 |
| Costs and expenses | (708,806) | (1,911,451) | (119) | 302,063 | (2,318,313) |
| Equity in net earnings of associates | 27,340 | · · · · · | (') - | | 27,340 |
| Interest expense | (291,870) | (10,884) | - | 28,777 | (273,977) |
| Interest income | 20,401 | 42,843 | 45 | (28,819) | 34,470 |
| Provision for income tax | 375,632 | 293,702 | - | · · · · | 669,334 |
| Net profit for the year | 2,666,523 | 480,922 | (87) | (1,722,848) | 1,424,510 |
| Net profit attributable to | , , | , | (-) | (-1 | _, , |
| equity holders of the parent | 2,666,523 | 242,868 | (80) | (1,722,851) | 1,186,460 |
| Other Information | | | | | , , |
| Investments in and advances to | | | | | |
| associates | 9,799,835 | _ | 4,780,763 | (14,515,234) | 65,364 |
| Investments held for trading | . , | 226,747 | - | | 226,747 |
| Available-for-sale financial assets | 2,023,380 | 1,040,720 | _ | (1,022,797) | 2,041,303 |
| Advances to related parties | 21,274 | | - | (7,072) | 14,202 |
| Segment assets | 31,984,466 | 15,558,020 | 113,842 | (6,244,614) | 41,411,714 |
| Segment liabilities | 2,594,615 | 542,123 | 26,012 | (618,888) | 2,543,862 |
| Total consolidated assets | 43,828,957 | 16,825,487 | 4,894,605 | (21,789,719) | 43,759,330 |
| Total consolidated liabilities | 20,238,107 | 699,324 | 4,906,341 | (8,157,568) | 17,686,204 |
| Capital expenditures | 3,487,716 | 312,703 | - | - | 3,800,419 |
| Depreciation and amortization | (22,545) | (607,834) | - | 284,066 | (346,313) |

Financial information about the Company's business segments are shown below:



| | Real Estate | Gaming | 2014 | | |
|--|--|---|--|--|--|
| | Development | and Gaming | | | |
| | and Property | Related | | . | |
| | Management | Activities | Others | Eliminations/ | |
| | | . 101111103 | (In Thousands) | Adjustments | Consolidate |
| Earnings Information | | | (In Inousanas) | | |
| Revenue | P0 337 087 | | | | |
| Costs and expenses | ₽2,336,086 | ₽1,091,938 | ₽1,350 | (₱265,582) | ₽3,163,79 |
| Equity in net earnings of associates | (702,107) | (701,009) | (20,419) | 142,021 | (1,281,51 |
| Interest expense | 1.286 | 147,425 | | (31,521) | 117,19 |
| Interest income | (89,798) | (8,925) | (220,000) | 220,000 | (98,72 |
| Provision for income tax | 22,667 | 7,312 | 222,000 | (222,000) | 29,97 |
| Net profit for the year | 1.112.895 | 129,743 | - | (1,109,169) | 133,46 |
| Net profit attributable to | 6,707,646 | 1,863,660 | 7,297 | (6,021,930) | 2,556,67 |
| equity holders of the parent | < 707 · · · · | | | | , , , , , , |
| Other Information | 6.707,646 | 1.509,240 | 7,297 | (6,021,930) | 2,202,25 |
| nvestments in and advances to | | | | | |
| associates | 10 000 007 | | | | |
| nvestments held for trading | 10,000,006 | 1.556,556 | 4,000,763 | (15,463,416) | 93,909 |
| Available-for-sale financial assets | - | 746,617 | - | (483,802) | 262,81 |
| valiable-loi -sale inancial assets | 1,872,478 | 1.238,614 | | (1,223,713) | 1,887,379 |
| dvances to related parties | 46,504 | - | - | (19,577) | 26,927 |
| egment assets | 27,829,655 | 18.764,154 | 126,956 | (7,600,709) | 39,120,056 |
| egment liabilities | 3,027,898 | 718,625 | 56,354 | (750,469) | 3,052,408 |
| otal consolidated assets | 39,748,644 | 22,305,952 | 4,127,719 | (24,791,229) | 41,391,086 |
| otal consolidated liabilities | 16,221,242 | 4,115,095 | 4,099,369 | (10,475,501) | 13,960,205 |
| Capital expenditures | 2,699,728 | 80,705 | | (***,****,****) | 2,780,433 |
| Depreciation and amortization | (25,130) | (26,871) | _ | (11.634) | (63,635 |
| | | | | | (|
| | | | 2013 | | |
| | Real Estate | Gaming | | | |
| | Development | and Gaming | | | |
| | and Property | Related | | Eliminations/ | |
| | Management | Activities | Others | Adjustments | Consolidated |
| | | | (In Thousands) | | |
| | | | | | |
| arnings Information | | | | | |
| | ₽2,689,682 | ₽8,068 | ₽ | (₱73.503) | ₽2.624 247 |
| evenue | ₽2,689,682 (841,261) | ₱8,068 (12,539) | | (₱73,503) 35.856 | |
| arnings Information evenue costs and expenses quity in net earnings of associates | | (12,539) | P (356) | (₱73,503) 35,856 - | (818,300 |
| evenue costs and expenses | (841,261) 6,838 | | | , | (818,300 119,940 |
| evenue losts and expenses quity in net earnings of associates iterest expense | (841,261) 6,838 (103,852) | (12,539) | (356) | , | (818,300 119,940 (103,852 |
| evenue losts and expenses quity in net earnings of associates iterest expense iterest income | (841,261) 6,838 (103,852) 56,108 | (12,539) 113,102 - 4 | (356) | , | (818,300 119,940 (103,852 56,112 |
| evenue losts and expenses quity in net earnings of associates iterest expense iterest income rovision for income tax | (841,261) 6,838 (103,852) 56,108 1,332,276 | (12,539) 113,102 - 4 1,253 | (356) - - - | 35,856 | (818,300 119,940 (103,852 56,112 1.333,529 |
| evenue losts and expenses quity in net earnings of associates interest expense interest income rovision for income tax fet profit for the year | (841,261) 6,838 (103,852) 56,108 | (12,539) 113,102 - 4 | (356) | , | (818,300 119,940 (103,852 56,112 1.333,529 |
| evenue costs and expenses quity in net earnings of associates interest expense interest income rovision for income tax fet profit for the year fet profit attributable to | (841,261) 6,838 (103,852) 56,108 1,332,276 3,539,242 | (12,539) 113,102 | (356) - - - 1,529 | 35,856 | P2.624,247 (818,300 (103,852 56,112 1.333,529 3.636,184 |
| evenue costs and expenses quity in net earnings of associates interest expense interest income rovision for income tax (et profit for the year let profit attributable to equity holders of the parent | (841,261) 6,838 (103,852) 56,108 1,332,276 | (12,539) 113,102 - 4 1,253 | (356) - - - | 35,856 | (818,300 119,940 (103,852 56,112 1.333,529 |
| evenue losts and expenses quity in net earnings of associates interest expense interest income rovision for income tax fet profit for the year fet profit attributable to equity holders of the parent ther Information | (841,261) 6,838 (103,852) 56,108 1,332,276 3,539,242 | (12,539) 113,102 | (356) - - - 1,529 | 35,856 | (818,300 119,940 (103,852 56,112 1.333,529 3,636,184 |
| evenue osts and expenses quity in net earnings of associates iterest expense iterest income rovision for income tax et profit for the year et profit attributable to equity holders of the parent ther Information vestments in and advances to | (841,261) 6,838 (103,852) 56,108 1,332,276 3,539,242 3,542,901 | (12,539) 113,102 | (356) - - 1,529 1,539 | 35,856 - - (37,645) (37,645) | (818,300 119,940 (103,852 56,112 1.333,529 3.636,184 3,639,853 |
| evenue osts and expenses quity in net earnings of associates iterest expense iterest income rovision for income tax et profit for the year et profit attributable to equity holders of the parent ther Information vestments in and advances to associates | (841,261) 6,838 (103,852) 56,108 1,332,276 3,539,242 3,542,901 7,217,779 | (12,539) 113,102 | (356) - - - 1,529 | 35,856 | (818,300 119,940 (103,852 56,112 1.333,529 3.636,184 3,639,853 978,016 |
| evenue osts and expenses quity in net earnings of associates terest expense terest income rovision for income tax et profit for the year et profit attributable to equity holders of the parent ther Information vestments in and advances to associates TM investments | (841,261) 6,838 (103,852) 56,108 1,332,276 3,539,242 3,542,901 7,217,779 750,000 | (12,539) 113,102 | (356) - - 1,529 1,539 4,000,763 | 35,856 | (818,300 119,940 (103,852 56,112 1.333,529 3.636,184 3,639,853 978,016 750,000 |
| evenue osts and expenses quity in net earnings of associates terest expense terest income rovision for income tax et profit for the year et profit attributable to equity holders of the parent ther Information vestments in and advances to associates TM investments vailable-for-sale financial assets | (841,261) 6,838 (103,852) 56,108 1,332,276 3,539,242 3,542,901 7,217,779 750,000 3,252,731 | (12,539) 113,102 | (356) - - 1,529 1,539 | 35,856 - - (37,645) (37,645) | (818,300 119,940 (103,852 56,112 1.333,529 3.636,184 3,639,853 978,016 750,000 1,773,793 |
| evenue losts and expenses quity in net earnings of associates therest expense therest income rovision for income tax et profit for the year et profit attributable to equity holders of the parent ther Information vestments in and advances to associates TM investments vailable-for-sale financial assets dvances to related parties | (841,261) 6,838 (103,852) 56,108 1,332,276 3,539,242 3,542,901 7,217.779 750,000 3,252,731 11,587 | (12,539) 113,102 4 1,253 133,058 133,058 146,912 1,572,102 | (356) - - - - - - - - - - - - - - - - - - - | 35,856 | (818,300 119,940 (103,852 56,112 1.333,529 3,636,184 3,639,853 978,016 750,000 1,773,793 11,587 |
| evenue osts and expenses quity in net earnings of associates terest expense terest income rovision for income tax et profit for the year et profit attributable to equity holders of the parent ther Information vestments in and advances to associates TM investments vailable-for-sale financial assets dvances to related parties egment assets | (841,261) 6,838 (103,852) 56,108 1,332,276 3,539,242 3,542,901 7,217,779 750,000 3,252,731 11,587 22,930,795 | (12,539) 113,102 4 1,253 133,058 133,058 146,912 1,572,102 61,671 | (356) - - - - - - - - - - - - - - - - - - - | 35,856 | (818,300 119,940 (103,852 56,112 1.333,529 3.636,184 3,639,853 978,016 750,000 1.773,793 11,587 28,040,452 |
| evenue osts and expenses quity in net earnings of associates iterest expense iterest income rovision for income tax et profit for the year et profit attributable to equity holders of the parent ther Information vestments in and advances to associates TM investments vailable-for-sale financial assets dvances to related parties egment assets egment liabilities | (841,261) 6,838 (103,852) 56,108 1,332,276 3,539,242 3,542,901 7,217,779 750,000 3,252,731 11,587 22,930,795 3,108,310 | (12,539) 113,102 - 4 1,253 133,058 133,058 146,912 1,572,102 - 61,671 1,283 | (356) - - - - - - - - - - - - - - - - - - - | 35,856 | (818,300 119,940 (103,852 56,112 1.333,529 3.636,184 3,639,853 978,016 750,000 1.773,793 11,587 28,040,452 2.481,862 |
| evenue osts and expenses quity in net earnings of associates iterest expense iterest income rovision for income tax et profit for the year et profit attributable to equity holders of the parent ther Information vestments in and advances to associates TM investments vailable-for-sale financial assets dvances to related parties egment assets egment liabilities otal consolidated assets | (841,261) 6,838 (103,852) 56,108 1,332,276 3,539,242 3,542,901 7,217,779 750,000 3,252,731 11,587 22,930,795 3,108,310 34,162,893 | (12,539) 113,102 - 4 1,253 133,058 133,058 146,912 1,572,102 - 61,671 1,283 1,780,684 | (356) - - - - - - - - - - - - - - - - - - - | 35,856 | (818,300 119,940 (103,852 56,112 1,333,529 3,636,184 3,639,853 978,016 750,000 1,773,793 11,587 28,040,452 2,481,862 31,553,848 |
| evenue losts and expenses quity in net earnings of associates interest expense interest income rovision for income tax fet profit for the year et profit attributable to equity holders of the parent ether Information investments in and advances to associates TM investments vailable-for-sale financial assets dvances to related parties egment assets gement liabilities total consolidated assets otal consolidated liabilities | (841,261) 6,838 (103,852) 56,108 1,332,276 3,539,242 3,542,901 7,217,779 750,000 3,252,731 11,587 22,930,795 3,108,310 34,162,893 14,366,829 | (12,539) 113,102 - 4 1,253 133,058 133,058 146,912 1,572,102 - 61,671 1,283 | (356) - - - - - - - - - - - - - - - - - - - | 35,856 | (818,300 119,940 (103,852 56,112 1,333,529 3,636,184 3,639,853 978,016 750,000 1,773,793 11,587 28,040,452 2,481,862 31,553,848 11,346,764 |
| evenue losts and expenses quity in net earnings of associates interest expense interest income rovision for income tax let profit for the year let profit attributable to equity holders of the parent ther Information westments in and advances to | (841,261) 6,838 (103,852) 56,108 1,332,276 3,539,242 3,542,901 7,217,779 750,000 3,252,731 11,587 22,930,795 3,108,310 34,162,893 | (12,539) 113,102 - 4 1,253 133,058 133,058 146,912 1,572,102 - 61,671 1,283 1,780,684 | (356) - - - - - - - - - - - - - - - - - - - | 35,856 | (818,300 119,940 (103,852 56,112 1,333,529 3,636,184 3,639,853 978,016 750,000 1,773,793 11,587 28,040,452 2,481,862 31,553,848 |

Revenues from a certain customer in the Company's real estate development business amounted to P2,108.3 million, P1,597.9 million and 1,334.7 million for the years ended December 31, 2015, 2014 and 2013, respectively.



Revenues from another customer in the Company's gaming and gaming-related activities amounted to $\mathbb{P}1,459.2$ million and $\mathbb{P}828.7$ million for the years ended December 31, 2015 and 2014, respectively.

The following illustrate the reconciliations of reportable segment revenues, net profit, assets and liabilities to the Company's corresponding amounts:

| | 2015 | 2014 | 2013 |
|---|-------------|----------------|------------------------|
| Revenues | | (In Thousands) | 2015 |
| Total revenue for reportable segments | DF 004 104 | | |
| Elimination for intercompany revenue | ₽5,924,176 | ₽3,429,374 | ₽2,697,750 |
| Total consolidated revenues | (728,694) | (265,582) | (73,503) |
| | ₽5,195,482 | ₽3,163,792 | ₽2,624,247 |
| Net Profit for the Year | | | |
| Total profit for reportable segments | ₽3,147,358 | ₽8,578,603 | D2 (72 000 |
| Elimination for intercompany profits | (1,722,848) | (6,021,929) | ₽3,673.829 |
| Consolidated net profit | ₽1,424,510 | ₽2,556,674 | (37,645) P2 626 184 |
| AA | | 12,000,074 | ₽3,636,184 |
| Assets | | | |
| Total assets for reportable segments | ₽41,411,714 | ₽39,120,056 | P28,040,452 |
| Investments in and advances to associates | 65,364 | 93,909 | 978,016 |
| HTM investments | _ | - | 750,000 |
| AFS financial assets | 2,041,303 | 1,887,379 | 1,773,793 |
| Investments held for trading | 226,747 | 262,815 | |
| Advances to related parties | 14,202 | 26,927 | 11,587 |
| Total consolidated assets | ₽43,759,330 | ₽41,391,086 | ₱31,553,848 |
| Liabilities | | | |
| Total liabilities for reportable segments | ₽2,543,862 | ₽3,052,408 | ₽2,481,862 |
| Loans payable | 1,000,017 | 3.000.017 | 200,466 |
| Long-term debt | 4,984,375 | 1,750,000 | 1,502,800 |
| Nontrade liability | 5,295,058 | 4,241,256 | 4,000,000 |
| Advances from related parties* | 72,789 | 75,267 | 77,539 |
| Deferred tax liabilities - net | 1,166,104 | 806,229 | 836,530 |
| Estimated liability on construction costs | 2,623,999 | 1,035,028 | 2,247,567 |
| Total consolidated liabilities | ₽17,686,204 | ₱13,960,205 | ₽11,346,764 |

*Presented under "Trade payables and other current liabilities" account in the consolidated statements of financial position.

The Parent Company's Executive Committee, the chief operating decision maker of the Company, monitors the operating results of its business units separately for the purpose of making decisions about resource allocation and performance assessment. Segment performance is evaluated based on operating profit or loss and is measured consistently with operating profit or loss in the consolidated financial statements. However, financing (including interest expense and interest income) and income taxes are managed as a whole and are not allocated to operating segments. Transfer prices between operating segments are on an arm's length basis in a manner similar to transactions with third parties.

Disclosure of the geographical information regarding the Company's revenues from external customers and total assets have not been provided since all of the Company's consolidated revenues are derived from operations within the Philippines.

Capital expenditures consist of additions of property and equipment and expenditures on investment properties.



9. Cash and Cash Equivalents

This account consists of:

| | 2015 | 2014 |
|---|------------|------------|
| | (In 7 | housands) |
| Cash on hand and in banks (see Note 40) | ₽1,307,022 | ₽1,357,916 |
| Cash equivalents (see Note 40) | 2,263,043 | 4,968,593 |
| | ₽3,570,065 | ₽6,326,509 |

Cash in banks earn interest at the respective bank deposit rates. Cash equivalents are short-term investments which are made for varying periods within one day to three months depending on the immediate cash requirements of the Company and earn interest at the respective short-term investment rates.

Interest income earned from cash in banks, cash equivalents and short-term investments amounted to P33.2 million, P17.0 million and P13.1 million in 2015, 2014 and 2013, respectively (see Note 35).

10. Investments Held for Trading

This account consists mainly of investments of Pacific Online in quoted shares of stock of Leisure and Resorts World Corporation, Vantage Equities, Inc., APC Group, Inc., DFNN, Inc., ISM Communications Corp. and Philippine Long Distance Telephone Company.

The movements in investments held for trading during 2015 and 2014 are as follows:

| | 2015 | 2014 |
|--|----------|------------|
| | (In | Thousands) |
| Balance at beginning of year | ₽262,815 | ₽- |
| Assets of a subsidiary acquired through a business | | |
| combination (see Note 20) | _ | 376,454 |
| Acquisitions | 65,138 | 30,060 |
| Disposals (see Note 36) | (57,742) | (177,905) |
| Unrealized mark-to-market gain (see Note 36) | (43,464) | 34,206 |
| Balance at end of year | ₽226,747 | ₽262,815 |

In 2015 and 2014, the Company sold certain investments held for trading for P65.1 million and P200.2 million, respectively.



11. Receivables - net

This account consists of:

| | 2015 | 2014 |
|---|--------------------|------------|
| - | (In | Thousands) |
| Trade receivables: | | |
| Real estate sales | ₽663,522 | ₽625,164 |
| Equipment rental and instant scratch ticket sales | 275,123 | 315,912 |
| Leases (see Note 38) | 357,053 | 239,543 |
| Gaming revenue share receivable (see Note 28) | 136,276 | 38,809 |
| Related parties (see Note 40) | 21,696 | 34,420 |
| Accrued interest | 5,151 | 1,671 |
| Advances to third parties and others | 295,821 | 351,449 |
| | 1,754,642 | 1,606,968 |
| Less allowance for doubtful accounts | 155,035 | 132,057 |
| | ₽1,599,60 7 | ₽1,474,911 |

 Trade receivables from real estate sales are noninterest-bearing and are generally collected in installment within 3 to 5 years.

- Trade receivables from equipment rentals and sales of instant scratch tickets are generally on a 30 to 45 days credit term.
- Gaming revenue share receivable is collectible on a 20 days credit term. This pertains to the Company's receivable from MCE Leisure for the gaming revenue share in the operations of City of Dreams Manila.
- Advances to third parties and other receivables are noninterest-bearing and generally have 90 days term.

As at December 31, 2015 and 2014, trade receivables from real estate with nominal amount of P718.9 million and P681.8 million, respectively, were recorded initially at fair value. The fair value of the receivables was obtained by discounting future cash flows using applicable interest rates ranging from 1.29% to 9.44% and 2.33% to 4.80% in 2015 and 2014. The unamortized discount amounted to P55.4 million and P56.6 million as at December 31, 2015 and 2014, respectively. Amortization of discount on trade receivables from real estate, shown under "Other revenue" account in the consolidated statements of comprehensive income, amounted to P56.8 million, P10.0 million and P32.3 million in 2015, 2014 and 2013, respectively (see Note 29).

Movement of unamortized discount on trade receivables from real estate sales are as follows:

| | 2015 | 2014 | |
|--|----------------|----------|--|
| | (In Thousands) | | |
| Trade receivables at nominal amount | ₽718,881 | ₽681,761 | |
| Less discount on trade receivables: | | · | |
| Balance at beginning of year | 56,597 | 50,376 | |
| Discount recognized during the year | 55,530 | 16,175 | |
| Amortization during the year (see Note 29) | (56,768) | (9,954) | |
| <u> </u> | 55,359 | 56,597 | |
| Balance at end of year | ₽663,522 | ₽625,164 | |



As at December 31, 2014, the gross undiscounted trade receivables from real estate amounting to P28.0 million are assigned on a with recourse basis with BDO Unibank, Inc. (see Note 40). In 2015, this outstanding balance has been fully collected. There were no assignments made on a with recourse basis with any bank in 2015.

Terms and conditions relating to related party receivables are disclosed in Note 40.

Movement in the allowance for doubtful accounts is as follows:

| | | | 2015 | |
|------------------------------|----------------|--------------------|----------|------------------|
| | Trade | Related Parties | Others | Total |
| | | (In Thou | sands) | |
| Balance at beginning of year | ₽1,794 | ₽7,494 | ₽122,769 | ₽132,05 7 |
| Provision (see Note 36) | 32,437 | - | | 32,437 |
| Write-off | (2,752) | | (6,707) | (9,459) |
| Balance at end of year | ₽31,479 | ₽7,494 | ₽116,062 | ₽155,035 |

| _ | 2014 | | | |
|--|--------------------|--------------------|----------|--------------------|
| | Trade | Related Parties | Others | Total |
| | | (In Thou | sands) | |
| Balance at beginning of year Provision (see Note 36) Allowance of a subsidiary accounted | ₽5,773 5,492 | ₽8,656 _ | ₽123,576 | ₱138,005 5,492 |
| under step acquisition Others | (4,124) (5,347) | (1,162) | (807) | (6,093) (5,347) |
| Balance at end of year | ₽1,794 | ₽7,494 | ₽122,769 | ₽132,057 |

12. Real Estate for Sale and Land Held for Future Development - at cost

This account consists of:

| | 2015 | 2014 |
|-----------------------------------|-------------------|------------|
| | (In T | Thousands) |
| Land held for future development | ₽3,018,515 | ₽3,018,515 |
| Residential lots | 839,771 | 932,227 |
| Condominium units | 3,303 | 3,303 |
| | 3,861,589 | 3,954,045 |
| Real estate for sale - current | (843,074) | (935,530) |
| Real estate for sale - noncurrent | ₽3,018,515 | ₽3,018,515 |

Land held for future development consists of properties in Tagaytay City, Batangas and Cavite. It includes certain parcels of land with a carrying value amounting to P474.8 million and P985.6 million as at December 31, 2015 and 2014, respectively, located in Batangas which are already in the Company's possession but are not yet fully paid pending the transfer of certificates of title to the Company. Outstanding payable related to the acquisition shown under "Trade and other current liabilities" account in the consolidated statements of financial position amounted to P131.0 million and P166.1 million as at December 31, 2015 and 2014, respectively (see Note 24).



A summary of the movement in real estate for sale is set out below:

| | 2015 | 2014 |
|--|---------------------------------|----------------------------------|
| | (In T | iousands) |
| Balance at beginning of year Construction/development costs incurred Disposals (recognized as cost of sales) (see Note 32) | ₽935,530 65,486 (157,942) | ₽654,967 406,419 (125,856) |
| Balance at end of year | P843,074 | ₽935,530 |

A summary of the movement in land held for development in 2014 is set out below:

| | 2014 |
|---|-------------------|
| | (In Thousands) |
| Balance at beginning of year Land acquired during the year | ₽2,937,309 |
| Other adjustments/reclassifications | 82,223 (1,017) |
| Balance at end of year | ₽3,018,515 |

There was no movement in land held for development in 2015.

13. Club Shares - at cost

This account consists of:

| | 2015 | 2014 |
|--|------------|------------|
| | (In 1 | Thousands) |
| Tagaytay Midlands Golf Club, Inc. (TMGCI) | | |
| (see Note 40) | ₽1,278,589 | ₽1,153,519 |
| The Country Club at Tagaytay Highlands, Inc. | | |
| (Country Club) | 971,167 | 802,251 |
| Tagaytay Highlands International Golf Club, Inc. | | |
| (Tagaytay Highlands) | 653,756 | 652,700 |
| The Spa and Lodge at Tagaytay Highlands, Inc. | 92,081 | 92,081 |
| | ₽2,995,593 | ₽2,700,551 |

The Company has a Development Agreement (DA) with TMGCI for the construction and development of a 36-hole golf course which was amended on December 15, 1999. The terms of the amended DA call for as many subscriptions as there are shares, such that the club shares issued by TMGCI to the Company as the development progresses were in proportion to pre-agreed amount of development cost, inclusive of the initial capital contribution.



14. Other Current Assets

This account consists of:

| | 2015 | 2014 |
|--|------------|--|
| | (In | Thousands) |
| Advances to contractors and suppliers - net of | | |
| allowance for doubtful accounts of | | |
| ₽20.3 million in 2015 and 2014 | ₽1,454,751 | ₽1,657,762 |
| Input VAT - net of allowance for probable loss of | | 1,007,702 |
| P1.5 million in 2015 and $P12.4$ million in 2014 | 312,485 | 192,708 |
| Prepaid expenses and others - net of allowance for | , | ,,,,,,,,,,,,,,,,,,,,,,,,,,,,,,,,,,,,,, |
| probable loss of ₱57.2 million in 2015 and 2014 | 243,501 | 88,983 |
| Creditable withholding tax - net of allowance for | ···· | 00,000 |
| probable loss of ₱4.3 million in 2015 and 2014 | 221,648 | 145,536 |
| Instant scratch tickets supplies - at cost | 44,114 | 65,713 |
| Spare parts and supplies - net of allowance | | |
| for decline in value of $P3.8$ million in 2015 | | |
| and ₱18.7 million in 2014 | 31,547 | 30,808 |
| Deposits | 8,331 | 8,615 |
| Advances to officers and employees - net of | | |
| allowance for doubtful accounts of $P3.5$ million | | |
| in 2015 and 2014 | 7,242 | 3,705 |
| | ₽2,323,619 | ₽2,193,830 |

Advances to contractors and suppliers are noninterest-bearing and are expected to be applied against future billings.

Input VAT pertains to the VAT arising from the construction of the investment properties and land under development.

Prepaid expenses and others pertain to various prepaid expenses such as insurance, commission, subscription and refundable deposits for various contracts.

Creditable withholding tax pertains to the withholding tax related to the goods sold and services rendered by the Company.

Advances to officers and employees are noninterest-bearing and are normally liquidated within a year.

Gain on sale of spare parts and supplies amounted to #1.9 million in 2015 (see Note 36).



15. Investments in and Advances to Associates - net

This account consists of:

| | 2015 | 2014 |
|--|---------------------|-------------|
| | (In I | (housands) |
| Investments in associates - net of impairment in value of ₱141.7 million in 2015 and ₱141.9 million in 2014 | ₽81,456 | ₽110,261 |
| Advances to associates - net of allowance for doubtful accounts of ₱145.3 million in 2015 and 2014 (see Note 40) | 29,836 | 3,704,576 |
| Subscription payable | (45,928) | (3,720,928) |
| | P 65,364 | ₽93,909 |

Investments in Associates

Investments in the following significant associates are accounted for under the equity method:

| | | | 2015 | | | 2014 | |
|---|-------------|---------|--------------|-------|---------|---------------|-------|
| | - | Percent | age of Owner | ship | Percent | ige of Owners | hip |
| Associates | Industry | Direct | Indirect | Total | Direct | Indirect | Total |
| Belle Jai Alai Corporation (Belle Jai Alai)* | Gaming | 50.00 | _ | 50.00 | 50.00 | _ | 50.00 |
| Lucky Star Gaming Corporation (Lucky Star)* | Gaming | 49.00 | _ | 49.00 | 49.00 | - | 49.00 |
| Woodland Development Corporation (WDC) | Real estate | 47.00 | | 47.00 | 47.00 | _ | 47.00 |
| APC Group, Inc. (APC) | Mining | 46.64 | 2.21 | 48.85 | 46.64 | 2.21 | 48.85 |
| Belle Bay City Corporation (Belle Bay City)** | Gaming | 34.89 | - | 34.89 | 34.89 | — | 34.89 |

*Non-operating **In Liquidation

The associates were all incorporated in the Philippines.

Movements of investments in associates consist of:

| | 2015 | 2014 |
|--|--------------------|-------------|
| | (In 1 | housands) |
| Acquisition cost: | | |
| Balance at beginning of year | ₽ 5,438,315 | ₽5,792,121 |
| Acquisition of additional interest in an associate | - | 413,272 |
| Acquisition of a subsidiary accounted under | | |
| acquisition method (see Note 20) | - | (767,078) |
| Balance at end of year | 5,438,315 | 5,438,315 |
| Accumulated equity in net losses: | | |
| Balance at beginning of year | (5,197,690) | (4,667,730) |
| Acquisition of a subsidiary accounted under | | |
| acquisition method (see Note 20) | - | (600,150) |
| Equity in net earnings for the year | 27,340 | 117,190 |
| Share in declared dividends | (56,400) | (47,000) |
| Disposal through share swap | _ | - |
| Balance at end of year | (5,226,750) | (5,197,690) |

(Forward)



| | 2015 | 2014 |
|---|-----------------|-----------|
| | (In T | housands) |
| Accumulated share in unrealized gain | | |
| on AFS financial assets: | | |
| Balance at beginning of year | ₽14,06 1 | B17 400 |
| Share during the year | F14,001 | ₽12,488 |
| Balance at end of year | 14,061 | 1,573 |
| Total | 225,626 | 14,061 |
| Less allowance for impairment in value | 223,020 | 254,686 |
| Balance at beginning of year | 141,924 | 141.024 |
| Reversal of impairment in value (see Note 36) | (255) | 141,924 |
| Balance at end of year | 141,669 | 141,924 |
| Less equity in cost of Parent Company common | | |
| shares held by associates | 2,501 | 2,501 |
| | ₽81,456 | ₽110,261 |

The details of carrying values of the investments accounted for under the equity method, advances and subscriptions payable are as follows:

| | | 2015 | |
|-------------------|--------------------|----------------|-------------------------|
| | Carrying Values | Advances | Subscription Payable |
| | | (In Thousands) | |
| Publicly listed - | | | |
| APC | ₽77,422 | ₽320 | ₽ |
| Closely held - | | | |
| Others | 4,034 | 29,516 | (45,928) |
| | ₽81,456 | ₽29,836 | (₽45,928) |
| | Carrying | 2014 | Subscription |
| | Values | Advances | Payable |
| | | (In Thousands) | |
| Publicly listed - | | | |
| APC | ₽77,422 | ₽3,675,178 | (₽3,675,000) |
| Closely held - | | | |
| Others | 32,839 | 29,398 | (45,928) |
| | ₽110,261 | ₽3,704,576 | (₽3,720,928) |

Summarized financial information of the Company's associates, which are considered immaterial are as follows:

| | 2015 | 2014 | |
|----------------------------|-----------|----------|--|
| | (In Th | ousands) | |
| Net income | (₽18,312) | ₽122,856 | |
| Other comprehensive loss | (9,566) | (2,309) | |
| Total comprehensive income | (27,878) | 120,547 | |



Investments in Highlands Prime. On August 12, 2013, the Parent Company entered into a share swap agreement with SM Land, Inc. wherein the Parent Company's investment in Highlands Prime with a total of 804,557,877 shares were exchanged for 108,615,313 SM Prime shares of SM Land, Inc., included under "AFS financial assets" account. The said transaction resulted in a gain amounting to $\frac{1}{772.2}$ million.

Investment in Pacific Online. Pacific Online is engaged in lottery in Visayas and Mindanao. The Company's total ownership in Pacific Online increased to 51.9% as at December 31, 2014, from 34.9% as at December 31, 2013, after a series of share purchases in the secondary market at the PSE during 2014. As a result, the Company consolidates Pacific Online effective June 5, 2014. The acquisition method of accounting for business combination resulted to a goodwill of P1,717.6 million (see Notes 20 and 21). By end of 2015, the Parent Company has already transferred all direct interest in Pacific Online to its subsidiary, PLC.

Subscriptions payable to APC. Belle and APC agreed that the advances of Belle to APC will be applied against subscription payable. As at December 31, 2014, the subscription payable was presented as a reduction from advances to APC.

In February 2015, Belle and APC finalized the agreement. Accordingly, the advances and subscription payable have been settled and the corresponding shares have been issued.

Allowance for Doubtful Accounts of Advances to Associates

Movement in allowance for doubtful accounts determined using specific identification method is as follows:

| | 2015 | 2014 |
|---|------------------|-----------------|
| | (In Ti | housands) |
| Balance at beginning of year | ₽145,27 3 | ₽145,233 |
| Provision during the year (see Note 36) | — | 40 |
| Balance at end of year | ₽ 145,273 | ₽145,273 |

16. Available-for-sale Financial Assets

This account consists of:

| | 2015 | 2014 |
|------------------|------------|--------------------|
| | (În 1 | Thousands) |
| Shares of stock: | | |
| Quoted | ₽2,035,354 | ₽1,879,73 0 |
| Unquoted | 839 | 2,729 |
| Club shares | 5,110 | 4,920 |
| | ₽2,041,303 | ₽1,887,379 |

The Company intends to hold these investments indefinitely in response to liquidity requirements or changes in market conditions.



Movement in AFS financial assets consists of:

| | 2015 | 2014 |
|---|--|-------------|
| | (In) | Thousands) |
| Cost: | | |
| Balance at beginning of year | ₽1,813,982 | ₽3,574,829 |
| Cancellation of share swap agreement | | 10,071,022 |
| (see Note 41) | _ | (1,559,847) |
| Disposal | (267,913) | (1,555,047) |
| Write-off | (2,029) | - |
| Reclassification and others | (_,,,)) | (201,000) |
| Balance at end of year | 1,544,040 | 1,813,982 |
| Inrealized gain (loss) on AFS financial assets: | | |
| Balance at beginning of year | 87,046 | (190,785) |
| Disposal | (87,998) | (,) |
| Increase in fair value during the year | 521,570 | 277,831 |
| Balance at end of year | 520,618 | 87,046 |
| Allowance for impairment in value: | | |
| Balance at beginning of year | 13,649 | 1,610,251 |
| Cancellation of share swap agreement | , , , , , , , , , , , , , , , , , , , | , , |
| (see Note 41) | - | (1,559,847) |
| Write-off/others | 9,706 | (36,755) |
| Balance at end of year | 23,355 | 13,649 |
| | ₽2,041,303 | ₽1,887,379 |

As at December 31, 2013, AFS financial assets also include the 46,381,600 shares of Legend International Resort H.K. (LIR-HK) held by PLC in relation to a Swap Agreement which was subsequently rescinded as further discussed in Note 41.

In 2014, TMGCI club shares amounting to ₱198.0 million were reclassified to "Club shares - at cost" in the consolidated statement of financial position.

Dividend income realized from AFS investments amounted to 23.2 million and 22.4 million in 2015 and 2014, respectively (see Note 29).

Proceeds from sale of AFS investments in 2015 amounted to ₱358.2 million (see Note 36).

17. Investment Properties

This account consists of:

| | 2015 | 2014 |
|--|--------------------|--------------------|
| | (In 1 | Thousands) |
| Land (see Note 25) City of Dreams Manila building phase 2 - | ₽ 1,540,961 | ₽1,540,962 |
| construction in progress (CIP) (see Note 25) | | 2,891,315 |
| | ₽ 1,540,961 | P 4,432,277 |



Investment properties consist of entertainment and resort facilities still under construction, land intended for lease and land that is the subject of the operating lease agreement (see Note 38).

As at December 31, 2014, borrowing costs amounting to P191.3 million has been capitalized as part of investment properties under construction (see Notes 23 and 25). The average capitalization rates used were 3.9% in 2014. Movements in investment properties are as follows:

| | 2015 | 2014 |
|---|--------------------|--------------------|
| | (In ' | Thousands) |
| Balance at beginning of year | ₽4,432,2 77 | #2,958,7 07 |
| Additions | 3,368,676 | 1,393,285 |
| Capitalized borrowing costs, including amortization | | |
| of debt discount (see Notes 23 and 25) | _ | 80,285 |
| Derecognized asset under finance lease | (6,259,992) | - |
| Balance at end of year | ₽1,540,961 | ₽4,432,277 |

Construction cost of the City of Dreams Manila building phase 1, amounting to $\mathbb{P}7.1$ billion, was derecognized and accounted for as finance lease in 2013 (see Note 38). Construction cost of the City of Dreams Manila building phase 2, amounting to $\mathbb{P}6.3$ billion, was derecognized and accounted for as finance lease in 2015 (see Note 38). Related estimated liability on construction costs amounted to $\mathbb{P}2.6$ billion and $\mathbb{P}1.0$ billion as at December 31, 2015 and 2014, respectively. Resulting gain on initial recognition of the finance lease amounted to $\mathbb{P}2.3$ billion was separately shown in the 2013 consolidated statement of comprehensive income.

The carrying value of the investment properties approximates the aggregate fair value as of December 31, 2015 and 2014. The fair values were determined based on a cost approach valuation technique using current material and labor costs and categorized under Level 3 of the fair value hierarchy. The current use of all investment properties is their highest and best use.

18. Property and Equipment

The rollforward analysis of this account follows:

| | | | | | 2015 | | | |
|---|----------------------|---------------------------------------|-------------------------------|----------|-----------------------------|---|------------------------------|------------|
| | Lottery Equipment | Land and Leasehold Improvements | Machinery and Equipment | | Transportation Equipment | Office Furniture, Fixtures and Equipment | Construction- in-progress | Total |
| | | | | (In Th | ousands) | | | |
| Cost | | | | | | | | |
| Balance at beginning of year | P323,478 | \$276,078 | P239,303 | ₽243,787 | P66,46 7 | ₽163,567 | P45,944 | P1,358,624 |
| Additions | 277,265 | 6,345 | 5,600 | 750 | 12,650 | 20,066 | 43,581 | 366,257 |
| Disposal | _ | - | - | - | (26,214) | (22,036) | - | (48,250) |
| Balance at end of year | 600,743 | 282,423 | 244,903 | 244,537 | 52,903 | 161,597 | 89,525 | 1,676,631 |
| Accumulated Depreciation, Accortization and Impairment | | | | | | | | |
| Loss Balance at beginning of year | 62,366 | 249,090 | 173,050 | 175,274 | 27,334 | 94,693 | - | 781,807 |
| Depreciation and amortization for the year (see Notes 30, 33 | | | | | | | | |
| and 34) | 77,264 | 10,781 | 12,473 | 10,769 | 15,422 | 25,215 | - | 151,924 |
| Disposal | · - | _ | · - | - | (17,790) | (10,026) | | (27,816) |
| Balance at end of year | 139,630 | 2 59,871 | 185,523 | 186,043 | 24,966 | 109,882 | - | 905,915 |
| Net Book Value | P461,113 | P22,552 | P59,380 | P58,494 | P27,937 | P51,715 | \$89,525 | ₽770,716 |



| ······································ | | | | | 2014 | | | |
|--|----------------------|---------------------------------------|-------------------------------|--|-----------------------------|---|------------------------------|---------------------|
| | Lottery Equipment | Land and Leasehold Improvements | Machinery and Equipment | Condominium Units and Improvements | Transportation Equipment | Office Furniture, Fixtures and Equipment | Construction- in-progress | Total |
| | | | | (In The | usands) | | | 10121 |
| Cost | | | | | | | | |
| Balance at beginning of year Assets of subsidiary accounted | ₽- | ₽252.248 | ₽ 226,289 | ₽243,769 | ₽39,304 | ₽78,998 | ₽5,082 | ₽845,690 |
| under acquisition method | | | | | | | | |
| (see Note 20) | 292,583 | 21,055 | - | - | 24,025 | 46,790 | | |
| Additions | 31,097 | 2,775 | 13,014 | 18 | 19,852 | | | 384,453 |
| Disposal | (202) | | (0,014 | 10 | | 37,779 | - | 104,535 |
| Reclassifications/adjustments | - | - | _ | - | (16,714) | | | (16,916) |
| Balance at end of year | 323,478 | 276,078 | 239,303 | 243,787 | 66,467 | 100 500 | 40,862 | 40,862 |
| Accumulated Depreciation, | | | | 240,707 | 00,407 | 163,567 | 45,944 | 1,358,624 |
| Amortization and Impairment | | | | | | | | |
| Loss | | | | | | | | |
| Balance at beginning of year | - | 240,393 | 161.403 | 165,120 | 32,879 | 40.001 | | |
| Depreciation and amortization | | 240,095 | 101.405 | 105,120 | 34,879 | 69,881 | - | 669,676 |
| for the year (see Notes 30, 33 | | | | | | | | |
| and 34) | 62,447 | 8,697 | 10,996 | 10,807 | 11.169 | 24.010 | | |
| Disposal | (81) | 0,0,77 | 20,990 | 10.007 | | 24,810 | - | 128,926 |
| Reclassifications/adjustments | (01) | _ | 651 | (653) | (16,714) | 2 | - | (16,795) |
| Balance at end of year | 62,366 | 249,090 | 173,050 | 175,274 | 27,334 | 94,693 | | 781.005 |
| Net Book Value | ₽261,112 | ₽26,988 | ₽66,253 | ₽68,513 | ₱39,133 | ₽68,874 | ₽45,944 | 781,807 F576,817 |

Allowance for impairment loss on property and equipment amounted to P186.3 million as at December 31, 2015 and 2014.

The Company has disposed of certain property and equipment at a loss of $\mathbb{P}0.4$ million in 2015, and at a gain of $\mathbb{P}0.5$ million and $\mathbb{P}72.0$ million in 2014 and 2013, respectively (see Note 36).

The cost of fully depreciated property and equipment which are still being used amounted to P378.9 million and P362.6 million as at December 31, 2015 and 2014, respectively. The Company has no idle assets as at December 31, 2015 and 2014.

19. Intangible Asset

Intangible asset pertains to the "License" granted by PAGCOR for which PLAI is a co-licensee to operate integrated resorts, including casinos. The License runs concurrent with PAGCOR's Congressional Franchise, set to expire in 2033 (see Note 41).

The rollforward analysis of this account follows:

| | 2015 | 2014 |
|--|------------------------|------------|
| | (In I | (housands) |
| Balance at beginning of year | ₽ 5,249,552 | ₽5,260,916 |
| Amortization during the year (Note 31) | (279,211) | (11,364) |
| Balance at end of year | ₽4,970,341 | ₽5,249,552 |

The amortization of the intangible asset on the License started on December 14, 2014, the effectivity of the Notice to Commence Casino Operations granted by PAGCOR. For the year ended December 31, 2015 and 2014, amortization of intangible asset was presented under "Cost of gaming operations" in the 2015 and 2014 consolidated statements of comprehensive income (see Note 31).



20. Significant Acquisitions and Business Combinations

Acquisition of Additional Interest in Pacific Online

The Company's total ownership in Pacific Online increased to 51.9% as at December 31, 2014, from 34.94% as at December 31, 2013, after a series of share purchases in the secondary market at the Philippine Stock Exchange (PSE) during 2014. As a result, the Company consolidates Pacific Online effective June 5, 2014. This transaction is a business combination achieved in stages and accounted using acquisition method. The primary reason for acquiring additional interest in Pacific Online was to expand the Company's share in the gaming business.

The computation for the gain on the remeasurement of the Company's previously held interest in Pacific Online is as follows:

| | Amount |
|---|----------------|
| | (In Thousands) |
| Fair value of investment before obtaining control Less total investment carrying value before obtaining control: | ₽2,464,016 |
| Cost of investment before obtaining control Accumulated equity in net earnings of Pacific Online | 767,078 |
| before obtaining control | 600,150 |
| | 1,367,228 |
| Gain on remeasurement of investment in Pacific Online | ₽1,096,788 |

The gain on remeasurement of investment is presented under "Gain on significant acquisitions - net" in the 2014 consolidated statement of comprehensive income.

The fair values of the identifiable assets and liabilities as at the date of the acquisition follow:

| | Fair Values |
|--|----------------|
| | (In Thousands) |
| Cash and cash equivalents | ₽153,993 |
| Receivables | 703,608 |
| Investments held for trading (Note 10) | 376,454 |
| Other current assets | 120,113 |
| Property and equipment (Note 18) | 384,453 |
| Other noncurrent assets | 59,717 |
| Total identifiable assets | 1,798,338 |
| Less: | |
| Trade and other current liabilities | 362,592 |
| Other noncurrent liabilities | 97,406 |
| Total identifiable liabilities | 459,998 |
| Total identifiable net assets at fair value | 1,338,340 |
| Goodwill arising from acquisition (see Note 21) | 1,717,644 |
| | 3,055,984 |
| Non-controlling interest measured at proportionate share | |
| of the fair value | (665,879) |
| | ₽2,390,105 |



| | Amount |
|--|----------------|
| | (In Thousands) |
| Fair value of investment after remeasurement of previously | |
| held interest | ₽2,464,016 |
| Purchase cash consideration | 255,694 |
| Total consideration | 2,719,710 |
| Consideration allocated to treasury shares and non-controlling | _,,, _ 0 |
| interest in PLC | (329,605) |
| Purchase consideration transferred | ₽2,390,105 |

The goodwill of P1,717.6 million represents the value of expected synergies arising from the business combination.

The gross amount and the fair value of receivables amounted to P715.4 million and P703.6 million, respectively. The Company expects to collect an amount equal to the fair value of the Pacific Online's receivables at acquisition date.

The total consideration of P2,719.7 million included a consideration allocated to a pre-existing relationship with Pacific Online. Pacific Online held shares in the Parent Company and PLC at acquisition date. This was accounted for as acquisition of treasury shares, recorded under "Cost of Parent Company common and preferred shares held by subsidiaries" account, and non-controlling interest in PLC amounting to P328.1 million and P1.5 million, respectively.

Transaction costs amounting to ₱0.4 million were recognized under "General and administrative expenses" in 2014.

The Company's consolidated revenue and net income would have increased by P700.8 million and would have decreased by P193.0 million, respectively, for the year ended December 31, 2014 had the acquisition of additional interest in Pacific Online taken place on January 1, 2014. Total revenue and net income of Pacific Online included in the consolidated statement of comprehensive income for 2015 are P1,718.3 million and P346.1 million, respectively. Total revenue and net income of Pacific Online included in the consolidated statement of comprehensive income of Pacific Online included in the consolidated statement of comprehensive income for 2014 are P1,030.3 million and P123.1 million, respectively.

The net cash outflow on the acquisition is as follows:

| | Amount |
|--|----------------|
| | (In Thousands) |
| Purchase consideration | ₽255,694 |
| Transaction costs (presented under operating activities) | 409 |
| Cash and cash equivalents acquired from the subsidiary | (153,993) |
| | ₽102,110 |

Acquisition of Falcon Resources Inc. ("FRI")

On June 16, 2014, TGTI, a subsidiary of Pacific Online, and the shareholders of Falcon Resources Inc. (FRI) entered into a Memorandum of Understanding (MOU) for the former's intention to acquire the latter's interest in FRI representing 100% ownership. As at December 11, 2014, the Deed of Sale for the transfer of shares of stock has been executed. FRI is a company engaged in consultancy services for TGTI and a sub-distributor for Pacific Online. FRI is a company incorporated in the Philippines.



The fair values of the identifiable assets and liabilities as at the date of the acquisition follow:

| | Fair Values |
|---|----------------------|
| | (In Thousands) |
| Cash and cash equivalents | ₽38,685 |
| Receivables | 20,272 |
| Other current assets | 13,072 |
| Other noncurrent assets | 1,072 |
| Total identifiable assets | 73,101 |
| Less accounts payable | 51,475 |
| Total identifiable net assets at fair value | 21,626 |
| Goodwill arising from acquisition (see Note 21) | 110,934 |
| Purchase consideration transferred | P 132,560 |
| | Amount |
| | (In Thousands) |
| Total consideration | ₽350,000 |
| Consideration allocated to the cost of settlement of a pre-existing | |
| relationship | (217,440) |
| | ₽132,560 |

The goodwill of P110.9 million represents the fair value of expected synergies arising from the acquisition of FRI by TGTI.

The gross amount and the fair value of receivables of FRI amounted to 22.0 million and 20.3 million, respectively, at acquisition date. The Company expects to collect an amount equal to the fair value of the Pacific Online's receivables at acquisition date.

The allocation of the consideration based on relative fair values of FRI's businesses is as follows:

| | Fair Market Values | Allocation Rate | Consideration |
|---|-----------------------|--------------------|----------------|
| | (In Thousands) | | (In Thousands) |
| Business combination - distribution business Settlement of a pre-existing relationship - consultancy | ₽134,174 | 38% | ₽132,560 |
| business | 220,088 | 62% | 217,440 |
| | ₽354,262 | | ₽350,000 |

The total consideration of $\mathbb{P}350.0$ million included a consideration allocated to a pre-existing relationship with FRI. TGTI and FRI effectively terminated their consultancy services agreement between as a result of the acquisition. Accordingly, $\mathbb{P}217.4$ million loss was recognized and presented under "Gain on significant acquisitions - net" in the 2014 consolidated statement of comprehensive income.

The Company's consolidated revenue and net income would have increased by P13.0 million and P2.1 million, respectively, for the year ended December 31, 2014 had the acquisition of FRI taken place on January 1, 2014. Total revenue and net income of FRI included in the 2014 consolidated statement of comprehensive amounted to P1.1 million and P0.2 million, respectively.



The net cash outflow on the acquisition is as follows:

| | Amount |
|--|----------------|
| | (In Thousands) |
| Settlement of a pre-existing relationship (presented | |
| under operating activities) | ₽217,440 |
| Purchase consideration | 132,560 |
| Cash and cash equivalents acquired from the subsidiary | (38,685) |
| | ₽311,315 |

Acquisition of non-controlling interest in PLC

Parallax and SLW (wholly owned subsidiaries) acquired additional interest in PLC on April 23, 2013 for a total consideration of #340.0 million. The acquisition of additional shares by Parallax and SLW resulted to the Parent Company acquiring control over PLC with effective ownership interest of 58.1% as of April 2013 through December 31, 2013. The pooling of interest method was applied since Parallax, SLW and PLC are entities under common control. The excess of cost over PLC's net assets at the time of acquisition amounting to #252.0 million is recorded in equity as "Excess of cost over net asset value of an investment."

21. Goodwill

Goodwill acquired from business combinations as at December 31, 2015 and 2014 consist of:

| | Amount |
|------------------------------|----------------|
| | (In Thousands) |
| Acquisition of: | |
| Pacific Online (see Note 20) | ₽1,717,644 |
| FRI (see Note 20) | 110,934 |
| | ₽1,828,578 |

The goodwill from the acquisition of Pacific Online and FRI have been subjected to the annual impairment review in 2015. The Company did not identify any impairment indicators relating to Pacific Online's and FRI's goodwill as at December 31, 2015 and 2014 as it expects to realize the synergies from the business combinations.

Goodwill is subject to annual impairment testing. The recoverable amounts of the operations of Pacific Online and FRI has been determined based on a value in use calculation using cash flow projections based on financial budgets approved by management.

Key Assumptions Used in Value in Use Calculations

The calculation of value in use for the cash-generating units are most sensitive to the following assumptions explained as follows:

Pacific Online

Discount Rate. Discount rate reflect management's estimate of the risks specific to the cash generating unit. The pre-tax discount rate of 7.56% was used in 2015 based on the weighted average cost of capital of Pacific Online.



Terminal Values and Growth Rate. Terminal values included in the value in use computations as at December 31, 2015 amounted to 7,753.0 million. The growth rate used to extrapolate cash flow projections beyond the period covered by the most recent budgets/forecasts is 0%.

<u>FRI</u>

Discount Rate. Discount rate reflect management's estimate of the risks specific to the cashgenerating unit by applying a suitable weighted average cost of capital. The pre-tax discount rate used for the cash-generating unit is 12.64%.

Growth Rate. Growth rates and operating margins used to estimate future performance are equally based on past performance and experience of growth rates and operating margins achievable in the relevant industry. The range of terminal growth rate applied was 8.55% to 8.59%.

22. Other Noncurrent Assets

This account consists of:

| | 2015 | 2014 |
|--|--------------------------------|--------------------|
| | (In Thousands) | |
| Deferred input VAT Guarantee bonds (see Notes 24 and 41) Refundable deposits and construction bond | 2 637,997 45,000 | ₽711,779 40,000 |
| (see Note 38) | 18,236 8,934 | 17,930 8,375 |
| Others | <u>₽710,167</u> | <u>₽778,084</u> |

23. Loans Payable

Loans payable represents peso-denominated loans obtained from local banks with interest of 4.3% in 2015 and ranging from 3.8% to 5.5% in 2014. Loans payable have historically been renewed or rolled-over.

The Parent Company availed unsecured loans amounting to P1,000.0 million and made principal payments amounting to P3,000.0 million in 2015. The carrying amount of outstanding loans payable amounted to P1,000.0 million and P3,000.0 million as at December 31, 2015 and 2014, respectively.

Interest expense on loans payable charged to operations amounted to P39.5 million, P75.1 million and P40.0 million in 2015, 2014 and 2013 respectively (see Note 35).

Interest expense on loans payable amounting to P49.8 million was capitalized as part of investment properties in 2014. No interest expense was capitalized in 2015 and 2013 (see Note 17).



24. Trade and Other Current Liabilities

This account consists of:

| | 2015 | 2014 |
|---|-------------------|------------|
| | (In Thousands) | |
| Trade | ₽1,331,097 | ₽1,694,049 |
| Accrued expenses: | , , | , , |
| Land transfer fees | 68,743 | 57,132 |
| Selling | 46,472 | 68,806 |
| Professional and management fees | 53,239 | 51,499 |
| Others | 195,286 | 287,446 |
| Deferred income | 223,795 | 195,001 |
| Payables pertaining to land acquisitions | | |
| (see Note 12) | 131,024 | 166,074 |
| Advances from related parties (see Note 40) | 72,788 | 75,267 |
| Customers' deposits | 50,591 | 22,473 |
| Consultancy, software and license | | |
| and management fees payable | 37,484 | 17,088 |
| Refundable deposit and others | 225,456 | 295,505 |
| | ₽2,435,975 | ₽2,930,340 |

Trade payables are non-interest bearing with an average term of 90 days.

- Accrued expenses pertain to accruals for land transfer fees, professional and management fees, selling, interest, salaries, communication, rent and utilities and other expenses which are normally settled with an average term of 30 to 90 days.
- Deferred income represents unamortized discount on refundable deposits related to lease transactions (see Notes 38 and 41).
- Payables pertaining to land acquisitions represent unpaid purchase price of land acquired from various land owners in Tagaytay City, Batangas and Cavite (see Note 12). These are noninterest-bearing and are due and demandable.
- Customers' deposits pertain to collections received from buyers for projects with pending recognition of sale.
- Consultancy, software and license fees, and management fees payable relate to the following agreements:
 - a. Consultancy Agreements

Pacific Online and its subsidiaries hired the services of several consultants for its gaming operations. Consultancy fees are based on a certain percentage of the gross amount of ticket sales of certain variants of lottery operations of PCSO. Consultancy fees amounted to P68.5 million in 2015 and P46.6 million in 2014 (see Note 30).



b. Scientific Games

On February 15, 2005, Pacific Online entered into a contract with Scientific Games, a company incorporated under the laws of the Republic of Ireland, for the supply of computer hardware and operating system software. Under the terms of the "Contract for the Supply of the Visayas-Mindanao Online Lottery System," Scientific Games provided 900 online lottery terminals and terminal software necessary for Pacific Online's leasing operations. In consideration, Pacific Online shall pay Scientific Games a pre-agreed percentage of its revenue from PCSO's conduct of online lottery games using the computer hardware and operating system provided by Scientific Games. The Contract shall continue as long as Pacific Online's Equipment Lease Agreement (ELA) with PCSO is in effect.

On October 2, 2012, Pacific Online and Scientific Games amended the lottery terminals and terminals software agreement dated February 5, 2005 wherein Scientific Games provided Pacific Online with a license extension for the terminal software for a period from April 1, 2013 until August 31, 2015, and for the supply of additional terminals for the 2012 Amended ELA.

On November 20, 2015, Pacific Online and Scientific Games further amended the CVMOLS, extending the term of the contract from September 1, 2015 until July 31, 2018 and for Scientific Games to supply 1,500 brand new terminals to the Parent Company. The amended contract also removed the provision for the Inactive Terminal Fee of US\$25.00 per terminal per month for any additional terminals not connected to the software provided by Scientific Games.

Software and license fees amounted to P59.7 million in 2015 and P36.2 million in 2014 (see Note 30).

c. Intralot

i) On March 13, 2006, Pacific Online entered into a contract with Intralot, a company incorporated under the laws of Greece, for the supply of online lottery system necessary for the operation of a new online lottery system effective December 8, 2006. Under the terms of the "Contract for the Supply of the Visayas-Mindanao Online Lottery System," Intralot provided Pacific Online the hardware, operating system software and terminals (collectively referred to as the "System") and the training required to operate the System. In consideration, Pacific Online shall pay Intralot a pre-agreed percentage of the revenue generated by the terminals from PCSO's conduct of online lottery games running on the System, including without limitation, the revenue from the ELA contract or a fixed amount of US\$110 per terminal per month, whichever is higher. The Contract shall continue as long as Pacific Online's ELA with PCSO is in effect.

On July 10, 2006, Intralot entered into an agreement with Intralot Inc., a subsidiary domiciled in Atlanta, Georgia, wherein Intralot assigned to Intralot, Inc. the whole of its contract with Pacific Online, including all its rights and obligations arising from it.

On August 16, 2012, Pacific Online and Intralot further agreed to amend the supply agreement for the latter to supply reconditioned or refurbished lotto terminals to the former. These additional terminals are ordered to enable Pacific Online to serve the requirements of PCSO in the 2012 Amended ELA. However, Pacific Online has the



option to order from Intralot brand new lotto terminals at a higher price per unit. Pacific Online paid Intralot a pre-agreed percentage of the revenue generated by the terminals from PCSO's online lottery operations in Luzon or US\$110.00 per terminal whichever is higher.

On September 6, 2013, Pacific Online and Intralot further agreed to amend the supply agreement for the latter to provide for additional terminals to enable Pacific Online to expand its online lottery operations. Furthermore, effective April 1, 2013, Pacific Online and Intralot agreed to lower the percentage of revenues paid by the former to the latter.

As at the date of the auditor's report, the amendment to the contract is still under negotiation between Pacific Online and Intralot. In the meantime, the parties have provisionally agreed to use the old lease rate agreed upon on the amendment dated September 6, 2013.

Software and license fees amounted to P113.0 million in 2015 and P45.4 million in 2014 (see Note 30).

- ii) TGTI has a contract with Intralot for the supply of online lottery system (lottery equipment) accounted for as a finance lease. TGTI is being charged a certain percentage of equipment rental from the revenue from PCSO. On July 15, 2008, the Lease Contract between TGTI and Intralot was modified such that instead of receiving monthly remuneration calculated on a percentage basis of the gross receipts of TGTI from ELA, Intralot now receive monthly remuneration calculated on a percentage basis of the Gross Receipts of PCSO from its Online Keno games. On March 22, 2011, the Lease Contract between TGTI and Intralot was further modified to reduce the percentage charged by Intralot to TGTI and that TGTI undertakes a letter of guarantee amounting to ₱20.0 million not later than March 28, 2011 in order for TGTI to secure the payment of Intralot's remuneration. The said guarantee bond is recognized under "Other noncurrent assets" account in the 2014 consolidated statement of financial position (see Note 22).
- d. Management Agreement

Pacific Online and its subsidiaries entered into a Management Agreement with AB Gaming and Leisure Exponent Specialist, Inc. ("Manager") for the latter to provide investment and management counsel and to act as manager and overseer of its operations. In consideration of the Manager's services, Pacific Online shall pay a monthly fee of P0.1 million and an amount equivalent to ten percent (10%) of the annual earnings before interest, taxes, depreciation, and amortization (EBITDA). Management fees amounting to P22.9 million in 2015 and P28.1 million in 2014 were presented as part of "Management and professional fees" account under "General and administrative expenses" in the consolidated statements of comprehensive income (see Note 34).



Covenants. The loan agreements provide certain restrictions and requirements principally with respect to maintenance of required financial ratios and material change in ownership or control. As at December 31, 2015 and 2014, the Parent Company is in compliance with the terms of its loan covenants.

Repayment Schedule

The repayment schedules of long-term debt are as follows:

| | 2015 | 2014 |
|-----------|------------|--------------|
| | (1) | n Thousands) |
| 2015 | ₽- | ₽12,500 |
| 2016 | 362,500 | 150,000 |
| 2017 | 885,096 | 150,000 |
| 2018 | 933,013 | 150,000 |
| 2019 | 1,973,638 | 1,250,000 |
| 2020 | 830,128 | 37,500 |
| - <u></u> | ₽4,984,375 | ₽1,750,000 |

Interest expense on loans from long-term debt amounting to P30.5 million and P111.0 million in 2014 and 2013, respectively, were capitalized as part of "Investment properties" account in the consolidated statements of financial position (see Note 17).

26. Nontrade Liability

On May 20, 2013, Belle, PLAI, BGRHC, ABLGI and LRWC entered into a Memorandum of Agreement, whereby Belle and PLAI have agreed to grant ABLGI the right to a settlement amount ("Settlement") in consideration of the waiver of ABLGI's rights as casino operator, the termination ABLGI agreements and the grant of advances of P4,000.0 million (ABLGI advance) as funding for the construction of the casino integrated resort building. As at December 31, 2013, the settlement amounts of P283.5 million was presented as "ABLGI payments" pending finalization of the terms and repayment periods under the implementing agreement (see Note 34).

In December 2014, the implementing agreement has been executed with effectivity of terms and conditions retrospective January 1, 2014. The P4,000.0 million ABLGI advance was determined as the fair value of ABLGI's Settlement. In 2015, ABLGI advanced additional P780.0 million. Such liability shall be accreted over the lease term using the EIR method.

The interest component of the ABGLI advance amounting to P651.7 million and P533.3 were recognized as "Accretion of nontrade liability" in the 2015 and 2014 consolidated statements of comprehensive income. Payments made to ABLGI amounted to P377.9 million and P292.1 million in 2015 and 2014, respectively.

The carrying value of nontrade liability amounted to P5,295.1 million and P4,241.3 million as at December 31, 2015 and 2014, respectively.



- 64 -

27. Equity

Capital Stock

The composition of the Parent Company's common shares of stock follows:

| | , | 2015 | | 2014 |
|---------------------------|----------------|-----------------|----------------|-----------------|
| | Number | | Number | · · . |
| | of Shares | Amount | of Shares | Amount |
| Authorized - Pl par value | 14,000,000,000 | ₽14,000,000,000 | 14,000,000,000 | ₽14,000,000,000 |
| Issued and outstanding | 10,518,853,857 | 10,518,853,857 | 10,559,382,799 | 10,559,382,799 |

In 2015, the Parent Company issued additional 1,617,058 common shares at the offer price of P1.00 per share.

The following summarizes the information on the Parent Company's registration of securities under the Securities Regulation Code:

| | Authorized | Number of | Issue/ |
|----------------------|-----------------|-----------------|---------------|
| Date of SEC Approval | Shares | Shares Issued | Offer Price |
| August 20, 1973 | 6,000,000,000 | 6,000,000,000 | ₽ 0.01 |
| March 19, 1976 | 2,000,000,000 | 464,900,000 | 0.01 |
| December 7, 1990 | - | 920,000,000 | 0.01 |
| 1990 | - | 833,500,000 | 0.01 |
| October 19,1990 | (7,000,000,000) | (8,136,216,000) | 0.01 |
| June 18, 1991 | _ | 3,381,840 | 0.01 |
| 1991 | - | 47,435,860 | 1.00 |
| 1992 | - | 11,005,500 | 1.00 |
| December 7, 1993 | _ | 473,550,000 | 1.00 |
| 1993 | - | 95,573,400 | 1.00 |
| January 24, 1994 | _ | 100,000,000 | 1.00 |
| August 3, 1994 | - | 2,057,948 | 7.00 |
| August 3, 1994 | _ | 960,375 | 10.00 |
| June 6, 1995 | _ | 138,257,863 | 1.00 |
| February 14, 1995 | 1,000,000,000 | - | 1.00 |
| March 8, 1995 | _ | 312,068,408 | 1.00 |
| March 17, 1995 | 2,000,000,000 | - | 1.00 |
| March 28, 1995 | - | 627,068,412 | 1.00 |
| July 5, 1995 | | 78,060,262 | 1.00 |
| September 1, 1995 | | 100,000,000 | 1.00 |
| March 1, 1995 | _ | 94,857,072 | 1.00 |
| September 13, 1995 | | 103,423,030 | 1.00 |
| 1995 | - | 123,990,631 | 1.00 |
| 1996 | | 386,225,990 | 1.00 |
| February 21, 1997 | 10,000,000,000 | - | 1.00 |
| 1997 | | 57,493,686 | 1.00 |
| 1998 | _ | 36,325,586 | 1.00 |
| March 19, 1999 | - | 16,600,000 | 1.00 |
| April 26, 1999 | _ | 450,000,000 | 1.00 |
| April 27, 1999 | - | 300,000,000 | 1.00 |
| 1999 | - | 306,109,896 | 1.00 |

(Forward)



| Date of SEC Approval | Authorized | Number of Shares Issued | Issue/ Offer Price |
|----------------------|---------------------------------------|----------------------------|-----------------------|
| 2000 | · · · · · · · · · · · · · · · · · · · | 2,266,666 | ₽1.00 |
| 2001 | - | 2,402,003,117 | 1.00 |
| April 14, 2011 | - | 2,700,000,000 | 1.95 |
| July 18, 2011 | | 119,869,990 | 3.00 |
| July 18, 2011 | | 1,388,613,267 | 3.00 |
| October 6, 2015 | | 1,617,058 | 1.00 |
| | 14,000,000,000 | 10,560,999,857 | |

In a special meeting on November 18, 1989, the stockholders approved the increase in par value of capital stock from P0.01 to P1.00 and the decrease in the number of shares of authorized from 8.0 billion to 1.0 billion common shares. The resulting increase in par and reduction in the number of shares was approved by the Philippine Securities and Exchange Commission (SEC) on October 19, 1990.

On February 14, 1995, the SEC approved the increase in authorized capital stock from 1.0 billion shares with a par value of P1.00 to 2.0 billion shares with the same par value. Subsequently, on March 17, 1995, the SEC approved another increase in authorized capital stock from 2.0 billion shares to 4.0 billion shares with the same par value.

On February 21, 1997, the SEC approved the increase in the authorized capital stock from 4.0 billion shares at a par value of $\mathbb{P}1.00$ per share to 20.0 billion shares divided into 6.0 billion preferred shares and 14 billion common shares, both at $\mathbb{P}1.00$ par value.

The Parent Company declared stock dividends in 1991 and 1995. The total number of shareholders of the Parent Company is 1,832 and 1,855 as at December 31, 2015 and 2014, respectively.

Treasury Shares

During 2015, the Parent Company has repurchased a total of 42,146,000 Parent Company common shares at a total cost amounting to ₱134.4 million

Cost of Parent Company Shares Held by Subsidiaries/Associates Details of this account as at December 31 follow:

| | 2015 | 2014 |
|---|------------|------------|
| | (In) | Thousands) |
| Cost of Parent Company Common and Preferred Held by Subsidiaries/Associates | ₽1,647,290 | ₽1,502,486 |
| Loss on Disposal of Parent Company Common Shares Held by Subsidiaries/Associates | 104,839 | 104,839 |
| | ₽1,752,129 | ₽1,607,325 |

Parallax, SLW, PLC, Pacific Online and other subsidiaries collectively hold 353,271,183 and 314,415,819 common shares of the Parent Company as at December 31, 2015 and 2014, respectively. These are presented as "Cost of Parent Company common and preferred shares held by subsidiaries" in the consolidated statements of financial position.



Non-controlling Interests

In 2015 and 2014, subsidiaries of the Parent Company acquired and sold interest in fellow subsidiaries. These were accounted for as equity transactions with a corresponding adjustment to non-controlling interest.

Acquisition of non-controlling interests related to these transactions amounted to P74.9 million and P231.7 million in 2015 and 2014, respectively. Disposals, on the other hand, of non-controlling interest, particularly in Pacific Online, amounted to P254.7 million in 2014.

Retained Earnings

The Parent Company's retained earnings available for dividend declaration, computed based on the regulatory requirements of SEC amounted to P4,808.3 million and P6,378.5 million as at December 31, 2015 and 2014, respectively. The difference between the consolidated retained earnings and the Parent Company's retained earnings available for dividend declaration primarily consists of undistributed earnings of subsidiaries and equity in net earnings of associates. For purposes of dividend declaration, income arising from lease of buildings of City of Dreams Manila is accounted for under operating lease similar to treatment for income tax purposes (see Notes 37 and 38).

Dividends

On January 27, 2015, the Parent Company's Board of Directors ("BOD") approved the declaration of a special dividend of Eighteen Centavos (P0.18) per share, totaling P1,900.7 million, payable on March 9, 2015 to stockholders of record as of February 10, 2015. On July 31, 2015, the Parent Company's BOD approved the declaration of dividend of P0.095 per share, totaling P1,001.8 million, payable on August 28, 2015 to stockholders of record as of August 14, 2015. Total dividends above are inclusive of dividends paid to related party shareholders amounting to P89.8 million.

On April 28, 2014, the Parent Company's BOD approved the declaration of cash dividends of Two Centavos (P0.02) per share, totaling $\Huge{P}211.2$ million, inclusive of dividends paid to related party shareholders amounting to $\Huge{P}5.4$ million. The record date to determine the shareholders entitled to receive the cash dividends was set to May 13, 2014 with the payment made on June 2, 2014. No dividends on common stock were declared in 2013.

On February 29, 2016, the Parent Company' BOD approved the declaration of cash dividends of Nine-and-a-Half Centavos (Php0.095) per share, approximately totaling P1,000.0 million. The record date to determine the shareholders entitled to receive the cash dividends was set to March 14, 2016 with the payment set on March 29, 2016.

28. Gaming Revenue Share

PLAI started to recognize its gaming revenue share following the soft opening of the City of Dreams Manila integrated resort and casino operations on December 14, 2014. Gaming revenue share is determined as follows:

| | 2015 | 2014 |
|---|-------------------------|--------------------|
| | (In Th | misands) |
| Gaming revenue share - gross Less PAGCOR license fee paid by MELCO | ₽1,008,317 (252,079) | ₽45,674 (6,865) |
| Gaming revenue share - net | ₽756,238 | ₽38,809 |

As of December 31, 2015 and 2014, the uncollected gaming revenue share recognized under "Receivables - net" in the consolidated statements of financial position amounted to ₱136.3 million and ₱38.8 million respectively (see Note 11).

29. Other Revenue

This account consists of:

| | 2015 | 2014 | 2013 |
|---|------------------|----------------|---------|
| | | (In Thousands) | |
| Commission and distribution income Amortization of discount on trade | ₽ 180,499 | ₽81,578 | ₽1,489 |
| receivables (see Note 11) | 56,768 | 9,954 | 32,280 |
| Income from forfeitures | 60,712 | 39,978 | 10,800 |
| Dividend income | 23,209 | 22,443 | |
| Income from playing rights | 6,620 | 2,143 | 3,304 |
| Penalty | 2,593 | 2,398 | 8,720 |
| Others | 2,478 | 3,230 | 3,027 |
| | P332,879 | ₽161,724 | ₽59,620 |

Commission and distribution income is recognized as a certain percentage of sales of PCSO lottery, sweepstakes and instant scratch tickets.

Income from forfeitures represents deposits, and to a certain extent, installment payments from customers forfeited in the event of default and/or cancellations of real estate sales.

Dividend income pertains to dividends received from SM Prime Holdings Inc., an AFS financial asset.

Penalty pertains to income from surcharges for buyers' default and late payments. Income is recognized when penalty is actually collected.

Others pertain to revenues from sale of scrap supplies and various administrative fees during the year.

30. Cost of Lottery Services

This account consists of:

| | 2015 | 2014 |
|--|---|---|
| | (In Th | housands) |
| Software and license fees (see Note 24) Operating supplies Communication fees Depreciation and amortization (see Note 18) Consultancy fees (see Note 24) Online Lottery System Expenses | ₽172,672 159,183 87,195 73,128 68,457 34,507 | ₱81,654 45,339 63,780 68,643 46,605 |
| Ommit Lottery System Expenses | ₽595,142 | ₽306,021 |

31. Cost of Gaming Operations

This account consists of:

| | 2015 | 2014 |
|--|----------|-----------------|
| | (In Th | iousands) |
| Amortization of intangible asset (Note 19) | ₽279,211 | ₽ 11,634 |
| Consultancy fees (Note 41) | 76,003 | 7,075 |
| Marketing expenses | 11,760 | - |
| Payroll-related expenses | 9,811 | - |
| Representation and entertainment | 2,628 | |
| Transportation and travel | 2,610 | - |
| | ₽382,023 | ₽18,709 |

32. Cost of Real Estate and Club Shares Sold

This account consists of:

| | 2015 | 2014 | 2013 |
|--------------------------|----------|------------------|----------|
| | | (In Thousands) | |
| Materials and labor | ₽100,466 | ₽8 0,057 | ₽58,301 |
| Land | 37,396 | 29,799 | 21,701 |
| Cost of club shares sold | _ | _ | 23,735 |
| Overhead and others | 20,080 | 16,000 | 11,652 |
| | ₽157,942 | ₽ 125,856 | ₽115,389 |

33. Cost of Services for Property Management

This account consists of:

| | 2015 | 2014 | 2013 |
|--------------------------------------|---------------------------|-------------------|-------------------|
| | | (In Thousands) | |
| Water services Power and maintenance | ₽ 51,224 28,984 | ₽61,328 26,724 | ₽16,014 44,255 |
| | ₽80,208 | ₽88,052 | ₽60,269 |

The cost of services for property management includes depreciation and amortization amounting to P11.7 million in 2015 and P8.3 million in 2014. There was no depreciation and amortization recognized under "Cost of services for property management" in 2013.

34. General and Administrative Expenses

This account consists of:

| | 2015 | 2014 | 2013 |
|---|----------|----------------|-------------|
| | | (In Thousands) | |
| Personnel costs (see Notes 39 and 40) | ₽306,547 | ₽194,728 | ₽83,992 |
| Management and professional fees | , | , | |
| (Notes 40 and 41) | 102,651 | 66,272 | 22,546 |
| Rentals and utilities | | , | |
| (see Notes 38 and 40) | 92,596 | 54,708 | 41,245 |
| Transportation and travel | 89,910 | 69,101 | 4,864 |
| Taxes and licenses | 67,530 | 98,071 | 30,339 |
| Depreciation and amortization | | | |
| (see Note 18) | 67,102 | 52,001 | 34,939 |
| Representation and entertainment | 49,837 | 25,017 | 4,636 |
| Marketing and advertising (see Note 40) | 47,793 | 84,078 | 60,240 |
| Communication | 20,936 | 1,839 | 1,380 |
| Repairs and maintenance | 20,590 | 13,440 | 20,280 |
| Selling expenses | 20,042 | 19,741 | 23,914 |
| Security and janitorial | 19,813 | 11,751 | 14,379 |
| Registration fees | 9,615 | 4,224 | 2,778 |
| Insurance | 2,012 | 985 | 84 0 |
| ABLGI payments (see Note 26) | _ | - | 283,501 |
| Others | 33,440 | 35,552 | 8,966 |
| | ₽950,414 | ₽731,508 | ₽638,839 |

Others pertain to office supplies, insurance, seminar fees and association dues incurred during the year.

Personnel Costs

| | 2015 | 2014 | 2013 |
|------------------------------|------------------|------------------|---------------------|
| | | (In Thousands) | |
| Salaries and wages | ₽267,484 | ₽ 170,585 | ₽70,83 3 |
| Pension costs (see Note 39) | 20,241 | 8,913 | 5,318 |
| Employee benefits and others | 18,822 | 15,230 | 7,841 |
| | ₽306,54 7 | ₽ 194,728 | ₽ 83,992 |

35. Interest Income and Interest Expense

The sources of the Company's interest income follow:

| | 2015 | 2014 | 2013 |
|--|----------------|----------------|---------|
| | ····· | (In Thousands) | |
| Cash in banks (see Note 9) Cash equivalents (see Note 9): | ₽3,65 9 | ₽9,869 | ₽2,024 |
| With related banks (see Note 40) | 22,050 | 6,666 | 10,569 |
| With other banks | 7,501 | 500 | 514 |
| HTM investments (see Note 40) | | 12,944 | 38,725 |
| Escrow fund (see Note 41) | - | - | 4,112 |
| Others | 1,260 | _ | 168 |
| | ₽34,470 | ₽29,979 | ₽56,112 |

The sources of the Company's interest expense follow:

| | 2015 | 2014 | 2013 |
|--------------------------------------|------------------|----------------|----------|
| | | (In Thousands) | |
| Long-term debt (see Notes 25 and 40) | ₽218,493 | ₽ 8,841 | ₽33,955 |
| Loans payable (see Notes 23 and 40) | 39,549 | 75,078 | 40,036 |
| Finance lease obligation | 10,883 | 8,923 | _ |
| Assignment of receivables | 774 | 2,725 | 25,653 |
| Others | 4,278 | 3,156 | 4,208 |
| | ₽ 273,977 | ₽98,723 | ₽103,852 |

36. Other Income (Charges)

This account consists of:

| | 2015 | 2014 | 2013 |
|--|--------------------------------|------------------------------|--------------|
| | | In Thousands) | |
| Gain on sale of available-for-sale investments (see Note 16) Unrealized mark-to-market gain on | ₽90,342 | ₩ | ₽- |
| investments held for trading (see Note 10) Bank service charges Excess input VAT | (43,464) (42,388) 23,631 | 34,206 (29,292) 10,997 | (3,799) - |
| Gain on sale of investments held for trading (see Note 10) | 7,439 | 22,296 | _ |
| Reversal of (provision for) allowance: Probable loss on other assets - net (see Note 14) | 34,951 | (9,034) | (4,418) |
| Doubtful accounts on trade and other receivables (see Note 11) | (32,437) | (5,492) | (352) |
| Doubtful accounts on advances to associates (see Note 15) | | (40) | - |

(Forward)

| | 2015 | 2014 | 2013 |
|---|--------------|----------------|----------------|
| | | (In Thousands) | |
| Reversal of (provision for) allowance: | | | |
| Impairment on investment in associates | | | |
| (see Note 15) | ₽ 255 | ₽ | P _ |
| Impairment on advances to related | | | |
| parties (see Note 40) | _ | _ | 4,137 |
| Gain on sale of other assets (see Note 14) | 1,850 | | - |
| Gain (loss) on sale of property and equipment | | | |
| (see Note 18) | (397) | 451 | 72,026 |
| Gain on sale of held-to-maturity investments | - | 31,353 | _ |
| Recycling of share in cumulative translation | | | |
| adjustments of AFS financial asset | | | |
| (see Note 41) | - | (58,319) | - |
| Proceeds from insurance claims | _ | 20,684 | _ |
| Others - net | 4,609 | (3,063) | 13,458 |
| | ₽44,391 | ₽14,747 | ₽81,052 |

37. Income Taxes

The provision for current income tax consists of the following:

| | 2015 | 2014 | 2013 |
|-------------------------|----------|------------------|----------|
| | | (In Thousands) | |
| RCIT | ₽284,785 | ₽134,470 | ₽303,870 |
| MCIT | 21,511 | 18,586 | _ |
| Capital gains tax (CGT) | - | 26,887 | 1,707 |
| | ₽306,296 | ₽ 179,943 | ₽305,577 |

As at December 31, 2015, the Parent Company can claim the carryforward benefit of NOLCO amounting to ₱531.6 million incurred in 2014 as deduction against future taxable income until 2017. As at December 31, 2015, the Parent Company can claim the carryforward benefits of excess MCIT over RCIT amounting to ₱21.5 million incurred in 2015 and ₱18.6 million incurred in 2014 as deduction against future taxable income until 2018 and 2017, respectively. The carryforward benefit of excess MCIT over RCIT as at December 31, 2012 amounting to ₱17.8 million was claimed by the Parent Company as tax credit against regular income tax in 2013.

As at December 31, 2015, PLC can claim the carryforward benefits of NOLCO amounting to $\mathbb{P}0.1$ million, $\mathbb{P}24.6$ million and $\mathbb{P}0.1$ million incurred in 2015, 2014 and 2013, respectively, as deduction against future taxable income until 2018, 2017 and 2016, respectively. As at December 31, 2015, PLC can claim the carryforward benefit of excess MCIT over RCIT amounting to $\mathbb{P}0.6$ million incurred in 2015 against future taxable income until 2018.

For the year ended December 31, 2015 and 2014, PLAI elected to use Optional Standard Deduction in computing its taxable income.

As at December 31, 2015, LotoPac can claim the carryforward benefits of NOLCO amounting to P0.1 million, P0.2 million and P0.1 million incurred in 2015, 2014 and 2013, respectively, as deduction against future taxable income until 2018, 2017 and 2016, respectively.

The components of deferred tax assets of the subsidiaries are as follows:

| | 2015 | 2014 |
|--|------------|----------|
| | (In Th | ousands) |
| Accrued expenses | ₽29,759 | ₽25,995 |
| Unamortized past service costs | 2,288 | 5,727 |
| Pension liability | 9,240 | 5,321 |
| Allowance for impairment losses on trade | y = | -, |
| and other receivables | 718 | 1,811 |
| Unrealized foreign exchange loss | 256 | 651 |
| Others | _ | 1,729 |
| | ₽42,261 | ₽41,234 |

The components of the net deferred tax liabilities of the Parent Company are as follows:

| | 2015 | 2014 |
|--|-------------------|------------|
| | (In I | Thousands) |
| Deferred tax assets: | | |
| Construction cost | ₽3,211,999 | ₽1,692,294 |
| Estimated liability on construction costs | 767,051 | 310,508 |
| NOLCO | 159,473 | 170,205 |
| Nontrade liability | 154,517 | 72,377 |
| MCIT | 40,097 | 18,586 |
| Deferred lease income | 39,157 | 30,519 |
| Discount on trade receivables | 16,608 | 16,979 |
| Accrued selling expenses | 13.942 | 18,057 |
| Unrealized profit on sale of club shares | , | |
| to associates | 9,327 | 9,327 |
| Doubtful accounts | 7,140 | , |
| Pension liability | 1,332 | |
| Unamortized past service costs | 1,324 | 1,523 |
| Accretion of refundable deposits | 997 | 1,054 |
| Accrued rent | 576 | 739 |
| Net unrealized foreign exchange loss and others | | 14,587 |
| | 4,423,540 | 2,356,755 |
| Deferred tax liabilities: | | |
| Finance lease receivable | (5,143,576) | (2,876,848 |
| Accumulated depreciation | (205,480) | (71,808 |
| Unrealized gain on sale of real estate | (87,656) | (38,555 |
| Accrued rent | (71,099) | (47,746 |
| Unaccreted discount on refundable deposits | (41,204) | (31,733 |
| Capitalized rent expense | (25,501) | (26,936 |
| Deferred lease expense | (869) | (946 |
| Deferred income on real estate sales | (797) | (797 |
| Capitalized interest expense | _ | (57,393 |
| Unrealized gain on AFS financial asset | _ | (9,735 |
| Pension asset | _ | (331 |
| Unrealized foreign exchange gain - net | (13,462) | (156 |
| On our zor of or on one of the second s | (5,589,644) | (3,162,984 |
| Jet deferred tax liability | (₽1,166,104) | (₽806,229 |

The components of the Company's temporary differences as at December 31, 2015 and 2014 for which deferred tax assets were not recognized follows:

| | 2015 | 2014 |
|---|------------|------------|
| | (In | Thousands) |
| Allowances for: | | |
| Impairment of project development costs | ₽2,136,820 | ₽2,136,820 |
| Doubtful accounts | 607,527 | 607,912 |
| Impairment losses | 357,113 | 362,543 |
| Probable losses | 95,852 | 95,852 |
| NOLCO | 25,273 | 43,637 |
| Excess MCIT over RCIT | 601 | - |
| | ₽3,223,186 | ₽3,246,764 |

The deferred tax assets of the above temporary differences amounting to P934.0 million and P942.5 million as at December 31, 2015 and 2014, respectively, were not recognized since management believes that it is not probable that taxable income will be available against which the deferred tax assets can be utilized.

For income tax purposes, lease of the building structures accounted for as finance lease are treated as operating lease (see Note 38).

The reconciliation between the provision for income tax computed at statutory tax rate and the provision for income tax shown in the consolidated statement of comprehensive income is as follows:

| | 2015 | 2014 | 2013 |
|---------------------------------------|----------|------------------|------------|
| | | (In Thousands) | |
| Income tax at statutory income | | | |
| tax rate of 30% | ₽628,153 | ₽8 07,043 | ₽1,490,914 |
| Income tax effects of: | | | |
| Nondeductible expenses and others | 49,319 | 41,030 | 11,942 |
| Nontaxable income | (21,990) | (744,753) | (223,256) |
| MCIT | 21,511 | 18,586 | - |
| Mark-to-market loss (gain) | | | |
| on securities | 13,039 | (9,912) | - |
| Income subjected to final tax | (12,155) | (7,018) | (16,781) |
| Change in unrecognized deferred | | | |
| tax assets | (8,543) | 1,606 | 69,003 |
| Income subjected to capital gains tax | <u> </u> | 26,887 | 1,707 |
| | ₽669,334 | ₽133,469 | ₽1,333,529 |

Philippine Economic Zone Authority (PEZA)

In 2010, the Company's pre-qualification clearance from PEZA in relation with its efforts to secure a Tourism Economic Zone status for a portion of its flagship project, Tagaytay Highlands, has been approved. However, as at March 6, 2015, this approval has not yet been issued with a Presidential Proclamation.

On October 11, 2012, Presidential Proclamation No. 491 has been issued creating and designating eleven parcels of land with an aggregate area of approximately 69,510 square meters located at Aseana Business Park, Paranaque City, as Tourism Economic Zone. Consequently, on November 27, 2012, the Parent Company received its Certificate of Registration from PEZA as the developer of the City of Dreams Manila. The Company shall not be entitled to PEZA incentives.

38. Lease Commitments

Lease Agreement with MCE Leisure (Philippines) Corporation (MCE Leisure) On October 25, 2012, the Parent Company, as a lessor, entered into a lease agreement with MCE Leisure for the lease of land and building structures to be used in the City of Dreams Manila project ("the Project"). The lease period is co-terminus with the operating agreement between the Company and MCE Leisure which is effective on March 13, 2013 until the expiration of the License on July 11, 2033.

Finance Lease

The Company made an assessment at inception of the lease and recorded the lease of the building structures under a finance lease and the lease of the land under an operating lease.

The Company recognized a finance lease receivable equivalent to the net investment in the lease. The average implicit interest rate on the finance lease was 15.75% per annum at inception of the lease. Gain on finance lease was recognized for the excess of net investment over the construction cost of the building structures for phase 1 amounting to P2,324.4 million in 2013. The lease payments made by the lessee are split into an interest component and a principal component using the effective interest method. The lease receivable is reduced by the principal received. The interest component of the payments is recognized as "Interest income on finance lease" in the consolidated statement of comprehensive income.

In 2014, MCE Leisure and the Parent Company agreed to modify the cash flows. This resulted to the recognition of an P812.8 million loss on finance lease recognized in the Company's 2014 consolidated statement of comprehensive income.

In 2015, the Company initially recognized a finance lease receivable amounting to P6,585.0 million for the building structures for phase 2.

As at December 31, 2015 and 2014, the nominal amount of minimum lease payments and the carrying value of finance lease receivable are as follows:

| | 2015 | 2014 |
|---|-------------------------|----------------------|
| | (In T | housands) |
| Within one year | ₽1,503,473 | ₽774,5 31 |
| In more than one year and not more than five years | 7,543,652 | 5,157,185 |
| In more than five years | 37,910,938 | 29,020,448 |
| in nore unuit intersection | 46,958,063 | 34,952,164 |
| Unearned finance income | (29,812,809) | (25,362,672) |
| Net investment (present value of the minimum lease payments) Current portion of receivables under finance lease | 17,145,254 1,419,651 | 9,589,492 722,745 |
| Noncurrent portion of receivables under finance lease | ₽15,725,603 | ₽8,866,747 |

Interest income on finance lease amounted to P1,917.4 million, P1,409.2 million and P1,177.6 million in 2015, 2014 and 2013, respectively.

Operating Lease

The Parent Company recognized lease income on the lease of land by MCE Leisure amounting to ₱182.6 million in 2015 and 2014, and ₱152.1 million in 2013, respectively.

As at December 31, 2015 and 2014, the minimum lease payments of the Parent Company on the lease on the land are as follows:

| | 2015 | 2014 |
|--|----------------|------------|
| | (In Thousands) | |
| Within one year | ₽112,056 | ₽104,727 |
| In more than one year and not more than five years | 572,080 | 520,069 |
| In more than five years | 2,763,017 | 2,927,084 |
| | ₽3,447,153 | ₽3,551,880 |

The Company carried receivables relating to these leases of P357.1 million and P239.5 million under the "Receivables - net" account in the consolidated statements of financial position as at December 31, 2015 and 2014, respectively (see Note 11).

Costs incurred for these leases, which consists of taxes, property insurance and other costs, are presented under "Cost of lease income" account in the consolidated statements of comprehensive income.

Lease Agreements with PCSO

Pacific Online leases to PCSO its online lottery equipment and accessories for a period of 2 years and 4 months until July 31, 2015 as provided in the 2013 Amended ELA. Rental payment is based on certain percentage of gross amount of lotto ticket sales from the operation of all PCSO's lotto terminals or a fixed annual rental of P35,000 per terminal in commercial operation, whichever is higher. Rental income amounting to P937.1 million in 2015 and P574.7 million in 2014 is recorded under "Equipment rental and instant scratch ticket sales" in the 2015 and 2014 consolidated statements of comprehensive income, respectively. Future minimum rental income for the remaining lease term amounted to P369.6 million.

TGTI leases to PCSO online KENO games for a period of 10 years from the time the ELA will run in commercial operations. Rental payment is based on certain percentage of gross amount of Online KENO games from the operation of all PCSO's terminals or a fixed annual rental of ₱40,000 per terminal in commercial operation, whichever is higher. Rental income amounting to ₱522.2 million in 2015 and ₱254.0 million in 2014 is recorded under "Equipment rental and instant scratch ticket sales" in the 2015 and 2014 consolidated statements of comprehensive income, respectively. Future minimum rental income for the remaining lease terms are as follows:

| | Amount |
|--|--------------------|
| | (In Thousands) |
| Within one year After one year but not more than five years | ₽70,800 189,900 |

Company as a Lessee

Finance Lease

Lottery Equipment. The contracts for the supply of online lottery system entered into by Pacific Online with Scientific Games and Intralot and by TGTI with Intralot contain a lease which is accounted for as finance lease. These related equipment are included as part of "Lottery equipment" under "Property and equipment" account in the consolidated statements of financial position with carrying amount of P128.4 million and P123.3 million as at December 31, 2015 and 2014, respectively.

Future minimum lease payments under these finance leases together with the present value of the minimum lease payments are as follows:

| | 2015 | 2014 |
|---|----------------|---------|
| | (In Thousands) | |
| Within one year | ₽27,056 | ₽16,356 |
| After one year but not more than five years | 89,068 | 76,494 |
| More than five years | 12,766 | |
| Total future minimum lease payments | 128,890 | 92,850 |
| Less amount representing interest | 10,335 | _ |
| Present value of lease payments | 118,555 | 92,850 |
| Less current portion of obligations | | |
| under finance lease | 25,028 | 16,356 |
| Noncurrent portion of obligations | | |
| under finance lease | ₽93,527 | ₽76,494 |

The contracts of Pacific Online remain effective until July 31, 2015, the expiration date of the ELA. Payment to Scientific Games is based on a pre-agreed percentage of Pacific Online's revenue from PCSO's conduct of online lottery games running under the system provided by Scientific Games. Payment to Intralot is based on a pre-agreed percentage of the revenue generated by the terminals from PCSO's conduct of online lottery games running on the System, including without limitation, the revenue from the ELA contract or a fixed amount of US\$110 per terminal per month, whichever is higher. Payments to Scientific Games and Intralot include the non-lease elements which are presented as "Software and license fees" account under "Cost of lottery services" in the consolidated statements of comprehensive income.

The contract of TGTI with Intralot commenced upon the commercial operation of 200 outlets and remains effective for 10 years until September 30, 2020. Payment to Intralot is based on a preagreed percentage of the revenue generated by the terminals from PCSO's conduct of online lottery games running on the System.

Pacific Online initially recognized the finance lease liability based on the fair value of the equipment or the sales price since the minimum lease payments cannot be established, as the monthly payment varies depending on the revenue generated by the leased equipment.

Transportation Equipment. Pacific Online and LCC has finance leases covering its transportation equipment subject to a two-year term until April 2015. Future minimum lease payments under these finance leases together with the present value of the minimum lease payments are as follows:

| | 2015 | 2014 |
|---|----------------|------------------|
| | (In Thousands) | |
| Within one year | ₽181 | ₽ 928 |
| After one year but not more than five years | _ | 198 |
| Total future minimum lease payments | 181 | 1,126 |
| Less amount representing interest | 8 | _ |
| Present value of lease payments | 173 | 1,126 |
| Less current portion of installment payable | 173 | 928 |
| Noncurrent portion of installment payable | ₽- | ₽198 |

Other Operating Lease Agreements

The Parent Company entered into a lease agreement for a parcel of land situated in Aseana Business Park, Parañaque City. The 20,218 square meter land area lease shall be for a period of 10 years commencing on April 23, 2010, inclusive of two years construction period. Rental payments are subject to escalation as stated in the agreement. The contract may be renewed or extended by written agreement of the parties and upon such terms and conditions that are mutually acceptable to them. The Parent Company also paid P4.4 million refundable deposit which formed part of "Other noncurrent assets - others" in the consolidated statements of financial position (see Note 22). On April 15, 2012, the parties agreed to extend the lease term for an additional 15 years ending on April 22, 2035.

As at December 31, 2014 and 2013, the operating lease cost amounting to P29.1 million and P27.3 million were capitalized to leasehold improvements as the Company has started construction of the integrated resort.

The Company entered into an operating lease agreement with SM Land, Inc., a related party, covering its new office space (see Note 40). The lease shall be for a period of 5 years commencing on August 1, 2012. Rental payments are subject to annual escalation adjustments. Total rent expense charged to operations relating to this transaction amounted to P10.5 million in 2015, 2014 and 2012 (see Note 34). The Company also paid P2.4 million refundable deposit which is included as part of "Other noncurrent assets" account in the consolidated statements of financial position (see Note 22).

The Company also has several operating lease arrangements on parking lots, machineries, office and transportation equipment. Total rent expense charged to operations relating to these lease agreements amounted to P1.2 million each in 2015 and 2014, and P1.1 million in 2013, respectively (see Note 34).

The future minimum rental payments by the Company under the operating lease agreements are as follows:

| | 2015 | 2014 | |
|--|---|-------------------------------|--|
| | (In Thousands) | | |
| Within one year After one year but not more than five years After more than five years | 2 44,486 157,086 857,248 | ₽41,780 161,232 897,588 | |
| Aller more dian new yours | ₽1,058,820 | ₽1,100,600 | |

39. Pension Costs

The Parent Company and certain of its subsidiaries have funded, noncontributory defined benefit pension plans covering all regular and permanent employees. The benefits are based on employees' projected salaries and number of years of service. Costs are determined in accordance with the actuarial study, the latest of which is dated December 31, 2015.

PLC is covered under Republic Act No. 7641 which provides a defined benefit minimum guarantee for its qualified employees.

The following tables summarize the components of pension costs recognized in the consolidated statements of comprehensive income and the pension asset and pension liability recognized in the consolidated statements of financial position.

| | 2015 | 2014 | 2013 |
|---|---------|----------------|---------|
| | | (In Thousands) | |
| Current service cost | ₽19,566 | ₽11,114 | ₽5,578 |
| Interest cost on defined benefit obligation | 7,151 | 3,279 | 3,900 |
| Interest income on plan assets | (6,480) | (5,535) | (4,166) |
| Interest on the effect of asset ceiling | 4 | 55 | 6 |
| | ₽20,241 | ₽8,913 | ₽5,318 |

Pension Costs (recognized in "General and Administrative Expenses")

Remeasurement Loss (Gain) (recognized in "Other Comprehensive Income")

| | 2015 | 2014 | 2013 |
|--|-----------|----------------|----------|
| | | (In Thousands) | |
| Remeasurement (gain) loss on defined | | | |
| benefit obligation | (₽15,365) | ₽24,343 | (₽4,455) |
| Remeasurement (gain) loss on plan assets | 5,378 | (50) | (2,439) |
| Remeasurement (gain) loss on changes | | | |
| in the effect of the asset ceiling | 941 | (1,115) | 1,014 |
| | (₽9,046) | ₽23,178 | (₽5,880) |

Pension Asset

| | 2014 |
|---|---------------------|
| | (In Thousands) |
| Fair value of plan assets | ₽75,845 (74,679) |
| Defined benefit obligation Funded status - surplus | 1,166 |
| Effect of asset ceiling | (63) |
| | ₽1,103 |

Pension Liability

| ····· | 2015 | 2014 |
|----------------------------|----------------|-----------------|
| | (In Thousands) | |
| Defined benefit obligation | ₽136,581 | ₽ 70,638 |
| Fair value of plan assets | (122,663) | (51,851) |
| Effect of asset ceiling | (1,572) | - |
| | ₽12,346 | ₽18,787 |

Changes in the present value of the defined benefit obligation are as follows:

| | 2015 | 2014 |
|---|-----------------|----------|
| | (In Thousands) | |
| Balance at beginning of the year | ₽145,317 | ₽62,270 |
| Interest cost | 7,151 | 3,279 |
| Current service cost | 19,566 | 11,114 |
| Benefits paid from plan assets | (21,135) | (3,110) |
| Actuarial loss (gain) due to: | | |
| Experience adjustments | 2,391 | 9,778 |
| Actuarial gain on changes in financial | | |
| assumptions | (18,052) | 14,872 |
| Actuarial gain on changes in demographic | | |
| assumptions | 296 | (307) |
| Acquisition of a subsidiary accounted under | | |
| acquisition method | - | 47,421 |
| Other adjustments | 1,047 | |
| Balance at end of the year | ₽136,581 | ₽145,317 |

Changes in the fair value of plan assets are as follows:

| | 2015 | 2014 |
|--|----------------|-----------|
| | (In Thousands) | |
| Balance at the beginning of the year | ₽127,696 | ₽75,908 |
| Acquisition of a subsidiary accounted under | | |
| acquisition method | - | 34,313 |
| Interest income | 6,480 | 5,535 |
| Contributions | 15,000 | 15,000 |
| | (21,135) | (3,110) |
| Benefits paid | (21,100) | () |
| Return on plan assets (excluding amounts included in net interest) | (5,378) | 50 |
| Balance at end of the year | ₽122,663 | ₽127,696 |
| | | |
| Unfunded status - net | (₽10,774) | (₽17,621) |
| Pension liability | 12,346 | 18,787 |
| | 1,572 | 1,166 |
| Funded status - surplus | (1,572) | (63) |
| Effect of asset ceiling | | ₽1,103 |
| Pension asset | | |

Parent Company Retirement Plan

The principal assumptions used in determining pension benefit obligations for the Parent Company's plan are shown below:

| | 2015 | 2014 |
|-------------------------|-------|--------|
| Discount rates | 6.23% | 5.73% |
| Future salary increases | 9.00% | 10.00% |

The sensitivity analysis below has been determined based on reasonably possible changes of each significant assumption on the defined benefit obligation as at the end of the reporting period, assuming all other assumptions were held constant:

| | 2015 | | 2014 | |
|----------------------|---|----------------|---|----------------|
| | Increase (Decrease) in Basis Points | Amount | Increase (Decrease) in Basis Points | Amount |
| | | (In Thousands) | · · · · · · · · · · · · · · · · · · · | (In Thousands) |
| Discount rate | 100 | (₽1,172) | 100 | (₽1,848) |
| | (100) | 1,290 | (100) | 2,031 |
| Salary increase rate | 100 | 880 | 100 | 1,484 |
| | (100) | (804) | (100) | (1,374) |

As at December 31, 2015, the weighted average duration of the pension liability of Parent Company is 4.5 years.

The major categories of the plan assets of the Parent Company as a percentage of the fair value of total plan assets are as follows:

| | 2015 | 2014 |
|--|------|------|
| Investments in fixed income securities | 48% | 43% |
| Investments in unit investment trust funds | 18% | 33% |
| Investments in mutual funds | 8% | _ |
| Others | 26% | 24% |
| | 100% | 100% |

The Parent Company's retirement fund is in the form of a trust being maintained by a trustee bank.

The carrying value and fair value of the fund amounted to P64.3 million and P75.9 million as at December 31, 2015 and 2014, respectively. The fund's assets are comprised of: (i) cash in bank; and (ii) investment in treasury bonds of government securities, equity securities of private corporations, mutual funds and unit investment trust funds.

The fund has no investments in debt and equity securities of the Parent Company.

Shown below are the maturity analyses of the undiscounted benefit payments:

| Year | Amount |
|-----------|----------------|
| | (In Thousands) |
| 2016 | ₽14.939 |
| 2017 | 16.476 |
| 2018 | 2,549 |
| 2019 | 9,274 |
| 2020 | 14,414 |
| 2021-2025 | 19,962 |

The Parent Company does not expect to contribute to the retirement fund in the next financial year.

The tax exempt status of the plan was approved by the Bureau of Internal Revenue on September 29, 1998.

Pacific Online and Subsidiaries Retirement Plans

The principal assumptions used in determining pension benefit obligations for Pacific Online and its subsidiaries' plans are shown below:

| | | 2015 | |
|-------------------------|----------------|-------|--------|
| | Pacific Online | LCC | TGTI |
| Discount rates | 4.89% | 4,89% | 4.89% |
| Future salary increases | 8.00% | 5.00% | 10.00% |
| | | 2014 | |
| | Pacific Online | LCC | TGTI |
| Discount rates | 4,49% | 4.61% | 5.15% |
| Future salary increases | 8.00% | 5.00% | 10.00% |

The sensitivity analysis below has been determined based on reasonably possible changes of each significant assumption on the defined benefit obligation as at the end of the reporting period, assuming all other assumptions were held constant:

| | 2015 | | |
|---------------------------------------|----------------------------|-----------------------|--|
| | 1 Percent Increase | 1 Percent Decrease | |
| | (In Tho | usands) | |
| Discount rate Salary increase rate | (¥ 8,625) 9,815 | ₽10,853 (8,048) | |
| | 2014 | | |
| | 1 Percent Increase | 1 Percent Decrease | |
| | (In Tho | usands) | |
| Discount rate Salary increase rate | (₽5,545) 6,685 | ₽8,186 (5,008) | |

As at December 31, 2015, the weighted average duration of the pension liability of Pacific Online, LCC and TGTI is 16.1 years to 24.6 years.

| | Expected Benefit Payments | | | | | |
|-----------|---------------------------|-----------|--------|--------|--|--|
| Period | Pacific Online | LCC | TGTI | Total | | |
| | | (In Thous | ands) | | | |
| 2016 | P 698 | ₽2,278 | ₽1,713 | ₽4,689 | | |
| 2017 | - | _ | _ | _ | | |
| 2018 | 1,022 | - | 1,078 | 2,100 | | |
| 2019 | 3,111 | 327 | 2,579 | 6,017 | | |
| 2020 | 6,824 | <u> </u> | 758 | 7,582 | | |
| 2021-2025 | 10,320 | 221 | 322 | 10,863 | | |

Shown below are the maturity analyses of the undiscounted benefit payments:

Pacific Online and LCC expects to contribute P10.0 million to the defined benefit plan in 2016. TGTI on the other hand is still in the process of funding its defined benefit plan.

Assumptions for mortality rates are based on the 2001 CSO Table - Generational (Scale AA, Society of Actuaries). Assumptions for disability rates are based on the Disability Study, Period 2 Benefit 5 (Society of Actuaries).

Pacific Online and LCC have funded, noncontributory defined benefit plans covering substantially all of its regular employees. The defined benefit plan of TGTI is unfunded as at December 31, 2015. Annual cost is determined using the projected unit credit method. The Group's latest actuarial valuation date is December 31, 2015. Valuations are obtained on a periodic basis.

The retirement plans of LCC and TGTI provide a retirement benefit equal to 22.5 days pay for every year of credited service, while the plan of the Pacific Online provides a retirement benefit equal to one-half month salary for every year of credited service.

All of the Plans meet the minimum retirement benefit specified under Republic Act 7641.

Pacific Online and LCC are not required to pre-fund the future defined benefits payable under the retirement plans before they become due. For this reason, the amount and timing of contributions to the retirement fund are at the Companies' discretion. However, in the event a benefit claim arises and the retirement fund is insufficient to pay the claim, the shortfall will then be due and payable from Pacific Online to the retirement fund. TGTI does not have a formal retirement plan, thus benefit claims under the defined benefit plans are paid directly by TGTI when they become due.

The retirement plans of Pacific Online are administered by a trustee bank under the supervision of a Retirement Plan Trustee (Trustee), as appointed by the Companies in the Trust Agreement. The Trustee is responsible for the investment strategy of the retirement plans.

The major categories of the plan assets of Pacific Online as a percentage of the fair value of total plan assets are as follows:

| | 2015 | 2014 |
|--|------|------|
| Investments in fixed income securities | 40% | 26% |
| Investments in unit investment trust funds | 14% | 48% |
| Others | 46% | 26% |
| | 100% | 100% |

All debt instruments and unit investment trust funds have quoted prices in active markets.

The carrying amounts of plan assets approximate the fair values as at December 31, 2015 and 2014.

40. Related Party Transactions

Related parties are enterprises and individuals that has the ability to control directly, or indirectly through one or more intermediaries or are controlled by, or under common control with the Company, including holding companies, and subsidiaries, or exercise significant influence over the other party in making financial and operating decisions. Associates and individuals owning, directly or indirectly, an interest in the voting power of the Company that gives them significant influence over the enterprise, key management personnel, including directors and officers of the Company and close members of the family of these individuals and companies associated with these individuals also constitute related parties.

In the ordinary course of business, the Company has transactions with related parties which consist mainly of extension or availment of noninterest-bearing advances. The outstanding balances at year-end are due and demandable. There have been no guarantees provided or received for any related party receivables or payables. Related party transactions are generally settled in cash.

In considering each possible related entity relationship, attention is directed to the substance of the relationship, and not merely the legal form.

Other Transactions with Associates and Related Companies The Company has the following significant related party transactions with associates and other related parties:

| Related Party | Relationship | Transaction | | Transaction Amounts | Outstanding Balance | Terms | Condition |
|----------------|--------------|---------------------------|---------------------|------------------------|-----------------------------|--|--|
| Kelalou Faity | Induction | | | (In Tho | usands) | | |
| APC | Associate | Advances to associate | 2015 2014 | P1 42 62 | P79,772 3.754,630 | Noninterest-bearing, due and demandable | Unsecured, partially provided amounting to P79,452 in 2015 and 2014 |
| Belle Jai Alai | Associate | Advances to associate | 2015 2014 | - | 29,398 29,398 | Noninterest-bearing, due and demandable | Unsecured, no allowance |
| WDC | Associate | Advances to associate | 2015 2014 | - | 54,334 54,334 | Noninterest-bearing, due and demandable | Unsecured, fully provided in 2015 and 2014 |
| Others | Associate | Advances to associates | 2015 2014 | 2 - | 11,604 11,486 | Noninterest-bearing, due and demandable | Unsecured, partially provided amounting to P11.447 in 2015, fully provided in 2014 |

(Forward)

| Related Party | Relationship | Transaction | | Transaction Amounts | Outstanding Balance | Terms | Condition |
|---------------------------------|---------------------------------|---|-----------------------------|-----------------------------------|--------------------------------------|--|---|
| | | • | | (In Thou | | | |
| Tagaytay Highlands | With common set of directors | Advances to other related parties | 2015 2014 | ₽6 10,687 | P459 12.774 | Noninterest-bearing, due and demandable | Unsecured, no allowance |
| Country Club | With common set of directors | Advances to other related parties | 2015 2014 | 12,206 499 | 1,023 2,871 | Noninterest-bearing, due and demandable | Unsecured, no allowance |
| Others | With common set of directors | Advances to other related parties | 2015 2014 | 39,663 3,191 | 20,214 18,775 | Noninterest-bearing, due and demandable | Unsecured, partially provided amounting to P7,494 in 2015 and 2014 |
| TMGC1 | With common set of directors | Advances from other related parties | 2015 2014 | 19 2,259 | (19) – | Noninterest-bearing. due and demandable | Unsecured |
| Belle Jai-Alai | Associate | Advances from associate | 2015 2014 | - | (60,753) 60,753 | Noninterest-bearing. due and demandable | Unsecured |
| Fagaytay Highlands | With common set of directors | Advances from other related parties | 2015 2014 | 13 | (10,849) (10,849) | Noninterest-bearing, due and demandable | Unsecured |
| Others | Associates | Advances from other related parties | 2015 2014 | 1 ,167 - | (1,167) | Noninterest-bearing, due and demandable | Unsecured |
| BDO | With common stockholders | Cash equivalents | 2015 2014 | 1,219,727 | 100,407 2, 4 29,914 | Interest-bearing | Unsecured, not impaired |
| | | Interest income on cash equivalents (see Notes 9 and 35) | 2015 2014 2013 | 12,101 6.666 10,569 | - | 3.14% to 4.56% 3.14% to 4.56% 3.14% to 4.56% | Unsecured, not impaired |
| | | Interest income on escrow fund (see Notes 35 and 41) | 2013 | 4,112 | - | 0.62%-0.75% | Unsecured, not impaired |
| | | Interest expense on short-term loans, gross of capitalized interest (see Notes 24 and 35) | 2014 2013 | 19,156 40,036 | - | 2,85% to 3.25% 4.25% to 5.12% | Secured |
| | | Trade and other current liabilities | 2014 | 61,523 | (28,025) | Interest-bearing | Secured |
| | | Long-term debt (see Note 25) | 2014 | 535,800 | - | Interest-bearing | Secured |
| | | Interest expense on long-term debt (see Notes 18 and 35) | 2014 2013 | 10,210 25,653 | - | 3.75%-6.58% 3.75%6.58% | Secured |
| SM Land, inc. | With common stockholders | Operating lease (see Note 38) | 2015 2014 2013 | 19,481 10,482 10,535 | 1,919 2,463 3,337 | 5 years, renewable | Not applicable |
| | | Service fee | 2013 | 12,500 | - | l year, renewable | Not applicable |
| SM Arena Complex Corporation | With common stockholders | Sponsorship agreement (see Note 34) | 2015 2014 2013 | 7,044 17,822 20,073 | - | 5 years | Not applicable |
| SMIC | Stockholder | HTM investments | 2014 | 750,600 | - | Interest-bearing, maturing in 7 and 10 years | Not applicable |
| | | Interest income on HTM investments (see Notes 16 and 35) | 2014 2013 | 12,944 38,725 | - | 6.00%-6.94% | Not applicable |
| SM Prime Holdings, Inc. | Management fee | Management and professional fees (see Note 34) | 2015 2014 | 14,765 12,500 | - | l year, renewable | Not applicable |
| Belle shares Holdings, inc. | Stockholders | Receivables | 2014 | 31,891 | - | Interest-free | Unsecured, interest-free |
| Directors and officers | Key management personnel | Receivables (see Note 11) | 2015 2014 | - | 1,138 | interest-free | Unsecured, interest-free, partially provided amounting to P688 |
| | | Short-t er m employee benefits | 2015 2014 2013 | 59,049 61,907 37,221 | | Not applicable | Not applicable |
| | | Post-employment benefits | 2015 2014 2013 | 16,603 5,478 3,964 | - | Not applicable | Not applicable |

The following table provides the summary of outstanding balances and transactions for the years ended December 31, 2015, 2014, and 2013 in relation with the table above for the transactions that have been entered into with related parties:

| | | 2015 | 2014 |
|---|----------------------|------------------|---|
| Cash equivalents | | ₽100,407 | ₽1,219,727 |
| Receivables | | | 1,138 |
| Advances to associates (see Note 15) | | 175,108 | 3,849,848 |
| Advances to other related parties (see Not | e 11) | 21,696 | 34,420 |
| Advances from associates (see Note 24) | | 60,753 | 60,882 |
| Advances from other related parties (see N | lote 24) | 12,035 | 14,385 |
| Operating lease payable | , | 1,919 | 2,463 |
| Assignment of receivables with recourse | | _ | 28,026 |
| al Related Party Transactions | | | |
| | 2015 | 2014 | 2013 |
| Commission income | ₽ _ | ₽89 1 | |
| Interest income on cash equivalents | 12,101 | 6,666 | 10,569 |
| Interest income on escrow fund | _ | - | 4,112 |
| Interest income on HTM investments | | 12,944 | 38,725 |
| Service fee | _ | _ | 12,500 |
| Interest expense on short-term loans | - | 19,156 | 40,036 |
| Interest expense on long-term debt | _ | 10,210 | 25,653 |
| Short-term employee benefits | 61,907 | 61,907 | 37,221 |
| Post-employment benefits | 5,478 | 5,478 | 3,964 |
| 1 2 | | | 242,429 |
| Receivables Purchase Agreement | — | | <i>2</i> , |
| Receivables Purchase Agreement Sponsorship agreement | - 7,044 | 17,822 | 20,073 |
| Receivables Purchase Agreement Sponsorship agreement Management fee | - 7,044 14,765 | 17,822 12,500 | |

Total Related Party Outstanding Balances before any Allowance for Impairment

Allowance provided on advances to associates charged to "Investments in and Advances to Associates" amounted to ₱145.3 million as at December 31, 2015 and 2014 (see Note 15).

Allowance for doubtful accounts of advances to related parties amounted to P7.5 million as at December 31, 2015 and 2014 (see Note 11). Provision for doubtful accounts on advances to related parties amounted to P4.1 million in 2013 (see Note 36).

Transactions with other related parties are as follows:

The Parent Company entered into a renewable one-year service agreement with PLAI in 2014, wherein the Parent Company shall provide PLAI with end to end support with respect to the operation of its casino license from PAGCOR. Service fee charged by the Parent Company amounted to ₱18.0 million and ₱7.5 million in 2015 and 2014, respectively, and was eliminated in the 2015 and 2014 consolidated statements of comprehensive income. The fees are payable within 30 days upon the receipt of billing.

- On May 12, 2012, the Parent Company entered into an operating lease agreement with SM Land, Inc. covering its new office space (see Note 38). The lease term is five years, with option to renew subject to mutually agreed upon terms and conditions. Rent is payable within 30 days upon receipt of the billing.
- The Parent Company entered into a sponsorship agreement with SM Arena Complex Corporation (SMACC) for 5 years commencing on May 21, 2012. The Company is charged for a sponsorship fee of ₱95.0 million payable in 5 equal installments of ₱19.0 million annually. In return, SMACC shall grant the Company marketing and promotional entitlements in the MOA Arena during the sponsorship period. The fees are payable within 30 days upon the receipt of billing.
- The Parent Company entered into a renewable one-year service agreement with PLAI in 2012, wherein PLAI shall provide technical advisory support services relating to the operation, direction, management and supervision of the City of Dreams Manila project. Project management fee charged by PLAI to the Parent Company amounted to ₱20.2 million, ₱7.5 million and ₱8.0 million in 2015, 2014 and 2013, respectively, and was eliminated in the consolidated statement of comprehensive income. The fees are payable within 30 days upon the receipt of billing.
- The Parent Company entered into a renewable one-year service agreement with SM Land, Inc. in 2013, wherein SM Land shall perform specific services relative to the operations and personnel of the Parent Company's land and buildings. Service fee charged by SM Land to the Parent Company amounted to ₱12.5 million recognized under "General and administrative expenses" as part of repairs and maintenance in the 2013 consolidated statement of comprehensive income. The fees are payable within 30 days upon the receipt of billing.
- In 2014, the Parent Company entered into a renewable one-year management and professional service agreement with SM Prime Holdings, Inc. Management and professional fees charged by SM Prime Holdings, Inc. to the Parent Company amounted to ₱14.8 million and ₱12.5 million recognized under "General and administrative expenses" in the 2014 and 2015 consolidated statements of comprehensive income, respectively. The fees are payable within 30 days upon the receipt of billing.

41 Significant Contracts

Investment Commitment with PAGCOR

In October 2012, the Company, together with PLAI (Phil. Parties) and MCE Leisure Philippines and its two other related companies (MCE Parties) have been granted the license to operate an integrated entertainment complex in Aseana Boulevard, Paranaque City which will now be known as "City of Dreams Manila". Under the Provisional License granted to the group, the parties are committed to invest a minimum of US \$1 billion ("Investment Commitment") into the Project. Under the PAGCOR Guidelines, of the US\$1.0 billion, US\$650.0 million shall be invested upon the opening of the casino and the other US\$350.0 million shall be invested within a period of three (3) years from the commencement of the casino operations. The Investment Commitment shall be composed of the value of the land and the development costs of the infrastructures and facilities within the Project. The other salient provisions of the License are: (i) creation of an escrow account where the funds to be used exclusively for the Project are expected to flow through but with a maintaining balance of US\$50.0 million and is separately shown as the "Escrow Fund" account in the 2012 consolidated statement of financial position; (ii) issuance of performance bond of US\$100.0 million to guarantee the completion of the project; and (iii) issuance of surety bond of US\$100.0 million to guarantee the payment to PAGCOR of all fees payable under the License granted by PAGCOR.

As at December 31, 2012, the Escrow Fund was being maintained with a balance of US\$50.3 million. Interest income earned on the Escrow Fund amounted to P4.1 million and P12.1 million in 2013 and 2012, respectively (see Note 3). In May 2013, the Escrow was terminated as MCE Leisure (Philippines) Corporation ("MCE Leisure") deposited its own Escrow Fund to replace that of the Company. Thus, the balance of the Company's Escrow Fund amounted to nil as of December 31, 2013 and 2014.

Cooperation Agreement with MELCO

On October 25, 2012, the Company together with PLAI ("Philippine Parties"), formally entered into a Cooperation Agreement with MELCO, a company listed in the Hong Kong Stock Exchange, which governs their cooperation in the development and operation of the City of Dreams Manila. The Cooperation Agreement places the Company as a co-licensee and the owner of the site's land and buildings, while MELCO will be a co-licensee and operator of all the facilities within the resort complex.

In March 2013, MELCO paid the Company the amount of ₱949.6 million which represents various costs MELCO agreed to absorb as one of the conditions of the Philippine Parties in including the MCE Parties as co-licensees under the Project. This amount was recorded as termination income in the consolidated statement of comprehensive income for the year ended December 31, 2013.

Operating Agreement with MELCO

On March 13, 2013, the Company, together with Belle, entered into an Operating Agreement with MCE Holdings No. 2 (Philippines) Corporation, MCE Holdings (Philippines) Corporation and MELCO. Under the terms of the Operating Agreement, MELCO was appointed as the sole and exclusive operator and manager of the casino development Project.

The Operating Agreement shall be in full force and effect for the period of the PAGCOR License, unless terminated earlier in accordance with the agreements among the parties.

Pursuant to this agreement, PLAI shares from the performance of the casino gaming operations.

Advisory Services by AB Leisure Global, Inc. (ABLGI)

ABLGI agreed to act in an advisory capacity to the Company and Belle subject to certain limitations for a consideration equivalent to percentage of the Company's income from gaming revenue share.

Consultancy fees amounting to P76.0 million and P7.1 million in 2015 and 2014 was presented as part of "Cost of gaming operations" in the 2015 and 2014 consolidated statements of comprehensive income (see Note 31).

Share Swap Agreement

In 1997, PLC together with the Parent Company (then a 32% shareholder) entered into a Swap Agreement with Paxell Limited and Metroplex Berhad (both Malaysian companies, collectively referred to as "Metroplex") whereby PLC issued 3,870,000,000 of its common shares in exchange for 46,381,600 shares of LIR-HK, a Hong Kong-based company, which is a subsidiary of Metroplex.

On August 23, 2001, a Memorandum of Agreement (MOA) was entered into by and among the Parent Company, Sinophil, Metroplex and LIR-HK rescinding the Swap Agreement and cancelling all obligations stated therein and reversing all the transactions as well as returning all the objects thereof in the following manner:

- a. Metroplex shall surrender the certificates of PLC shares held by them in relation to the Swap Agreement. Belle shall then cause the reduction of the capital stock of Sinophil to the extent constituting the PLC shares of stock surrendered by Metroplex and the cancellation and delisting of such shares from the PSE.
- b. PLC shall surrender the LIR-HK shares back to Metroplex.

In view of such definite plan to rescind the Swap Agreement through the MOA or other means, PLC discontinued using the equity method in accounting for its investment in LIR-HK starting from LIR-HK's fiscal year beginning February 1, 1999.

On February 18, 2002, the stockholders approved the cancellation of 3,870,000,000 shares held by Metroplex. However, Metroplex failed to deliver the stock certificates for cancellation covering the 2,000,000,000 shares of their total shareholdings. PLC again presented to its stockholders the reduction of its authorized capital stock to the extent of 1,870,000,000 shares, which were already delivered by Metroplex. On June 3, 2005, the stockholders approved the cancellation and delisting of the 1,870,000,000 shares. On March 28, 2006, the SEC formally approved the Company's application for the capital reduction and cancellation of the 1,870,000,000 PLC shares. The application to delist the said shares was also approved by the PSE.

As a result of the cancellation of the shares, investment in LIR-HK was reduced by $P_{2,807.8}$ million in 2006. The corresponding decrease in capital stock and additional paid-in capital, and share in cumulative translation adjustments of an associate amounted to $P_{1,870.0}$ million, $P_{1,046.9}$ million and $P_{109.1}$ million, respectively.

In 2007, the PLC acquired LIR-HK's loan from Union Bank of the Philippines which was secured by the 1,000,000,000 shares of PLC held by Metroplex for a total consideration of **P**81.6 million. Upon acquisition, an application for capital reduction and cancellation of 1,000,000,000 PLC shares was filed with the SEC after obtaining stockholders' approval.

On June 24, 2008, upon obtaining the approval of the SEC, the 1,000,000,000 PLC shares in the name of Metroplex were cancelled. As a result, investment in LIR-HK was reduced by P1,501.5 million in 2008. The corresponding decrease in capital stock, additional paid-in capital and share in cumulative translation adjustments of an associate amounted to P1,000.0 million, P559.8 million and P58.3 million, respectively. In 2009, PLC applied with the SEC for further decrease of its authorized capital stock for 1,000,000,000 shares. This application was approved on July 9, 2009 by the SEC. However, PLC did not effect such decrease in authorized capital stock as these cannot be surrendered for cancellation.

In 2009, Metroplex filed before the Court of Appeals (CA) to review the Order of the SEC denying their petition to nullify the approval of the reduction of the capital stock of the Parent Company. Petition was elevated to the Supreme Court (SC) after the CA sustained the SEC ruling. As at March 6, 2015, the SC has yet to resolve this petition. The deal was scuttled when the remaining 1,000,000,000 undelivered PLC shares (hereinafter referred to as the "Shares") are being held by another creditor, Evanston Asset Holdings Pte. Ltd ("Evanston"), as collateral for loans obtained by Metroplex. Metroplex was previously negotiating for the release of such pledge to be able to carry out the terms of the MOA. However, during 2012, PLC was informed by Evanston that they had undertaken foreclosure proceedings on the Shares. While Evanston has stated willingness to negotiate with PLC towards the transfer of the Shares, there is no assurance that PLC will be able to acquire the Shares from Evanston. Thus, PLC recognized full impairment loss of P1,559.8 million on its investment in LIR-HK in view of the then uncertainty of implementing the MOA rescinding the Swap Agreement.

Notwithstanding the foregoing, cognizant of the fact that whoever had possession of the Shares would be dispossessed of its property by reason of the approval of the decrease in capital which implies the cancellation of said shares, PLC exerted earnest efforts to have the SEC revoke its approval of the third decrease in capital. However, SEC continued to deny any petition on the following grounds:

- (i) the documents submitted by appellant in support of its application for the decrease of capital stock, were all complete and regular on its face;
- (ii) there was no allegation of fraud, actual or constructive, nor misrepresentation in its application for decrease of authorized capital stock.

On June 30, 2013, PLC filed a Memorandum of Appeal with the SEC to appeal the denial of the petition.

On April 22, 2014, PLC filed with the SEC a Notice of Withdrawal of the Memorandum of Appeal filed on June 20, 2013 and proceeded to effect the cancellation of the shares and compensated the parties who were in possession of the remaining 1,000,000,000 PLC shares.

The investments in LIR-HK of PLC were recorded under "Available-for-sale financial assets" and are fully impaired as at December 31, 2012 in PLC's books. In 2013, the Parent Company started to consolidate PLC after the Parent Company acquired controlling interest in PLC. The acquisition was accounted for using the pooling of interest method and accordingly, the impaired value of the AFS financial asset has started to be carried in the Company's consolidated accounts (see Notes 17 and 21). In 2014, the Company recognized reversal of a provision for impairment of its investment in Legend International Resorts (HK) Limited ("LIR"), net of costs of implementing the MOA rescinding the Swap Agreement and the cancellation of said Shares of P340.7 million, amounting to P1,219.1 million following the cancellation of the 1,000,000,000 Sinophil shares formerly held by Metroplex, thereby fulfilling the agreement entered into by and among Belle, PLC, Metroplex and LIR in rescinding the Swap Agreement, cancelling all obligations and reversing all transactions stated therein (the "Full LIR Unwinding"). The cancellation also resulted in the recognition of P58.3 million recycling of share in cumulative translation adjustments of AFS financial asset in profit or loss (see Note 36).

As a result of the cancellation of the PLC shares, the Company reduced the carrying amount of its non-controlling interest by P257.2 million with a corresponding adjustment to "Other reserves - Transactions with non-controlling interests" amounting to P962.0 million.

Agreements with PCSO

Instant Scratch Tickets. On March 25, 2009, Pacific Online entered into a non-exclusive Memorandum of Agreement (MOA) with PCSO, for a period of seven years, effective December 1, 2009 to undertake the printing, distribution and sale of scratch tickets. The MOA requires a cash bond to be deposited in an interest-bearing bank account designated by PCSO to guarantee the payment of all prizes for each series of tickets distributed, subject to review by PCSO, which was paid in January 2010, for a period of seven years from the date of initial launch of the instant tickets and shall be maintained co-terminus with this MOA. The P20.0 million cash bond is recognized under "Other noncurrent assets" account in the consolidated statements of financial position (see Note 22).

42. Contingencies

In the normal course of business, there are certain tax cases and legal cases related to labor disputes and land ownership issues filed against the Company.

The PLC is a party to a civil case filed by Metroplex before the CA to review the February 26, 2009 Order of the SEC denying the Metroplex petition to nullify the approval of the reduction of the capital stock of the Parent Company (see Note 2). The CA sustained the ruling of the SEC, thus Metroplex filed a petition for review with the SC. As at February 29, 2016, the Supreme Court has yet to resolve this petition.

However, as discussed in Note 41, the cancellation of the Swap Agreement was implemented following the Company's filing to the SEC of a Notice of Withdrawal of the Memorandum of Appeal filed on June 20, 2013.

| | 2015 | 2014 | 2013 |
|---|------------------|----------------------|----------------------|
| | (Ir | n Thousands, Except | EPS) |
| Earnings attributable to Equity holders of the Parent (a) | ₽1,186,460 | ₽2,202,253 | ₽3,639,853 |
| Weighted average number of issued common shares - basic, at beginning of year Number of parent company common shares held by subsidiaries - basic, at beginning | 10,559,383 | 10,559,383 | 10,559,383 |
| of year | (314,416) 389 | (336,490) | (236,502) |
| Issued during the year Treasury shares during the year | (15,673) | | |
| Acquisition of entities holding parent common shares | (22,462) | (35,773) | (69,033) |
| Weighted average number of issued common shares - basic, at end of year (b) | 10,207,221 | 10,187,120 #0.216 | 10,253,848 #0 355 |
| Basic/diluted EPS (a/b) | ₽ 0.116 | F0.210 | 10,555 |

43. Basic/Diluted EPS

There are no common stock equivalents that would have a dilutive effect on the basic EPS.

44. Financial Assets and Financial Liabilities

Financial Risk Management Objectives and Policies

The Company's principal financial assets and financial liabilities are composed of cash and cash equivalents, receivables, investments held for trading, HTM investments, AFS financial assets, trade and other current liabilities, loans payables, long-term debt, nontrade liability, installment payable and obligations under finance lease. The main purpose of these financial assets and financial liabilities is to raise finances for the Company's operations. The Company has various other financial assets and financial liabilities such as receivables, advances to associates and other related parties and trade and other liabilities, which arise directly from its real estate operations.

The main risks arising from the Company's financial assets and financial liabilities are interest rate risk, foreign currency risk, equity price risk, credit risk and liquidity risk. The Company's BOD and management review and agree on the policies for managing each of these risks and these are summarized below.

Interest Rate Risk. Interest rate risk arises from the possibility that changes in interest rates will affect future cash flows or the fair values of financial assets and financial liabilities. The Company's exposure to interest rate risk relates primarily to the Company's long-term debt which are subject to cash flow interest rate risk.

The Company's policy is to manage its interest cost by limiting its borrowings and entering only into borrowings at fixed interest rates.

Foreign Currency Risk. Foreign currency risk is the risk that the fair value or future cash flows of financial asset or financial liability will fluctuate due to changes in foreign exchange rates.

As at December 31, 2015 and 2014, foreign currency-denominated financial asset and financial liability in US dollars, translated into Philippine peso at the closing rate:

| | 2015 | 2014 |
|---|------------------------------|-----------|
| | (In Tho | usands) |
| Cash and cash equivalents Advances to contractors and suppliers* Consultancy and software license fee payable** | \$1,078 15,000 (2,385) | \$295 |
| Foreign currency-denominated financial assets (liabilities) | \$13,693 | (\$740) |

*Presented under "Other current assets" account in the consolidated statements of financial position. **Presented under "Trade and other current liabilities" account in the consolidated statements of financial

position.

In translating the foreign currency-denominated financial liabilities into peso amounts, the exchange rate used was P47.06 to US\$1.0 and P44.72 to US\$1.0, as at December 31, 2015 and 2014, respectively.

It is the Company's policy to ensure that capabilities exist for active but conservative management of its foreign currency risk. The Company seeks to mitigate its transactional currency exposure by maintaining its costs at consistently low levels, regardless of any upward or downward movement in the foreign currency exchange rate. The following table demonstrates the sensitivity to a reasonably possible change in the U.S. dollar exchange rates, with all other variables held constant, of the Company's consolidated income before tax as at December 31, 2015 and 2014. There is no other impact on the Company's equity other than those already affecting the profit or loss in the consolidated statements of comprehensive income.

| | 20 | 015 | 2014 | | |
|------------------------------------|-------------|---------------------|----------------------|--------------|--|
| | Increase | Decrease | Increase | Decrease | |
| | in USS Rate | in US\$ Rate | in US\$ Rate | in US\$ Rate | |
| | (In 1 | Thousands, Except C | Change in US\$ Rate) | | |
| Change in US\$ rate* | 0.64 | (0.64) | 0.30 | (0.30) | |
| Effect on income before income tax | ₽8,818 | (₽8,818) | (₽219) | ₽219 | |

*Average movement of U.S. dollar against Philippine peso for the past five years.

The increase in US\$ rate means stronger US dollar against peso while the decrease in US\$ means stronger peso against the US dollar.

Equity Price Risk. Equity price risk is the risk that the fair value of quoted investments held for trading and AFS financial assets in listed equities decreases as a result of changes in the value of individual stock. The Company's exposure to equity price risk relates primarily to the Company's investments held for trading. The Company monitors the equity investments based on market expectations. Significant movements within the portfolio are managed on an individual basis and all buy and sell decisions are approved by the BOD.

The following table demonstrates the sensitivity to a reasonably possible change in equity price, with all other variables held constant, of the Company's 2015 and 2014 consolidated total comprehensive income before income tax:

| Increase (Decrease) in Equity Price | 2015 | 2014 | | |
|--|-----------------------|---------------------|--|--|
| metase (Deoreuse) in squay and | (In Thousands) | | | |
| Impact in profit or loss 5% (5%) | ₽11,337 (11,337) | ₽13,141 (13,141) | | |
| Impact in other comprehensive income 5% (5%) | ₽101,177 (101,177) | ₽93,987 (93,987) | | |

Credit Risk. Credit risk is the risk that the Company will incur a loss because its customers or counterparties fail to discharge their contractual obligations. It is the Company's policy that all customers who wish to trade on credit terms are subject to credit verification procedures. In addition, receivable balances are monitored on an ongoing basis with the result that the Company's exposure to bad debts is not significant. The Company does not offer credit terms without the specific approval of the management. There is no significant concentration of credit risk.

In the Company's real estate business, title to the property is transferred only upon full payment of the purchase price. There are also provisions in the sales contract which allow forfeiture of installments/deposits made by the customer in favor of the Company and retain ownership of the property. The Company has the right to sell, assign or transfer to third party and any interest under sales contract, including its related receivables from the customers. The Company's primary target customers are high-income individuals and top corporations, in the Philippines and overseas. These measures minimize the credit risk exposure or any margin loss from possible default in the payments of installments.

Trade receivables from sale of real estate units are secured with pre-completed property units. The legal title and ownership of these units will only be transferred to the customers upon full payment of the contract price. Receivables from sale of club shares are secured by the shares held by the Company. For other receivables, since the Company trades only with recognized third parties, there is no requirement for collateral.

With respect to credit risk arising from the financial assets of the Company, which comprise of cash and cash equivalents, receivables, finance lease receivables, advances to associates and other related parties and AFS financial assets, deposits and guarantee, the Company's exposure to credit risk arises from default of the counterparty, with a maximum exposure equal to the carrying value of these financial assets.

| | | | | 2015 | | | |
|------------------------------|-----------------------------|----------------------|------------------|------------------|-----------------|----------|-----------------------|
| | Neither | 1 | ast Due but not | Impaired | | | |
| | Past Due nor Impaired | Less than 30 Days | 31 to 60 Days | 61 to 90 Days | Over 90 Days | Impaired | Total |
| | | | (1 | n Thousands) | | | |
| Cash and cash equivalents* | P3.561.955 | P | ₽ | P - | ₽ | ₽ | P3,561,955 |
| Investments held for trading | 226,747 | _ | - | - | - | - | 226,747 |
| Receivables: Trade | 1,327,533 | 14,275 | 5,178 | 298 | 53,211 | 31,479 | 1,431,974 |
| Related parties | 14,202 | - | - | - | - | 7,494 | 21,696 |
| Others | 184,910 | - | - | - | - | 116,062 | 300,972 17,145,254 |
| Finance lease receivable | 17,145,254 | - | | | _ | 145,273 | 17,143,234 |
| Advances to associates** | 29,836 | - | - | | _ | 140,210 | 2,041,303 |
| AFS financial assets | 2,041,303 | - | - | - | | • | 8,331 |
| Deposits*** | 8,331 | | | Ψ. | | _ | 45,000 |
| Guarantee bonds**** | 45,000 | | | 2000 | ₽53,211 | P300,308 | P24,958,341 |
| | F24,585,071 | ₽14,275 | P 5,178 | F298 | £33,211 | 2000-000 | 1249/00041 |

The table below shows the Company's aging analysis of financial assets.

Presented under "Investments in and advances to associates" account in the consolidated statement of financial position. **Presented under "Other current assets" account in the consolidated statement of financial position. **Presented under "Other noncurrent assets" account in the consolidated statement of financial position.

| | | | | 2014 | | | |
|--|--------------------------------|----------------------|---------------------------|------------------|-----------------|----------------|-----------------------|
| | Neither | | Past Due but not Impaired | | | | |
| | Past Due nor Impaired | Less than 30 Days | 31 to 60 Days | 61 to 90 Days | Over 90 Days | Impaired | Total |
| | | | (I) | n Thousands) | | | |
| Cash and cash equivalents* Investments held for trading | ₽6,319,136 262,815 | P | ₽- - | ₽ | ₽_ | - 4 | ₱6,319,136 262,815 |
| Receivables: Trade | 1,076,173 | 4,739 | 3,807 | 9,202 | 123,713 | 1,794 7,494 | 1,219,428 34,420 |
| Related parties Others | 26,926 230,351 9,589,492 | - | - | - | - | 122,769 | 353,120 9,589,492 |
| Finance lease receivable Advances to associates- net of | 174,849 | - | | - | - | 145,273 | 320,122 1,887,379 |
| subscription payable** AFS financial assets | 1,887,379 8,615 | | - | - | - | - | 8,615 40,000 |
| Deposits*** Guarantee bonds**** | 40,000 P19,615,736 | ₽4,739 | - ₽3,807 | ₽9,202 | ₽123,713 | ₽277,330 | ₽20,034,527 |

"Excessing cash on name. *Presented under "Investments in and advances to associates" account in the consolidated statement of financial position. ***Presented under "Other current assets" account in the consolidated statement of financial position. ***Presented under "Other noncurrent assets" account in the consolidated statement of financial position.

Financial assets are considered past due when collections are not received on due date.

Past due accounts which pertain to trade receivables from sale of real estate units and club shares are recoverable since the legal title and ownership of the real estate units and club shares will only be transferred to the customers upon full payment of the contract price.

The table below shows the credit quality of the Company's financial assets that are neither past due nor impaired based on historical experience with the corresponding third parties.

| | | 2015 | 5 | |
|------------------------------|-------------|-----------|---------|-------------|
| | | Medium | | ····· |
| | High Grade | Grade | Unrated | Totai |
| | | (In Thou: | sands) | |
| Cash and cash equivalents* | ₽3,561,955 | ₽ | ₽_ | ₽3,561,955 |
| Investments held for trading | 226,747 | | _ | 226,747 |
| Receivables: | | | | , |
| Trade | 1,259,948 | 66,460 | 1,125 | 1,327,533 |
| Related parties | 14,202 | | _ | 14,202 |
| Others | 184,910 | _ | - | 184,910 |
| Finance lease receivable | 17,145,254 | - | - | 17,145,254 |
| Advances to associates** | 29,836 | _ | - | 29,836 |
| AFS financial assets | 2,035,354 | - | 5,949 | 2,041,303 |
| Deposits*** | | 8,331 | _ | 8,331 |
| Guarantee bonds**** | 45,000 | _ | - | 45,000 |
| | ₽24,503,206 | ₽74,791 | ₽7,074 | ₽24,585,071 |

*Excluding cash on hand.

**Presented under "Investments in and advances to associates" account in the consolidated statement of financial position.

***Presented under "Other current assets" account in the consolidated statement of financial position.

****Presented under "Other noncurrent assets" account in the consolidated statement of financial position.

| | | 2014 | Ļ | | | | |
|------------------------------|----------------|-----------------|----------|-------------|--|--|--|
| | High Grade | Medium Grade | Unrated | Total | | | |
| <u> </u> | (In Thousands) | | | | | | |
| Cash and cash equivalents* | ₽6,319,136 | ₽ | ₽_ | ₽6,319,136 | | | |
| Investments held for trading | 262,815 | | - | 262,815 | | | |
| Receivables: | | | | | | | |
| Trade | 958,083 | 18,699 | 99,391 | 1,076,173 | | | |
| Related parties | 26,926 | | - | 26,926 | | | |
| Others | 230,351 | - | - | 230,351 | | | |
| Finance lease receivable | 9,589,492 | - | _ | 9,589,492 | | | |
| Advances to associates - net | | | | | | | |
| of subscription payable** | 174,849 | - | - | 174,849 | | | |
| AFS financial assets | 1,879,730 | _ | 7,649 | 1,887,379 | | | |
| Deposits*** | | 8,615 | _ | 8,615 | | | |
| Guarantee bonds**** | 40,000 | , | _ | 40,000 | | | |
| Guarance conds | ₽19,481,382 | ₽27,314 | ₽107,040 | ₽19,615,736 | | | |

*Excluding cash on hand.

**Presented under "Investments in and advances to associates" account in the consolidated statement of financial position.

***Presented under "Other current assets" account in the consolidated statement of financial position.

****Presented under "Other noncurrent assets" account in the consolidated statement of financial position.

High grade financial assets pertain to receivables from clients or customers who have no history of delayed payment while medium grade includes receivables from clients or customers who have history of delayed payment but is currently updated.

Cash in banks, cash equivalents and short-term investments are deposited with the top ten banks in the Philippines; hence, considered high grade.

Unquoted AFS financial assets are unrated while quoted HTM investments and AFS financial assets are assessed as high grade based on financial status of the counterparty and its current stock price performance in the market.

Liquidity Risk. Liquidity risk is the risk that the Company will encounter difficulty in meeting obligations associated with financial liabilities that are settled by delivering cash or another financial asset. The Company seeks to manage its liquidity profile to be able to finance its capital expenditures and service its maturing debts. The Company's objective is to maintain a balance between continuity of funding and flexibility through valuation of projected and actual cash flow information. The Company considers obtaining borrowings as the need arises.

The following table summarizes the maturity profile of the Company's financial assets and financial liabilities as at December 31, 2015 and 2014 based on contractual undiscounted cash flows. The table also analyzes the maturity profile of the Company's financial assets in order to provide a complete view of the Company's contractual commitments and liquidity.

| | | | | 2015 | | |
|---|--------------------|------------------|-----------------------|------------|-------------|--------------------|
| | On Demand | < 6 Months | 6 Months to 1 Year | 13 Years | > 3 Years | Total |
| | | | (In The | usands) | | |
| Financial Assets | | | _ | - | n | D3 5/1 055 |
| Cash and cash equivalents | ₽ 3,561,955 | 2 - | ₽- | ₽- | ₽ | ₽3,561,955 |
| Investments held for trading | 226,747 | - | - | | - | 226,747 |
| Receivables | 1,296,263 | 149,147 | 149,147 | 317,871 | 9,641 | 1, 922,06 9 |
| Finance lease receivable**** | | 756,147 | 747,326 | 3,422,705 | 42,031,885 | 46,958,063 |
| Advances to associates* | 129,181 | _ | - | _ | - | 129,181 |
| AFS financial assets | 2,041,303 | _ | - | - | - | 2,041,303 |
| | 8,331 | - | | - | - | 8,331 |
| Deposits** | 45,000 | _ | _ | - | - | 45,000 |
| Guarantee bonds*** | ₽7,308,780 | ₽ 905,294 | ₽896,473 | ₽3,740,576 | ₽42,041,526 | ₽54,892,649 |
| Financial Liabilities | | 201 250 | ₽1,031,875 | ₽ | ₽_ | ₽1,053,125 |
| Loans payable **** | ₽ | ₽21,250 | 21,708 | 45,303 | _ | 2,332,649 |
| Trade and other current liabilities**** | 2,265,638 | - | , | 2,282,963 | 2,922,726 | 5,850,121 |
| Long-term debt**** | - | 372,906 | 271,526 | | 13,861,466 | 15,452,589 |
| Nontrade liability**** | - | 242,967 | 239,838 | 1,108,318 | 10,001,400 | 173 |
| Installment payable**** | 173 | - | | | 68,499 | 118,55 |
| Obligations under finance lease**** | | 12,514 | 12,514 | 25,028 | | |
| | ₽2,265,811 | ₽649,63 7 | ₽1,577,461 | ₽3,461,612 | ₽16,852,691 | P24,807,212 |

*Presented under "Investments in and advances to associates" account in the consolidated statement of financial position.

**Presented under "Other current assets" account in the consolidated statement of financial position.

***Presented under "Other noncurrent assets" account in the consolidated statement of financial position.

***Including future interest payments.

*****Excluding customers' deposits, statutory payables and other liabilities to the government

| | | | <u></u> | | | | | | |
|---|------------------------------|--------------------|-----------------------|----------------------|----------------------|-------------------------|--|--|--|
| <u> </u> | On Demand | < 6 Months | 6 Months to 1 Year | 1-3 Years | > 3 Years | Total | | | |
| | (In Thousands) | | | | | | | | |
| Financial Assets Cash and cash equivalents | ₽6,319,136 | ₽ | ₽ | ₽- | ₽- | ₽6,319,136 262,815 | | | |
| Investments held for trading Receivables Finance lease receivable**** | 262,815 891,725 - | 129,717 375,266 | 129,717 399,265 | 254,908 3,678,149 | 41,434 30,499.484 | 1,447,501 34,952,164 | | | |
| Advances to associates - net of subscription payable* | 174,849 | - | _ | - | | 174,849 1,887,379 | | | |
| AFS financial assets Deposits** | 1,887,379 8,615 40,000 | | - | | | 8,615 40,000 | | | |
| Guarantee bonds*** | P9,584,519 | ₽504,983 | ₽528,982 | ₽3,933,057 | ₽30,540,918 | P45,092,459 | | | |

| | | | | 2014 | | |
|--|--------------------|------------|-----------------------|------------|-------------|-------------|
| • • • • • • • • • • • • • • • • • • • | On Demand | < 6 Months | 6 Months to 1 Year | 1-3 Years | > 3 Years | Total |
| | | | (In Th | ousands) | | |
| Financial Liabilities | | | | | | |
| Loans payable*** | P | ₽2,966,760 | P | ₽ | ₽- | ₽2,966,760 |
| Trade and other current liabilities***** | 2,812,822 | · _ | - | 49,143 | - | 2,861,965 |
| Long-term debt**** | - | 54,159 | 174,769 | 631,406 | 1.283.422 | 2,143,756 |
| Nontrade liability**** | - | 141,855 | 149,919 | 1,362,802 | 12,295,179 | 13,949,755 |
| Installment payable**** | 792 | 50 | 87 | 198 | | 1.127 |
| Obligations under finance lease**** | 4,089 | 4,089 | 8,178 | 24,534 | 51,960 | 92,850 |
| Assignment of receivables with | | | | | | , |
| recourse | | 28,026 | - | | | 28,026 |
| | P 2,817,703 | ₽3,194,939 | P332,953 | P2,068,083 | P13,630,561 | P22,044,239 |

*Presented under "Investments in and advances to associates" account in the consolidated statement of financial position.

Presented under "Other current assets" account in the consolidated statement of financial position. *Presented under "Other noncurrent assets" account in the consolidated statement of financial position.

****Including future interest payments.

*****Excluding customers' deposits, statutory payables and other liabilities to the government.

The Company expects to settle its maturing obligations on long-term debt from its gaming revenues from casino operations, rental income on land and casino building (see Note 38) and expected profits from real estate development operations.

Capital Management

The primary objective of the Company's capital management is to safeguard its ability to continue as a going concern, so that it can continue to provide returns for shareholders and benefits for other stakeholders and to maintain an optimal capital structure to reduce the cost of capital.

The Company manages its capital structure and makes adjustments to it, in light of changes in economic conditions. To maintain or adjust the capital structure, the Company may adjust the dividend payment to shareholders, return capital to shareholders or issue new shares. There were no changes made in the objectives, policies or processes in 2015 and 2014.

The Company considers the following as its capital:

| | 2015 | 2014 |
|---|---------------------------------------|--------------------------|
| | (In | Thousands) |
| Common stock Additional paid-in capital Treasury shares | ₽10,561,000 5,503,731 (134,442) | ₽10,559,383 5,503,731 |
| Equity share in cost of Parent Company shares held by associates | (2,501) | (2,501) |
| Cost of Parent Company preferred and common shares held by subsidiaries Retained earnings | (1,749,628) 4,903,882 | (1,604,824) 6,530,078 |
| | ₽19,082,042 | ₽20,985,867 |

Fair Value of Financial Assets and Financial Liabilities

Set out below is a comparison by category and by class of carrying values and fair values of all the Company's financial assets and financial liabilities:

| | | | 2015 | | |
|---|-----------------------------------|--------------------------------------|---|--|--|
| | Carrying Value | Fair Value | Quoted (Unadjusted) Prices in Active Markets (Level 1) (In Thousands) | Significant Observable Inputs (Level 2) | Significant Unobservable Inputs (Level 3) |
| | | | 1 | | |
| Assets | | | | | |
| Assets measured at fair value: | | D00/ 5/5 | 3336 7 47 | в | ₽ |
| Investments held for trading | ₽226,74 7 | ₽226,74 7 | ₽226,74 7 | ₽ | # |
| AFS financial assets (quoted) | 2,035,354 | 2,035,354 | 2,035,354 | - | |
| Assets for which fair value is disclosed: | | | | | |
| Loans and receivables: | | | | | |
| Receivables - | | | | | |
| Trade | 663,522 | 749,441 | - | 749,441 | - |
| Finance lease receivable | 17,145,254 | 19,795,765 | - | - | 19,795,765 |
| Liabilities | | | | | |
| Liabilities for which fair value is disclosed: | | | | | |
| Nontrade liability | 5,295,058 | 6,986,299 | - | | 6,986,299 |
| Long-term debt | 4,984,375 | 4,262,493 | - | 4,262,493 | - |
| Installment payable | 173 118,555 | 173 118,555 | - | 173 118,555 | - |
| Obligations under finance lease | , | | 2014 | | |
| | | | Quoted | | |
| | | | (Unadjusted) | Significant | Significant |
| | | | Prices in | Observable | Unobservable |
| | Carrying | | Active Markets | Inputs | Inputs |
| | Value | Fair Value | (Level 1) | (Level 2) | (Level 3) |
| | Value | | (In Thousands) | | |
| Assets | | | | | |
| Assets measured at fair value: | | | box0.015 | ₽- | ₽_ |
| Investments held for trading | ₽262,815 | ₽262,815 | ₽262,815 | F- | - |
| AFS financial assets (quoted) | 1_879,730 | 1,879,730 | 1,879,730 | | |
| | 1.072,120 | | | | |
| Assets for which fair value is disclosed: | 1.072,700 | | | | |
| Assets for which fair value is disclosed: Loans and receivables: | 120/24/20 | | | | |
| | | | | 600 405 | _ |
| Loans and receivables: Receivables - Trade | 625,164 | 689,485 | | 689,485 | - |
| Loans and receivables: Receivables - Trade | | 6 89,485 14,183,939 | _ | 689,485 _ | t 4,183.93 9 |
| Loans and receivables: Receivables - Trade Finance lease receivable | 625,164 | | | 689,485 _ | ۔ الالم 183,939 ال |
| Loans and receivables: Receivables - Trade Finance lease receivable Lia bilities | 625,164 | 14,183,939 | | 689,485 – | . , |
| Loans and receivables: Receivables - Trade Finance lease receivable Liabilities Liabilities for which fair value is disclosed: | 625,164 9,589,492 4,241,256 | 14,183,939 6,753,055 | | - | 4,183,939 6,753.055 |
| Loans and receivables: Receivables - Trade Finance lease receivable Liabilities Liabilities for which fair value is disclosed: Nontrade liability | 625,164 9,589,492 | 14,183,939 6,753,055 1,408,364 | | 1,408,364 | |
| Loans and receivables: Receivables - Trade Finance lease receivable Liabilities Liabilities for which fair value is disclosed: | 625,164 9,589,492 4,241,256 | 14,183,939 6,753,055 | - - | - | . , |

The Company has no financial liabilities measured at fair value as at December 31, 2015 and 2014. There were no transfers between fair value measurements in 2015 and 2014.

The following methods and assumptions are used to estimate the fair value of each class of financial assets and financial liabilities:

Cash and Cash Equivalents, Short-term Investments, Advances to Associates, Receivables, Loans Payable and Trade and Other Current Liabilities. The carrying values of these financial assets approximate their fair values due to the relatively short-term maturities of these financial assets and financial liabilities.

Trade Receivables. The fair value of trade receivables from real estate sales, except for receivables assigned with recourse, is determined by discounting the estimated cash flows using prevailing interest rates as at reporting dates. The discount rates used ranged from 1.0% to 5.9% in 2015 and 2014.

The carrying amount of other trade receivables approximates their fair values due to their short-term nature.

Finance Lease Receivables. The fair value of finance lease receivable is determined by discounting the estimated cash flows using prevailing discount rates in 2015 and 2014.

Investments Held for Trading and AFS Financial Assets. The fair values of investments held for trading and AFS financial assets in quoted equity shares are based on quoted prices in the PSE or those shares whose prices are readily available from brokers or other regulatory agency as at reporting date. There are no quoted market prices for the unlisted shares and there are no other reliable sources of their fair values, therefore, these are carried at cost, net of any impairment loss.

Nontrade Liability. The fair value of nontrade liability is determined by discounting estimated cash flows using prevailing discount rates in 2015 and 2014.

Long-term Debt. The fair value long-term loans payable is determined by discounting the obligations' expected future cash flows using the discount rate of 5.3% to 6.3% and 5.3% to 5.7% in 2015 and 2014, respectively.

Installment Payable and Obligations under Finance Lease. The fair value of installment payable and obligations under finance lease approximate their carrying amount since the Company does not anticipate that the effect of discounting using prevailing market is significant.

45. Supplemental Disclosure of Cash Flow Information and Others

The significant noncash transactions entered into by the Company in 2014 are as follows:

| | Amount |
|--|---------------------------|
| | (In Thousands) |
| Acquisition on controlling interest - reduction in investment account | (P 2,464,016) |
| Cancellation of the share swap agreement between PLC and LIR | 1,219,133 |

The Company has reclassified finance lease receivable and certain receivables aggregating to P1,413.5 million from noncurrent to current assets as well as certain other assets from current to noncurrent assets amounting to P403.7 million as at December 31, 2013 to properly reflect the classification of the assets. The reclassifications did not affect the total assets.



GyGlo Dones in sing in Ten 802 201 (201 Pin') Yapino 0000 1975: Algon Live Fox 602 (1975) Deceniser M. 2016, Valid Uni December & 2016 1226 Vaxet Child By tomic Statemark Statemark (Broup A Philophies November 9, 2016 100 al ben10, 2016, valid unit November 9, 2016

INDEPENDENT AUDITORS' REPORT **ON SUPPLEMENTARY SCHEDULES**

The Stockholders and the Board of Directors Belle Corporation 5th Floor. Tower A Two E-Com Center, Palm Coast Avenue Mall of Asia Complex, CBP-IA, Pasay City

We have audited, in accordance with Philippine Standards on Auditing, the consolidated financial statements of Belle Corporation and Subsidiaries as at December 31, 2015 and 2014 and for each of the three years in the period ended December 31, 2015, included in this Form 17-A, and have issued our report thereon dated February 29, 2016. Our audits were made for the purpose of forming an opinion on the basic financial statements taken as a whole. The schedules listed in the Index to the Consolidated Financial Statements and Supplementary Schedules are the responsibility of the Company's management. These schedules are presented for purposes of complying with Securities Regulation Code Rule 68. As Amended (2011), and are not part of the basic financial statements. These schedules have been subjected to the auditing procedures applied in the audit of the basic financial statements and, in our opinion, fairly state, in all material respects, the information required to be set forth therein in relation to the basic financial statements taken as a whole.

SYCIP GORRES VELAYO & CO.

Ramon Le Sligon

Ramon D. Dizon Partner CPA Certificate No. 46047 SEC Accreditation No. 0077-AR-3 (Group A). February 21, 2013, valid until April 30, 2016 Tax Identification No. 102-085-577 BIR Accreditation No. 08-001998-17-2015. February 27, 2015, valid until February 26, 2018 PTR No. 5321631, January 4, 2016, Makati City

February 29, 2016

Belle Corporation and Subsidiaries Index to the Consolidated Financial Statements and Supplementary Schedules Form 17-A, Item 7 As at December 31, 2015

Supplementary Schedules

A. Financial Assets

B. Amounts of receivables from Directors, Officers, Employees and Principal Stockholders (other than related parties)

- C. Amounts of Receivables from Related Parties which are Eliminated during the Consolidation of Financial Statements
- D. Intangible Assets Other Assets
- E. Long-term Debt
- F. Indebtedness to Related Parties
- G. Guarantees of Securities of Other Issuers
- H. Capital Stock
- I. Reconciliation of Retained Earnings Available for Dividend Declaration
- J. Key Financial Ratios

Belle Corporation and Subsidiaries Schedule A - Financial Assets As at December 31, 2015

(Amounts in Thousands)

| | Name of Issuing Entity and Association of each use | Amount shown in the Balance Sheet | Income received and |
|-------------------------------------|---|-----------------------------------|---------------------------------------|
| Loans and Receivables | | | accrued |
| Cash and cash equivalents | N/A | | |
| rade receivables | N/A | 3,570,065 | 5,151 |
| lelated parties | N/A | 1,400,495 | 55,359 |
| ccrued interest | N/A | 14,202 | 00,009 |
| dvances to third parties and others | N/A | 5,151 | |
| dvances to associates | N/A | 179,759 | |
| eposit and guarantee bonds | N/A | 29,836 | |
| inance Lease Receivable | MCE Leisure | 53,331 | |
| | | 17,145,254 | |
| | | 22,398,093 | 60,510 |
| FS Financial Assets | | | · · · · · · · · · · · · · · · · · · · |
| quity Investments | SM Prime Holdings | | |
| auity Investments | SM Investments Corporation | 2,007,530 | |
| auity Investments | Tagaytay Highlands International Golf Clu | 27,811 | |
| puity Investments | The Country Club at Tagaytay Highlands | 2,590 | |
| juity Investments | Costa Del Hamilo | 1,620 | |
| uity investments | PLDT | 757 | |
| uity Investments | Others | 13 982 | |
| | | 2,041,303 | |
| | | 2,041,303 | |
| vestments Held for Trading | | | |
| uity Investments | APC Group, Inc. | 26,501 | |
| uity Investments | DFNN, Inc. | 26,426 | |
| uity investments | Leisure & Resorts World Corporation | 105,364 | |
| uity investments | Vantage Equities, Inc. | 68,296 | |
| uity Investments | PLDT | 160 | |
| | | 226,747 | - |
| | | | |
| tal Financial Assets | | 24,666,143 | 60,510 |

As at December 31, 2015 (Amounts in Thousands)

| | | | | 400 | 202 | - |
|----------------|-------|-------|--|---|--|--|
| | | • | 450 | 450 | 000 | |
| - 10 | 507 | | . 1 | 513 | | |
| | r | ı | ı | , , | | |
| | I | • | • | 1 | | |
| | (516) | (645) | I | (1,161) | | |
| | 818 | - | 1 | 819 | | |
| 5 | 205 | 645 | 450 | 1,305 | | |
| al stockholder | | | | | | |
| | | 5 5 | 5 - <th>5 -<th>$\begin{array}{cccccccccccccccccccccccccccccccccccc$</th><th>$\begin{array}{cccccccccccccccccccccccccccccccccccc$</th></th> | 5 - <th>$\begin{array}{cccccccccccccccccccccccccccccccccccc$</th> <th>$\begin{array}{cccccccccccccccccccccccccccccccccccc$</th> | $\begin{array}{cccccccccccccccccccccccccccccccccccc$ | $\begin{array}{cccccccccccccccccccccccccccccccccccc$ |

| | Sch | B Bedule C. | elle Corp Amounts As at <i>(Am</i> | Belle Corporation and Subsidi Schedule C. Amounts of Receivables from As at December 31, 2015 (Amounts in Thousands) | Belle Corporation and Subsidiaries Amounts of Receivables from Related Parties As at December 31, 2015 (Amounts in Thousands) | ed Parties | | | |
|---|-------------------------------|---------------------|---|---|--|------------|-----------|------------------------------------|------|
| Name of Subsidiary | Batance at January 1, 2015 | Additions Collected | Amounts Collected | Amounts Amounts Provided with Collected Allowance | Reclassification Current | Cullen | Noteument | Balance at December 31, 2015 | |
| Belle Bay Plaza Corporation Belle Grande Resource Holdings | 2,148,658 | , | 524,092 | (524,092) | ŗ | ı | 1,624,566 | 1,624,566 | 1,62 |
| Inc. | 22,258 | 57,495 | | , | ı | 79,753 | · | 79,753 | 7 |
| Fleinium Leisure Corporation | 4,997 | 123 | ì | ŗ | | 5,120 | 3 | 5,120 | |
| Barallax Basarinan Inch | 98,733 | 1 | 21,988 | | ŧ | 76,745 | ı | 76,745 | 7 |
| Parallax Hesources, Inc. | | 27,243 | 1 | | Ţ | 27,243 | I | 27,243 | N |
| | 2,274,646 | 84,861 | 546,080 | (524,092) | - | 188,861 | 1,624,566 | 1,813,427 | 1,81 |

| | φ | elle Corporat Schedule D. As at Dec (Amount | Belle Corporation and Subsidiaries Schedule D. Intangible Assets As at December 31, 2015 (Amounts in Thousands) | aries ts | | |
|--|----------------------|--|--|------------------------------|--|----------------|
| | Beginning Balance | Additions at Cost | Charged to cost and expenses | Charged to other Accounts | rged to other Other Changes and Accounts Additions Ei | Ending Balance |
| License - Casino | 5,249,552 | | (279,211) | | · | 4,970,341 |
| Goodwill - Acquisition of Subsidiaries | 1,828,578 | Ţ | I | | | 1,828,578 |
| | 7,078,130 | r | (279,211) | | t | 6,798,919 |

| Jar | 3 annual installments and the remaining amount on due date | 250,000 | Php250,000 | 5.75% | 1,500,000 | Php1,500,000 | , | 5µb- | 1,500,000 | Php1,500,000 | 1,500,000 | Php1,500,000 | EWB Php1.58 |
|----------------|--|----------------------|--|-------------------------|-----------------------|---|--|---------------------------------------|---|------------------------------|-----------|----------------------|---|
| Novem Decei | 20 quarterly installments | 80,129 | Php80,129 | 6.25% | 1,000,000 | Php1,000,000 | | Php- | 1,000,000 | Php1,000,000 | 1,000.000 | Php1,000,000 | UCPB Php1B |
| - | 3 annual installments and the remaining amount on due date | 100,000 | Php100,000 | 1,400,000 5.51% - 5.71% | 1,400,000 | Php1,400,000 | 100,000 | Php100,000 | 1,500,000 | Php1,500,000 | 1,500,000 | Php1,500,000 | RCBC Php1.58 |
| AL | 20 quarterly installments | 65,625 | Php65,625 | 5.25% | 721,875 | Php721,875 | 262,500 | Php262,500 | 984,375 | Php984,375 | 1,000,000 | Php1,000,000 | Term Loans: Maybank Php18 |
| E | Periode Payments | (Approx In Phile) | (in one in the second s | |) T T T T | (In Original Currency) | (in Php) | (In Original Currency) | () () () () () () () () () () () () () (| (In Original Curnency) | 3 | | Tate of Issue and Type of Obligation |
| | Amount and Number of Periodic Payments | Number of P | Amount and | Interest Rate | ofLong | Non Cutrent Pertion Term Debt | | Current Portion of Long Term Debt | iber 31, 2015 | Batance at December 31, 2015 | arized by | Amount Authorized by | |
| | | | | | | Belle Corporation and Subsidiaries Schedule E. Long Term Debt As at December 31, 2015 (Amounts in Thousands) | lle Corporation and Subsidian Schedule E. Long Term Debt As at December 31, 2015 (Amounts in Thousands) | Belle Corp Schedu As at (Amc | | | | | |
| | | | | | | | | | | | | | |

| | Schedule F. Indebtedness to Related Parties As at December 31, 2015 |
|----------------------------------|--|
| Mamo of Related B Parties Jam | alance at any 1, 2018 Additions Amounts Paids Current Net current December 31, 2015 |
| | NOT APPLICABLE |

| As at December 31, 201 (Amounts in Thousands) | | |
|--|---|------------------------|
| Name of leauing Entity of Securities Guaranteed by the Company for which this statement is filed Guaranteed Guaranteed Guaranteed Guaranteed Guaranteed Guaranteed | Amount Owned by Person for which the Statement is Filed | Nature of Guarantee |

.

| Bette Corporation and Subsidiaries H. Capital Stock As at December 31, 2015 | The of terue Number of Shares Number of Shares | 14,020,000,000,000 10,518,853,857 3,113,559,744 192,805,146 7,212, 29,80% 1,83% | 8,000,000,000,000 | | Number of States Number of States Number of States 0.000000 14,000,000,000 10,516,853,857 6,000,000,000 10,516,853,857 | <u>ب</u> | 3 2 3 | | Number of Shares hait by Differens that by Electron Caticoars 192, so5, 146 | Othere 7,212,488,967 68.57% |
|---|---|--|-------------------|--|--|----------|-------|--|--|--|
|---|---|--|-------------------|--|--|----------|-------|--|--|--|

Belle Corporation Reconciliation of Retained Earnings Available for Dividend Declaration As at December 31, 2015 (Amounts in Thousands)

| Unappropriated Retained Earnings as at December 31, 2014 | | 6 378 A73 |
|--|-------------|-----------------------|
| Net income based on the face of 2015 audited financial statements, as reported | | 2 666 570 |
| Less: Non actual/unrealized income net of tax | | |
| Finance lease receivable adjustments: | | |
| Interest income on finance lease receivable | (1 017 354) | |
| Actual cash receipts on finance lease | 1 140 300 | |
| Depreciation of investment property under finance lease | | 1 965 2001 |
| Deferred tax on finance lease adjustments | | (582,602,1 276,500 |
| Reversal of provision for probable losses | ο ų | 0/0/000 /504 055/ |
| Unrealized foreign exchange gain on short-term investments | | (000,420) |
| Add: Non-actual losses | | (44,400) |
| Provision for probable losses | | |
| Deferred tax on provision for probable losses | - | 23,800 |
| Nontrade liability adjustments: | | (1,140) |
| Accretion of nontrade tiability | 661 201 | |
| Payments of nontrade liability | | 100 010 |
| Deferred tax on nontrade liability | | 213,085 (82.140) |
| | (1.15 | (1.199.855) |
| | | Innetant |
| Net income actually earned during the period, as adjusted | 1,46 | 1,466,717 |
| | | |
| Dividend dectarations during the year | (2.90 | (2.902.474) |
| | | |

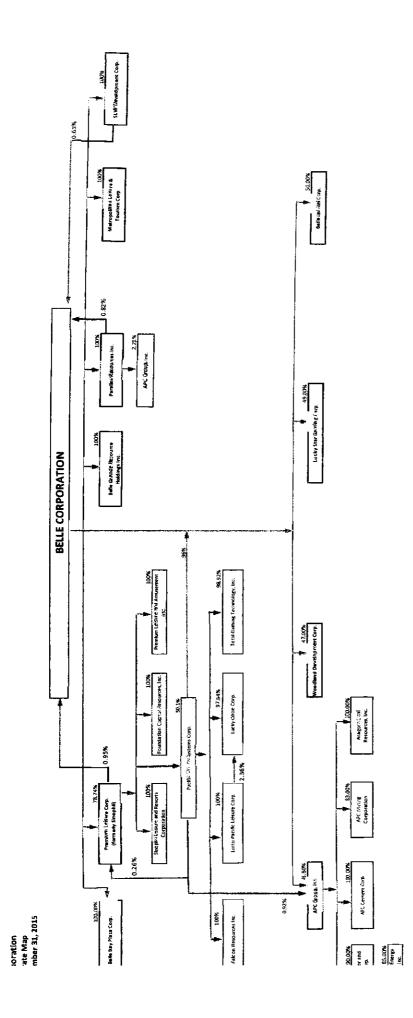
(134,442) 4,808,269

Unappropriated retained earnings as adjusted to available for dividend declaration, at end of year

Treasury shares acquired during the year

(2,902,479)

| | | 2015 | |
|---------------------------|--|------------------|----------------|
| set-to-equity Ratio | Total assets over stockholders equity | 1 68 - 1 001 | 2014 |
| rent or Liquidity Ratio | Current assets over current liabilities | 1 88 1 00 | 001:101 |
| ot-to-equity Ratio | Interest-bearing debt over stockholders equity | 0.9.1.00 | 001 288.1 |
| t debt-to-equity Ratio | Interest-bearing debt less cash and cash equivalents and HTM investments | 0101.010 | 0.1:/1.0 |
| | over stockholders equity | 2011 | (00.1 : (aU.U) |
| srest Rate Coverage Ratio | Earnings Before Interest and Taxes over interest expense | 9 80 · 1 00 | 10 60 1 1 00 |
| turn on Assets | Net income over average total assets during the period | 2 10/0 | 13.00 . 1.00 |
| turn on Equity | Net income over average equity during the period | 01-1 /0 F 30/ | / . U% |
| | | 0.0.0 | 10.7% |



BELLE CORPORATION AND SUBSIDIARIES SCHEDULE OF ALL THE EFFECTIVE STANDARDS AND INTERPRETATIONS DECEMBER 31, 2015

| Statements | x for the Preparation and Presentation of Financial Framework Phase A: Objectives and qualitative cs | J | | |
|---------------------|--|----------|---|----------|
| PFRSs Prac | ctice Statement Management Commentary | | | |
| Philippine I | Financial Reporting Standards | | | |
| PFRS 1 (Revised) | First-time Adoption of Philippine Financial Reporting Standards | | | <i></i> |
| | Amendments to PFRS 1 and PAS 27: Cost of an Investment in a Subsidiary, Jointly Controlled Entity or Associate | | | J |
| | Amendments to PFRS 1: Additional Exemptions for First-time Adopters | <u> </u> | | 1 |
| | Amendment to PFRS 1: Limited Exemption from Comparative PFRS 7 Disclosures for First-time Adopters | | | J |
| | Amendments to PFRS 1: Severe Hyperinflation and Removal of Fixed Date for First-time Adopters | | | 1 |
| | Amendments to PFRS 1: Government Loans | | | 1 |
| | Amendments to PFRS 1: Borrowing Costs | | | 1 |
| | Amendment to PFRS 1: Meaning of Effective PFRSs | | | 5 |
| PFRS 2 | Share-based Payment | | | v |
| | Amendments to PFRS 2: Vesting Conditions and Cancellations | | | J |
| | Amendments to PFRS 2: Group Cash-settled Share- based Payment Transactions | | | √ |
| | Amendment to PFRS 2: Definition of Vesting Condition | | | <i>J</i> |
| PFRS 3 (Revised) | Business Combinations | J | | |
| | Amendment to PFRS 3: Accounting for Contingent Consideration in a Business Combination | v | | |
| | Amendment to PFRS 3: Scope Exceptions for Joint Arrangements | | - | J |
| PFRS 4 | Insurance Contracts | | | <i>J</i> |
| | Amendments to PAS 39 and PFRS 4: Financial Guarantee Contracts | | | ✓ |

| laria anti-a | Constant and opposed second and and a second s | (there) | | Not. Appellant |
|--------------|--|-------------------|---------------|-------------------|
| PFRS 5 | Non-current Assets Held for Sale and Discontinued Operations | | | 1 |
| | Amendments to PFRS 5: Changes in Methods of Disposals* | Nc | t Early Adop | ted |
| PFRS 6 | Exploration for and Evaluation of Mineral Resources | | | 1 |
| PFRS 7 | Financial Instruments: Disclosures | 1 | | <u> </u> |
| | Amendments to PAS 39 and PFRS 7: Reclassification of Financial Assets | 1 | | |
| | Amendments to PAS 39 and PFRS 7: Reclassification of Financial Assets - Effective Date and Transition | J | <u> </u> | |
| | Amendments to PFRS 7: Improving Disclosures about Financial Instruments | v | | |
| | Amendments to PFRS 7: Disclosures - Transfers of Financial Assets | J | | |
| | Amendments to PFRS 7: Disclosures - Offsetting Financial Assets and Financial Liabilities | 1 | | |
| | Amendments to PFRS 7: Mandatory Effective Date of PFRS 9 and Transition Disclosures | J | | |
| | Amendments to PFRS 7: Disclosures - Servicing Contracts* | Not Early Adopted | | |
| | Amendments to PFRS 7: Applicability of the Amendments to PFRS 7 to Condensed Interim Financial Statements* | Not Early Adopted | | |
| PFRS 8 | Operating Segments | J | | - |
| | Amendments to PFRS 8: Aggregation of Operating Segments and Reconciliation of the Total of the Reportable Segments' Assets to the Entity's Assets | <i>、</i> | | |
| PFRS 9 | Financial Instruments * | Not Early Adopted | | |
| PFK59 | Amendments to PFRS 9: Mandatory Effective Date of PFRS 9 and Transition Disclosures* | Not Early Adopted | | |
| | Amendments to PFRS 9: Hedge accounting and amendments to PFRS 9 and PAS 39 (2013 version)* | Not Early Adopted | | |
| | Amendments to PFRS 9 (2014 version)* | Not | Early Adop | oted |
| PFRS 10 | Consolidated Financial Statements | <i>、</i> | | |
| | Amendments to PFRS 10, PFRS 12 and PAS 27: Investment Entities | | | 7 |
| | Amendments to PFRS 10 and PAS 28: Sale or Contribution of Assets between an Investor and its Associate or Joint Venture* | Not Early Adopted | | |
| | Amendments to PFRS 10 and PAS 28: Applying the Consolidation Exception* | No | ot Early Adop | ted |

| | | | | A.S. Sectores |
|--|--|--------------|---------------|---------------------------------|
| la de la constanción de la constanción Constanción de la constanción de la cons | | | | ¹ 7yut Annalisadd |
| PFRS 11 | Joint Arrangements | | | |
| | Amendments to PFRS 11: Accounting for Acquisitions of Interests in Joint Operations* | N | ot Early Ado | |
| PFRS 12 | Disclosure of Interests in Other Entities | 1 | | - |
| | Amendments to PFRS 10, PFRS 12 and PAS 27: Investment Entities | | | |
| PFRS 13 | Fair Value Measurement | J | | 1 |
| | Amendment to PFRS 13: Short-term Receivables and Payables | J | | |
| | Amendment to PFRS 13: Portfolio Exception | J | | |
| PFRS 14 | Regulatory Deferral Accounts* | No | t Early Adop | ted |
| Philippine A | Accounting Standards | | | |
| PAS 1 | Presentation of Financial Statements | v | | |
| (Revised) | Amendment to PAS 1: Capital Disclosures | ✓ | | |
| | Amendments to PAS 32 and PAS 1: Puttable Financial Instruments and Obligations Arising on Liquidation | V | | |
| | Amendments to PAS 1: Presentation of Items of Other Comprehensive Income | 1 | | |
| | Amendments to PAS 1: Clarification of the Requirements for Comparative Information | V | | |
| | Amendments to PAS 1: Disclosure Initiative* | No | ot Early Adop | ted |
| PAS 2 | Inventories | v | | |
| PAS 7 | Statement of Cash Flows | \checkmark | | |
| PAS 8 | Accounting Policies, Changes in Accounting Estimates and Errors | V | | |
| PAS 10 | Events after the Reporting Period | J | | |
| PAS 11 | Construction Contracts | <i>✓</i> | | |
| PAS 12 | Income Taxes | √ | | |
| | Amendment to PAS 12 - Deferred Tax: Recovery of Underlying Assets | | | <i>J</i> |

| adamaran kanar Adamaran Japan Adamaran dari kanar | | | | Net. |
|---|---|-------------------|----------------|----------|
| PAS 16 | Property, Plant and Equipment | J | | |
| | Amendments to PAS 16: Classification of servicing equipment | 1 | | |
| | Amendment to PAS 16 and PAS 38: Revaluation Method - Proportionate Restatement of Accumulated Depreciation/Amortization | | | J |
| | Amendments to PAS 16 and PAS 38: Clarification of Acceptable Methods of Depreciation and Amortization* | N | ot Early Adop | ted |
| | Amendments to PAS 16 and PAS 41: Bearer Plants* | N | lot Early Adop | oted |
| PAS 17 | Leases | \checkmark | | |
| PAS 18 | Revenue | v | | |
| PAS 19 | Employee Benefits | \checkmark | | |
| | Amendments to PAS 19: Actuarial Gains and Losses, Group Plans and Disclosures | | | v |
| PAS 19 | Employee Benefits | v | | |
| (Amended) | Amendments to PAS 19: Defined Benefit Plans: Employee Contribution | | | 7 |
| | Amendments to PAS 19: Regional Market Issue Regarding Discount Rate* | N | ot Early Adop | ted |
| PAS 20 | Accounting for Government Grants and Disclosure of Government Assistance | | | J |
| PAS 21 | The Effects of Changes in Foreign Exchange Rates | ✓ | | |
| | Amendment: Net Investment in a Foreign Operation | <u>√</u> | | |
| PAS 23 (Revised) | Borrowing Costs | ✓ | | |
| PAS 24 | Related Party Disclosures | <i>√</i> | | |
| (Revised) | Amendments to PAS 24: Key Management Personnel | J | | |
| PAS 26 | Accounting and Reporting by Retirement Benefit Plans | | | <i>✓</i> |
| PAS 27 | Consolidated and Separate Financial Statements | v | | |
| PAS 27 (Amended) | Separate Financial Statements | J | | |
| | Amendments to PFRS 10, PFRS 12 and PAS 27: Investment Entities | | | 1 |
| | Amendments to PAS 27: Equity Method in Separate Financial Statements* | Not Early Adopted | | |
| PAS 28 | Investments in Associates | <i>J</i> | | |
| | Investments in Associates and Joint Ventures | <u>ا</u> | | |

| | CONTRACTOR CONTRACTOR CONTRACTOR AND | | Not Nut | | |
|---------------------|--|-------------------|-------------------|--|--|
| PAS 28 (Amended) | Amendments to PFRS 10 and PAS 28: Sale or Contribution of Assets between an Investor and its Associate or Joint Venture* | Not | Not Early Adopted | | |
| | Amendments to PFRS 10 and PAS 28: Applying the Consolidation Exception* | Not | Early Adopted | | |
| PAS 29 | Financial Reporting in Hyperinflationary Economies | | J | | |
| PAS 31 | Interests in Joint Ventures | J | | | |
| PAS 32 | Financial Instruments: Presentation | <i>s</i> | | | |
| | Amendments to PAS 32 and PAS 1: Puttable Financial Instruments and Obligations Arising on Liquidation | J | | | |
| | Amendment to PAS 32: Classification of Rights Issues | <i>√</i> | | | |
| | Amendments to PAS 32: Offsetting Financial Assets and Financial Liabilities | J | | | |
| | Amendments to PAS 32: Tax effect of distribution to holders of equity instruments | <i>J</i> | | | |
| PAS 33 | Earnings per Share | J | | | |
| PAS 34 | Interim Financial Reporting | <i>J</i> | | | |
| | Amendments to PAS 34: Interim financial reporting and segment information for total assets and liabilities | <i>J</i> | | | |
| | Amendments to PAS 34: Disclosure of Information 'Elsewhere in the Interim Financial Report'* | Not Early Adopted | | | |
| PAS 36 | Impairment of Assets | ✓ | | | |
| | Amendments to PAS 36: Recoverable Amount Disclosures for Non-Financial Assets | J | | | |
| PAS 37 | Provisions, Contingent Liabilities and Contingent Assets | J | | | |
| PAS 38 | Intangible Assets | <i>\</i> | | | |
| | Amendments to PAS 16 and PAS 38: Revaluation Method - Proportionate Restatement of Accumulated Amortization | | J | | |
| | Amendments to PAS 16 and PAS 38: Clarification of Acceptable Methods of Depreciation and Amortization* | Not | t Early Adopted | | |
| PAS 39 | Financial Instruments: Recognition and Measurement | ✓ ✓ | | | |
| | Amendments to PAS 39: Transition and Initial Recognition of Financial Assets and Financial Liabilities | J | | | |
| | Amendments to PAS 39: Cash Flow Hedge Accounting of Forecast Intragroup Transactions | <i>J</i> | | | |
| | Amendments to PAS 39: The Fair Value Option | <i>s</i> | | | |

| | Amendments to PAS 39 and PFRS 4: Financial Guarantee Contracts | J | | |
|---------------|--|----------|---------------|----------|
| | Amendments to PAS 39 and PFRS 7: Reclassification of Financial Assets | J | | |
| | Amendments to PAS 39 and PFRS 7: Reclassification of Financial Assets - Effective Date and Transition | V | | |
| | Amendments to Philippine Interpretation IFRIC-9 and PAS 39: Embedded Derivatives | J | | |
| | Amendment to PAS 39: Eligible Hedged Items | J | | |
| | Amendments to PAS 39: Novation of Derivatives and Continuation of Hedge Accounting | J | | |
| PAS 40 | Investment Property | v | | |
| | Amendments to PAS 40: Clarifying the Interrelationship between PFRS 3 and PAS 40 when Classifying Property as Investment Property or Owner- Occupied Property | J | | |
| PAS 41 | Agriculture | | | J |
| | Amendments to PAS 16 and PAS 41: Bearer Plants* | No | t Early Adopt | ted |
| Philippine In | terpretations | | | |
| IFRIC 1 | Changes in Existing Decommissioning, Restoration and Similar Liabilities | | | J |
| IFRIC 2 | Members' Share in Co-operative Entities and Similar Instruments | | | J |
| IFRIC 4 | Determining Whether an Arrangement Contains a Lease | <i>√</i> | | |
| IFRIC 5 | Rights to Interests arising from Decommissioning, Restoration and Environmental Rehabilitation Funds | | | J |
| IFRIC 6 | Liabilities arising from Participating in a Specific Market - Waste Electrical and Electronic Equipment | | | 1 |
| IFRIC 7 | Applying the Restatement Approach under PAS 29 Financial Reporting in Hyperinflationary Economies | | | 1 |
| IFRIC 8 | Scope of PFRS 2 | | | ✓ |
| IFRIC 9 | Reassessment of Embedded Derivatives | J | | |
| | Amendments to Philippine Interpretation IFRIC - 9 and PAS 39: Embedded Derivatives | J | | |
| IFRIC 10 | Interim Financial Reporting and Impairment | √ | | |
| IFRIC 11 | PFRS 2- Group and Treasury Share Transactions | | ļ | |
| IFRIC 12 | Service Concession Arrangements | | ļ | <i>J</i> |
| IFRIC 13 | Customer Loyalty Programmes | <u>ا</u> | ļ | <u> </u> |
| IFRIC 14 | The Limit on a Defined Benefit Asset, Minimum Funding Requirements and their Interaction | J | | |

| | | | | Mol |
|----------|--|----------|---------------|---|
| | Amendments to Philippine Interpretations IFRIC - 14, Prepayments of a Minimum Funding Requirement | 1 | | n an search |
| IFRIC 15 | Agreements for the Construction of Real Estate* | + | ot Early Adop | tad |
| IFRIC 16 | Hedges of a Net Investment in a Foreign Operation | | | |
| IFRIC 17 | Distributions of Non-cash Assets to Owners | | | |
| IFRIC 18 | Transfers of Assets from Customers | | | |
| IFRIC 19 | Extinguishing Financial Liabilities with Equity Instruments | | | <i>✓</i> |
| IFRIC 20 | Stripping Costs in the Production Phase of a Surface Mine | | | 1 |
| IFRIC 21 | Levies | 1 | | <u> </u> |
| SIC-7 | Introduction of the Euro | | | |
| SIC-10 | Government Assistance - No Specific Relation to Operating Activities | | | <i>J</i> |
| SIC-12 | Consolidation - Special Purpose Entities | | ···· | |
| | Amendment to SIC - 12: Scope of SIC 12 | | | |
| SIC-13 | Jointly Controlled Entities - Non-Monetary Contributions by Venturers | | | 1 |
| SIC-15 | Operating Leases – Incentives | | · | |
| SIC-25 | Income Taxes - Changes in the Tax Status of an Entity or its Shareholders | - | | |
| SIC-27 | Evaluating the Substance of Transactions Involving the Legal Form of a Lease | <i>J</i> | | |
| SIC-29 | Service Concession Arrangements: Disclosures | | | ~ |
| SIC-31 | Revenue - Barter Transactions Involving Advertising Services | | | J |
| SIC-32 | Intangible Assets - Web Site Costs | | | _ |

* Standards and interpretations which will become effective subsequent to December 31, 2015

Note: Standards and interpretations tagged as "Not Applicable" are those standards and interpretations which were adopted but the entity has no significant covered transaction as at and for the year ended December 31, 2015.